

#### **Kane County**

# Forest Preserve District Executive Committee

#### **Agenda**

President, Christopher Kious President Pro Tem, Mavis Bates, Secretary, Myrna Molina Dale Berman, Michael Kenyon, Anita Lewis, Jarett Sanchez, Cherryl Strathmann, Vern Tepe

Thursday, June 6, 2024

8:30 AM 1996 S. Kirk Rd. Suite 320 Geneva, IL 60134

- I. Call To Order
- II. Approval of Minutes from May 9, 2024
- III. Public Comment (Each Speaker is limited to three minutes)
- IV. Presentation and Approval of Bills and Commissioners' Per Diem from May 2024

TMP-24-2420 Commissioner's Per Diem and Bills May 2024

V. Finance and Administration

TMP-24-2395 Resolution Approving a Responsible Outdoor Lighting Policy

TMP-24-2399 Resolution Approving the Surplus Vehicle and Equipment Disposal

VI. Planning & Utilization

TMP-24-2246 Resolution Approving a Contract With V3 Companies, Ltd. For Professional Resident Engineering Services For The Removal of Carpentersville Dam

TMP-24-2397 Resolution Approving a Bid for the Buffalo/Brunner Family Forest Preserve Site Improvements

TMP-24-2393 Resolution Approving a Bid for the Installation of Two (2) Water Control Structures

TMP-24-2394 Resolution Approving a Bid for the Construction of an Electric Fence

- VII. New or Unfinished Business
- VIII. Closed Session to Discuss Land Acquisition, License Agreements, Potential Litigation and Personnel
- IX. Communications

#### X. President's Comments

#### XI. Financial Reports

#### TMP-24-2419 Reports

- A. Bond Investment Analysis Report through April 2024
- B. Cash & Investment Report through April 2024
- C. Income Statement through April 2024

#### XII. Adjournment

Adjournment Until: Wednesday, July 3, 2024 at 11AM in person at the Forest Preserve District Administration Offices 1996 S. Kirk Road, Suite 320 Geneva, Illinois and via zoom

https://zoom.us/j/6302325980? pwd=aURTSGJoRIVJNDRCcHJXd3dvaVVrUT09 Meeting ID: 630 232 5980 Password: 24680 The Request to Speak Form on the Districts' website must still be completed for guests to speak at the meeting.

STATE OF ILLINOIS )
SS.
COUNTY OF KANE )

#### **REPORT NO. TMP-24-2420**

#### **COMMISSIONER'S PER DIEM AND BILLS MAY 2024**



G/L Date Range 05/01/24 - 05/31/24 Report By Department - Vendor - Invoice Summary Listing

Invoice Number	Invoice Description	Status	Held Reason	Invoice Date	Due Date	G/L Date	Received Date Payment Date	Invoice Net Amount
Department 11 - Ad								
	1-11 Administrative, Administrati	ve						
	Alarm Detection Systems Inc							
1463071061	Admin-Quarterly Alarm Charges @ HQ Svc 06/24-08/24	Paid by EFT #180		05/05/2024	05/20/2024	05/20/2024	05/23/2024	1,286.04
Vendor <b>3210 -</b>	Best Quality Facility Services, LLO	Vendor <b>1029 - Ala</b>	rm Detection Sys	tems Inc Totals	S	Invoices	1	\$1,286.04
49600	Admin/Police-Cleaning Svcs Suite #320 & #100 Svc April 2024			04/20/2024	05/15/2024	05/15/2024	06/11/2024	563.33
		Vendor 3210 - Best Qu	ality Facility Serv	rices, LLC Totals	S	Invoices	1	\$563.33
Vendor <b>1376</b> -	Kinnally Flaherty Krentz Loran Ho		, , , , , , , , , , , , , , , , , , , ,	,				,
268A	Admin-Retainer Fee June 2024	Paid by Check #125302		05/07/2024	05/07/2024	05/07/2024	06/11/2024	9,283.00
		Cinnally Flaherty Krentz		,-,-		Invoices	· · · · · · · · · · · · · · · · · · ·	\$9,283.00
Vendor <b>3180</b> -	Konica Minolta Business Solution						<del>-</del>	4-7
5029557787	Admin-Coverage Period 5/9/24-6/8/24	Paid by Check #125304		04/24/2024	05/01/2024	05/01/2024	06/11/2024	290.70
9009900466	Admin-Usage 3/25/24-4/24/24	Paid by Check #125305		04/24/2024	05/15/2024	05/15/2024	06/11/2024	223.57
	- · · · · · · · · · · · · · · · · · · ·	180 - Konica Minolta Bı			s ,	Invoices	2	\$514.27
Vendor <b>1390</b> -	Laner Muchin Ltd							·
665354	Admin-Prof Svcs Rendered Through 4/20/24	Paid by Check #125307		05/01/2024	05/15/2024	05/15/2024	06/11/2024	28.50
	<b>5</b> , ,	Vendor	1390 - Laner M	uchin Ltd Totals	S	Invoices	1	\$28.50
Vendor <b>3569</b> -	Tyler Technologies, Inc.							
045463900	Admin-License Fee	Paid by Check #125347		04/16/2024	05/23/2024	05/23/2024	06/11/2024	5,830.00
045463901	Admin-Annual Maintenance Fee 5/1/24-4/30/25	Paid by Check #125347		04/16/2024	05/23/2024	05/23/2024	06/11/2024	1,050.00
045464202	Admin-Project Management	Paid by Check #125347		04/23/2024	05/24/2024	05/24/2024	06/11/2024	780.00
		Vendor <b>3569</b>	- Tyler Technolo	gies, Inc. Totals	S	Invoices	3	\$7,660.00
	Sub-	Department 11-11 Adm	ninistrative,Admir	nistrative Totals	S	Invoices	9	\$19,335.14
		Depart	tment 11 - Admii	nistrative Total	S	Invoices	9	\$19,335.14
11 Administrative _								
Department 12 - Fi	nance & Business							
Sub-Department 1 Vendor 1919 -	2-12 Finance & Business, Finance AT & T							
6308450676050524	Fin-Office Alarm Fax Machine Svc 5/4/24-6/3/24	Paid by Check #125257		05/04/2024	05/20/2024	05/20/2024	05/23/2024	47.30
			Vendor <b>1919</b>	- AT & T Totals	S	Invoices	1	\$47.30
Vendor <b>3450</b> -	ODP Business Solutions, LLC							
364110512001	Fin-(7)PostItNotes,GelPen, (2)LegalPad, (2)Folder,Sharpie,PO#17395	Paid by Check #125323		04/18/2024	05/01/2024	05/01/2024	06/11/2024	149.61



G/L Date Range 05/01/24 - 05/31/24 Report By Department - Vendor - Invoice Summary Listing

Invoice Number	Invoice Description	Status	Held Reason	Invoice Date	Due Date	G/L Date	Received Date	Payment Date	Invoice Net Amount
364119888001	Fin-(2)Legal Pad, PO#17395	Paid by Check #125323		04/18/2024	05/07/2024	05/07/2024		06/11/2024	23.78
		Vendor <b>3450 - O</b> l	DP Business Solut	ions, LLC Total	S	Invoices	2		\$173.39
	· Paddock Publications								
287306	Fin-	Paid by Check #125324		04/29/2024	05/01/2024	05/01/2024		06/11/2024	162.15
	LegalNoticeForCarpDam,WaterCo								
	ntrol@Burlington,BuffaloPkProj	Vendor 15	353 - Paddock Pub	<b>lications</b> Total	c	Invoices	. 1		\$162.15
Vendor <b>2597 -</b>	David Petschke	vendor 1	755 Taddock Fab	nicacions rotar	3	11100000			Ψ102.13
011924	Fin-	Paid by Check #125325		01/19/2024	05/16/2024	05/16/2024		06/11/2024	321.19
	MileageRemimbursement1/19/24-			02/20/202	00, 10, 101 .	33, 13, 232 .		33, 11, 101 .	321.13
	4/27/24,GFOAConference1/27/24								
		Vend	lor <b>2597 - David</b> l	Petschke Total	S	Invoices	1		\$321.19
	· The Bank of New York Mellon								
2522627168	Fin-	Paid by Check #125226		04/19/2024	05/01/2024	05/01/2024		05/02/2024	750.00
	TaxRefundingBondsSeries2020Pay	1							
2522627173	ingAgentFee6/15/24-6/14/25 Fin-	Paid by Check #125226		04/19/2024	05/01/2024	05/01/2024		05/02/2024	825.00
2522027175	TaxRefundingBondsSeries2017AP	raid by check # 123220		0 1/15/2021	03/01/2021	03/01/2021		03/02/2021	023.00
	ayingAgentFee6/15/24-6/14/25								
		Vendor 1937 - The	Bank of New You	rk Mellon Total	S	Invoices	2		\$1,575.00
			c bank of item for						
	Su	b-Department 12-12 F	inance & Business	•		Invoices			\$2,279.03
40.5		b-Department <b>12-12 F</b> Departmen		•		Invoices Invoices			\$2,279.03 \$2,279.03
12 Finance & Busin  Department 14 - Ho	nessuman Resources	b-Department 12-12 F Departmen	inance & Business	•					
Department 14 - Ho Sub-Department 1	ness uman Resources 14-18 Human Resources,Human R	b-Department 12-12 F Departmen	inance & Business	•					
Department <b>14 - H</b> o Sub-Department <b>1</b> Vendor <b>1029 -</b>	ness uman Resources 14-18 Human Resources,Human R · Alarm Detection Systems Inc	b-Department 12-12 F Departmen  esources	inance & Business	Business Total	S	Invoices			\$2,279.03
Department 14 - Ho Sub-Department 1	ness uman Resources 14-18 Human Resources,Human R	esources Paid by EFT #184	inance & Business t 12 - Finance &	<b>Business</b> Total 04/22/2024	o5/15/2024	Invoices 05/15/2024	7	06/11/2024	\$2,279.03 15.00
Department <b>14 - H</b> o Sub-Department <b>1</b> Vendor <b>1029 -</b>	uman Resources 14-18 Human Resources, Human R · Alarm Detection Systems Inc HR-Badge For Kyle Sparks	b-Department 12-12 F Departmen  esources	inance & Business t 12 - Finance &	<b>Business</b> Total 04/22/2024	o5/15/2024	Invoices	7	06/11/2024	
Department 14 - Hi Sub-Department 1 Vendor 1029 - SI612039	uman Resources 14-18 Human Resources, Human R Alarm Detection Systems Inc HR-Badge For Kyle Sparks • Tessa Brown	esources Paid by EFT #184 Vendor 1029 - Ala	inance & Business t 12 - Finance &	<b>Business</b> Total 04/22/2024	o5/15/2024	Invoices 05/15/2024	7	06/11/2024	\$2,279.03 15.00
Department 14 - Hi Sub-Department 1 Vendor 1029 - SI612039	uman Resources 14-18 Human Resources, Human R - Alarm Detection Systems Inc HR-Badge For Kyle Sparks	esources Paid by EFT #184 Vendor 1029 - Ala Paid by Check #125279	inance & Business t 12 - Finance &	04/22/2024 tems Inc Total	05/15/2024 s 05/03/2024	Invoices  05/15/2024  Invoices	. 7	06/11/2024 06/11/2024	\$2,279.03 \$15.00 \$15.00
Department 14 - Hi Sub-Department 1 Vendor 1029 - SI612039 Vendor 3566 - 042124	uman Resources 14-18 Human Resources, Human R Alarm Detection Systems Inc HR-Badge For Kyle Sparks • Tessa Brown	esources Paid by EFT #184 Vendor 1029 - Ala Paid by Check #125279	inance & Business t 12 - Finance &	04/22/2024 tems Inc Total	05/15/2024 s 05/03/2024	05/15/2024 Invoices 05/03/2024	. 7	06/11/2024 06/11/2024	\$2,279.03 \$15.00 \$15.00 150.00
Department 14 - Hi Sub-Department 1 Vendor 1029 - SI612039 Vendor 3566 - 042124	uman Resources 14-18 Human Resources, Human R Alarm Detection Systems Inc HR-Badge For Kyle Sparks Tessa Brown HR-Safety Shoe Reimbursement	esources Paid by EFT #184 Vendor 1029 - Ala Paid by Check #125279	inance & Business t 12 - Finance &  arm Detection Sys endor 3566 - Tess	04/22/2024 tems Inc Total	05/15/2024 s 05/03/2024	05/15/2024 Invoices 05/03/2024	. 7	06/11/2024 06/11/2024	\$2,279.03 \$15.00 \$15.00 150.00
Department 14 - His Sub-Department 1	uman Resources 14-18 Human Resources,Human R Alarm Detection Systems Inc HR-Badge For Kyle Sparks Tessa Brown HR-Safety Shoe Reimbursement Cougars Baseball Partnership HR- RemainingBalanceFor2024StaffBa	esources Paid by EFT #184 Vendor 1029 - Ala Paid by Check #125279	inance & Business t 12 - Finance &  arm Detection Sys endor 3566 - Tess	04/22/2024 tems Inc Total 04/21/2024 sa Brown Total	05/15/2024 S 05/03/2024	05/15/2024 Invoices 05/03/2024 Invoices	. 7	06/11/2024 06/11/2024	\$2,279.03 15.00 \$15.00 150.00 \$150.00
Department 14 - Hi Sub-Department 1 Vendor 1029 - SI612039 Vendor 3566 - 042124 Vendor 1357 -	uman Resources 14-18 Human Resources, Human R Alarm Detection Systems Inc HR-Badge For Kyle Sparks Tessa Brown HR-Safety Shoe Reimbursement Cougars Baseball Partnership HR-	esources  Paid by EFT #184  Vendor 1029 - Ala  Paid by Check #125279  Vendor Paid by Check #125228	inance & Business t 12 - Finance &  arm Detection Sys endor 3566 - Tess	04/22/2024 tems Inc Total 04/21/2024 sa Brown Total 06/12/2024	05/15/2024 S 05/03/2024 S	05/15/2024 Invoices 05/03/2024 Invoices 05/07/2024	1	06/11/2024 06/11/2024 05/07/2024	\$2,279.03 15.00 \$15.00 150.00 \$150.00 1,960.00
Department 14 - Hi Sub-Department 1 Vendor 1029 - SI612039 Vendor 3566 - 042124 Vendor 1357 - INV7620	uman Resources 14-18 Human Resources, Human R Alarm Detection Systems Inc HR-Badge For Kyle Sparks Tessa Brown HR-Safety Shoe Reimbursement Cougars Baseball Partnership HR- RemainingBalanceFor2024StaffBa seballOuting6/12/24	esources Paid by EFT #184 Vendor 1029 - Ala Paid by Check #125279	inance & Business t 12 - Finance &  arm Detection Sys endor 3566 - Tess	04/22/2024 tems Inc Total 04/21/2024 sa Brown Total 06/12/2024	05/15/2024 S 05/03/2024 S	05/15/2024 Invoices 05/03/2024 Invoices	1	06/11/2024 06/11/2024 05/07/2024	\$2,279.03 15.00 \$15.00 150.00 \$150.00 1,960.00
Department 14 - His Sub-Department 1 Vendor 1029 - SI612039  Vendor 3566 - 042124  Vendor 1357 - INV7620  Vendor 3473 -	uman Resources 14-18 Human Resources, Human R Alarm Detection Systems Inc HR-Badge For Kyle Sparks Tessa Brown HR-Safety Shoe Reimbursement Cougars Baseball Partnership HR- RemainingBalanceFor2024StaffBa seballOuting6/12/24 GovTempsUSA, LLC	esources  Paid by EFT #184 Vendor 1029 - Ala  Paid by Check #125279 Vendor 1357 - Con	inance & Business t 12 - Finance &  arm Detection Sys  endor 3566 - Tess  ugars Baseball Pai	04/22/2024 tems Inc Total 04/21/2024 sa Brown Total 06/12/2024 rtnership Total	05/15/2024 s 05/03/2024 s 05/07/2024	05/15/2024 Invoices 05/03/2024 Invoices 05/07/2024	1	06/11/2024 06/11/2024 05/07/2024	\$2,279.03 15.00 \$15.00 150.00 \$150.00 1,960.00 \$1,960.00
Department 14 - Hi Sub-Department 1 Vendor 1029 - SI612039 Vendor 3566 - 042124 Vendor 1357 - INV7620	uman Resources 14-18 Human Resources, Human R Alarm Detection Systems Inc HR-Badge For Kyle Sparks  Tessa Brown HR-Safety Shoe Reimbursement  Cougars Baseball Partnership HR- RemainingBalanceFor2024StaffBa seballOuting6/12/24  GovTempsUSA, LLC HR-(25)Clerical Hours For Betsy	esources  Paid by EFT #184  Vendor 1029 - Ala  Paid by Check #125279  Vendor Paid by Check #125228	inance & Business t 12 - Finance &  arm Detection Sys  endor 3566 - Tess  ugars Baseball Pai	04/22/2024 tems Inc Total 04/21/2024 sa Brown Total 06/12/2024	05/15/2024 S 05/03/2024 S	05/15/2024 Invoices 05/03/2024 Invoices 05/07/2024	1	06/11/2024 06/11/2024 05/07/2024	\$2,279.03 15.00 \$15.00 150.00 \$150.00 1,960.00
Department 14 - Hi Sub-Department 1 Vendor 1029 - SI612039 Vendor 3566 - 042124 Vendor 1357 - INV7620	uman Resources 14-18 Human Resources, Human R Alarm Detection Systems Inc HR-Badge For Kyle Sparks Tessa Brown HR-Safety Shoe Reimbursement Cougars Baseball Partnership HR- RemainingBalanceFor2024StaffBa seballOuting6/12/24 GovTempsUSA, LLC	esources  Paid by EFT #184 Vendor 1029 - Ala  Paid by Check #125279 Vendor 1357 - Con	inance & Business t 12 - Finance &  arm Detection Sys  endor 3566 - Tess  ugars Baseball Pai	04/22/2024 tems Inc Total 04/21/2024 sa Brown Total 06/12/2024 rtnership Total	05/15/2024 s 05/03/2024 s 05/07/2024	05/15/2024 Invoices 05/03/2024 Invoices 05/07/2024	1	06/11/2024 06/11/2024 05/07/2024	\$2,279.03 15.00 \$15.00 150.00 \$150.00 1,960.00 \$1,960.00

Page 2 of 28
Page 2 of 28



G/L Date Range 05/01/24 - 05/31/24 Report By Department - Vendor - Invoice Summary Listing

Invoice Num		Status	Held Reason	Invoice Date	Due Date	G/L Date	Received Date	Payment Date	Invoice Net Amount
4302341	HR-(42.75)Clerical Hours For Betsy Scaletta	Paid by Check #12524	5	12/07/2023	05/10/2024	05/10/2024	(	05/13/2024	1,915.20
	,	Vendor	3473 - GovTem	psUSA, LLC Totals	S	Invoices	3		\$3,796.80
	1390 - Laner Muchin Ltd								
665355	HR-Svcs Rendered Through 4/20/24	Paid by Check #12530	7	05/01/2024	05/07/2024	05/07/2024	(	06/11/2024	370.50
		Vendo	or <b>1390 - Laner</b>	Muchin Ltd Totals	S	Invoices	1		\$370.50
	3571 - John Miller		_						
042724	HR-Safety Shoe Reimbursement	Paid by Check #12531		04/27/2024 John Miller Totals	05/15/2024	05/15/2024 Invoices		06/11/2024	75.00 \$75.00
Vendor	2934 - Charles Misner								·
041424	HR-Mileage 4/14/24-4/21/24	Paid by Check #12531	9	04/14/2024	05/07/2024	05/07/2024	(	06/11/2024	47.57
		Ver	ndor <b>2934 - Cha</b>	rles Misner Totals	S	Invoices	1		\$47.57
Vendor	3570 - David Stoecklein								
050124	HR-Safety Shoe Reimbursement	Paid by Check #12534		05/01/2024	05/15/2024	05/15/2024		06/11/2024	75.00
		Vend	or <b>3570 - David</b>	Stoecklein Totals	S	Invoices	1		\$75.00
	3568 - Colin Tirakian	D : 11	•	05/06/2024	05/00/0004	05/00/0004	,	06/44/2024	450.00
050624	HR-Safety Shoe Reimbursement	,		05/06/2024 lin Tirakian Totals	05/09/2024	05/09/2024 Invoices		06/11/2024	150.00 \$150.00
Vendor	2370 - Town & Country Gardens								
3461082961	HR-Flower Arrangement Delivered To Palmisano	d Paid by Check #12534	3	04/28/2024	05/01/2024	05/01/2024	(	06/11/2024	87.99
		Vendor <b>2370</b>	- Town & Count	ry Gardens Totals	S	Invoices	1		\$87.99
Vendor	1618 - Tyler Medical Services								
452893	HR-Hepatitis B Immunization	Paid by Check #12534	6	04/15/2024	05/01/2024	05/01/2024	(	06/11/2024	145.00
452966	HR-(4)PhysicalExamPrePlacement (4)10PanelRapidDS,Audiogram	, Paid by Check #12534	6	04/18/2024	05/07/2024	05/07/2024	(	06/11/2024	580.00
453001	HR-(2)Physical Exam Pre	Paid by Check #12534	6	04/19/2024	05/07/2024	05/07/2024	(	06/11/2024	270.00
	Placement, (2)10 Panel Rapid DS		_						
453048	HR-(2)Physical Exam Pre	Paid by Check #12534	6	04/23/2024	05/01/2024	05/01/2024	(	06/11/2024	270.00
453166	Placement, (2)10 Panel Rapid DS HR-(2)Physical Exam Pre	Paid by Check #12534	6	04/29/2024	05/07/2024	05/07/2024	(	06/11/2024	270.00
133100	Placement, (2)10 Panel Rapid DS	raid by check # 1255 i		0 1, 23, 202 1	05/07/2021	03/07/2021	·	00,11,2021	270100
453222	HR-Random Program Monthly Billing	Paid by Check #12534	6	04/30/2024	05/07/2024	05/07/2024	(	06/11/2024	60.00
453353	HR-Physical Exam Pre Placement,	Paid by Check #12534	6	05/07/2024	05/21/2024	05/21/2024	(	06/11/2024	135.00
	10 Panel Rapid DS								
453386	HR-Physical Exam Pre Placement, 10 Panel Rapid DS	Paid by Check #12534	6	05/08/2024	05/21/2024	05/21/2024	(	06/11/2024	135.00
453411	HR-(2)Physical Exam Pre Placement, (2)10 Panel Rapid DS	Paid by Check #12534	6	05/09/2024	05/21/2024	05/21/2024	(	06/11/2024	270.00
453440	HR-Physical Exam Pre Placement, 10 Panel Rapid DS	Paid by Check #12534	6	05/10/2024	05/21/2024	05/21/2024	(	06/11/2024	135.00

Page 3 of 28

Page 3 of 28



G/L Date Range 05/01/24 - 05/31/24 Report By Department - Vendor - Invoice Summary Listing

Invoice Number	Invoice Description	Status	Held Reason	Invoice Date	Due Date	G/L Date	Received Date	Payment Date	Invoice Net Amount
453466	HR-	Paid by Check #12534	6	05/13/2024	05/21/2024	05/21/2024		06/11/2024	280.00
	PhysicalExamPrePlacement,10Pan elRapidDS,HepatitisBImzn	1							
453494	HR-(5)Physical Exam Pre	Paid by Check #12534	6	05/14/2024	05/21/2024	05/21/2024		06/11/2024	675.00
	Placement, (5)10 Panel Rapid DS	,		, ,		, ,		, ,	
453542	HR-Physical Exam Pre Placement, 10 Panel Rapid DS	Paid by Check #12534	6	05/16/2024	05/21/2024	05/21/2024		06/11/2024	135.00
453583	HR-(3)Physical Exam Pre Placement, (3) 10 Panel Rapid DS	Paid by Check #12534	6	05/17/2024	05/21/2024	05/21/2024		06/11/2024	405.00
			518 - Tyler Medica	I Services Total	S	Invoices	14	ļ	\$3,765.00
Vendor 35	75 - Oscar Villa								
051324	HR-Safety Shoe Reimbursement	Paid by Check #12534		05/13/2024	05/23/2024	05/23/2024		06/11/2024	75.00
			Vendor <b>3575 - C</b>	<b>Oscar Villa</b> Total	S	Invoices	. 1	-	\$75.00
	rissa Vignocchi								
041324	HR-Safety Shoe Reimbursement	Paid by Check #12535		04/13/2024	05/03/2024	05/03/2024		06/11/2024	75.00
	Cub Damanto	nont 14 10 Human D	Vendor Carissa	_		Invoices			\$75.00
Cub Donartmor	Sub-Departr nt 14-20 Human Resources,Voluntee	ment 14-18 Human R	esources, numan i	Resources Total	S	Invoices	20	3	\$10,642.86
	08 - Robb A Cleave	:1							
042524	HR Vol-Mileage Reimbursement	Paid by Check #12528	4	04/25/2024	05/15/2024	05/15/2024		06/11/2024	74.88
0 1232 1	4/25/24	raid by check # 12526		0 1, 23, 202 1	03/13/2021	03/13/2021		00/11/2021	7 1100
		Ve	ndor 2308 - Robb	A Cleave Total	S	Invoices	. 1	-	\$74.88
	80 - Menards Batavia								
27120	HR Vol-Snacks, Cups, & Trash Bags For Earth Day	Paid by Check #12531		04/18/2024	05/07/2024	05/07/2024		06/11/2024	155.08
27121A	HR Vol-(10)Bow Saw Blade	Paid by Check #12531		04/18/2024	05/07/2024	05/07/2024		06/11/2024	9.90
28208	HR Vol-(4)Broom Dustpan, (3)6Pk Paper Towel, (7)Whisk Brush	Paid by Check #12531	2	05/07/2024	05/09/2024	05/09/2024		06/11/2024	69.68
	DiuSii	Vend	or <b>1680 - Menar</b> o	<b>Is Batavia</b> Total	S	Invoices	; 3	3	\$234.66
Vendor 16	78 - Menards Elgin					211101000	_		<del></del>
79422	HR Vol-Snacks For Volunteer Event	Paid by Check #12531	4	04/29/2024	05/07/2024	05/07/2024		06/11/2024	97.88
	Lvene	Ve	endor 1678 - Men	ards Elgin Total	S	Invoices	. 1		\$97.88
Vendor 12	67 - W. W. Grainger, Inc. DBA Grainge								·
9092193391	HR Vol-	Paid by Check #12535	0	04/19/2024	05/15/2024	05/15/2024		06/11/2024	197.69
	(8)FirstAidCabinet,ColdPack,100Pl	k							
9092193409	GauzePad,PoisonOakClnr HR Vol-Fingertip Band-Aids	Paid by Check #12535	0	04/19/2024	05/09/2024	05/09/2024		06/11/2024	9.28
9092193409	3 1	/endor <b>1267 - W. W.</b>				U5/U9/2U24 Invoices	; 2		\$206.97
		b-Department <b>14-20 F</b>		_		Invoices			\$206.97
	Sui		ent <b>14 - Human I</b>			Invoices	-		\$11,257.25
		Depuren			_	111701000	. 33	•	Ψ11,237.23

Run by Sam Bosma on 05/28/2024 04:42:36 PM Page 4 of 28



G/L Date Range 05/01/24 - 05/31/24 Report By Department - Vendor - Invoice Summary Listing

Invoice Number	Invoice Description	Status	Held Reason	Invoice Date	Due Date	G/L Date	Received Date	Payment Date	Invoice Net Amount
14 Human Resou	rces								
Department 21 - 0	Operations & Maintenance								
Sub-Department	21-21 Operations & Maintenance,	Administrative							
Vendor <b>3530</b>	- APC Stores Inc DBA Autowares D	BA Bumper to Bump	er						
478593221	Ops Admin-Air Filter Panel For Vehicle #07	Paid by EFT #185		04/25/2024	05/03/2024	05/03/2024		06/11/2024	15.39
	Vendor 3530 - APC St	ores Inc DBA Autowa	ares DBA Bumper	to Bumper Totals	S	Invoices	5	1	\$15.39
Vendor 2328	- Bob Jass Chevrolet Inc								
88392	Ops Admin-Housing, Sensor For Vehicle #07	Paid by Check #12527		04/24/2024	05/01/2024	05/01/2024		06/11/2024	118.91
88556	Ops Admin-Hose For Vehicle #07	Paid by Check #12527	78	05/08/2024	05/16/2024	05/16/2024		06/11/2024	25.14
			328 - Bob Jass Che		-	Invoices	S	2	\$144.05
	Sub-Department	21-21 Operations &	Maintenance, Adm	inistrative Totals	S	Invoices	5	3	\$159.44
Sub-Department	21-22 Operations & Maintenance,	North							
Vendor <b>3466</b>	- Al Warren Oil Co. Inc.								
W1651535	N Ops-(1271.3)Gal Gas Delivered To Muirhead 5/7/24	Paid by EFT #176		05/09/2024	05/09/2024	05/09/2024		05/20/2024	4,081.50
		Vendor 3	3466 - Al Warren (	Dil Co. Inc. Total:	S	Invoices	5	1	\$4,081.50
Vendor <b>1029</b>	- Alarm Detection Systems Inc								
1450531034	N Ops-Quarterly Alarm Charges @ Jon Duerr Svc 06/24-08/24	,		05/05/2024	05/09/2024	05/09/2024		05/20/2024	182.07
1691911036	N Ops-Quarterly Alarm Charges @ Tomo Svc 06/24-08/24	Paid by EFT #177		05/05/2024	05/09/2024	05/09/2024		05/20/2024	726.75
		Vendor 1029 - A	larm Detection Sy	stems Inc Totals	S	Invoices	5	2	\$908.82
Vendor <b>3561</b>	- All American Roofing dba AllAme	ricanExteriorSol'ns							
67466	N Ops-John Duerr Workshop Roof Repairs	Paid by Check #12527	72	04/16/2024	05/15/2024	05/15/2024		06/11/2024	8,100.00
	Vendor <b>3561 - All</b>	American Roofing db	a AllAmericanExte	eriorSol'ns Total:	S	Invoices	5	1	\$8,100.00
Vendor 3355	- Alta Enterprise DBA Alta Constru	ction Equipment IL							
SP486955	N Ops-Deck Belt	Paid by Check #12527	73	04/26/2024	05/01/2024	05/01/2024		06/11/2024	355.88
SP488195	N Ops-(4)KeyholePlate, (4)BladePinLock,(4)Pin	Paid by Check #12527		05/16/2024	05/21/2024	05/21/2024		06/11/2024	96.07
	Vendor 3355 - Alt	a Enterprise DBA Alta	Construction Equ	ipment IL Totals	S	Invoices	5	2	\$451.95
Vendor <b>3530</b>	- APC Stores Inc DBA Autowares D	BA Bumper to Bumper	er						
478593087	N Ops/S Ops/NR/Police-(12) Air Filter	Paid by EFT #185		04/23/2024	05/15/2024	05/15/2024		06/11/2024	253.32
478593687	N Ops-(3)Gear Lube For M#306	Paid by EFT #185		05/06/2024	05/09/2024	05/09/2024		06/11/2024	23.97
478593751	N Ops-Steering Damper For Vehicle #329	Paid by EFT #185		05/07/2024	05/09/2024	05/09/2024		06/11/2024	45.89
478594099	N Ops/S Ops-(12)Bulk Oil Filter	Paid by EFT #185		05/14/2024	05/21/2024	05/21/2024		06/11/2024	80.28
	Vendor 3530 - APC St	ores Inc DBA Autowa	ares DBA Bumper	to Bumper Totals	S	Invoices	5	4	\$403.46
Vendor <b>1942</b>	- Arends Hogan Walker LLC DBA A	HW LLC							



G/L Date Range 05/01/24 - 05/31/24 Report By Department - Vendor - Invoice Summary Listing

Invoice Number	Invoice Description	Status	Held Reason	Invoice Date	Due Date	G/L Date	Received Date Payment Date	Invoice Net Amount
.1883864	N Ops-Labor For 4520Mini John Deere	Paid by Check #125275		05/08/2024	05/09/2024	05/09/2024	06/11/2024	90.09
V 1010		1942 - Arends Hogan	Walker LLC DBA	AHW LLC Total	S	Invoices	1	\$90.09
Vendor <b>1919 -</b> 3477420695120124		Doid by Charle #12F22C		12/22/2022	05/07/2024	05/07/2024	05/00/2024	CO 11
34//420095120124	N Ops-Jon Duerr Gas Modem Svc 12/22/23-1/21/24	Paid by Check #125236		12/22/2023	05/07/2024	05/07/2024	05/09/2024	69.12
477420695040524	N Ops-Jon Duerr Gas Modem Svc 4/22/24-5/21/24	,		04/22/2024	05/02/2024	05/02/2024	05/07/2024	68.80
474640549040524	N Ops-	Paid by Check #125236		04/25/2024	05/07/2024	05/07/2024	05/09/2024	212.25
	SupPhone,GenPhone,FaxLine,Gas PumpModem,Svc4/25/24-5/24/24							
	, , , , , , , , , , , , , , , , , , , ,		Vendor 191	9 - AT & T Total	S	Invoices	3	\$350.17
	Chad's Towing & Recovery Inc							
79757	N Ops-Tow Vehicle #330 From Campton To Hawk Ford	Paid by Check #125282		04/25/2024	05/15/2024	05/15/2024	06/11/2024	161.00
Vandau 4440	City of Elein	Vendor 1119 - Cha	d's Towing & Rec	overy Inc Total	S	Invoices	1	\$161.00
Vendor <b>1142 -</b> (51735312780424	N Ops-Tyler Creek Residence &	Paid by Check #125248		05/01/2024	05/09/2024	05/09/2024	05/20/2024	22.83
717 333127 00 12 1	Sirens Svc 3/18/24-4/17/24	,				03/03/2021	03/20/2021	
Vendor <b>2027 -</b>	CompEd	V	'endor <b>1142 - Ci</b> t	y of Elgin Total	S	Invoices	1	\$22.83
33160780000424	N Ops-Freeman South Svc	Paid by Check #125237		04/19/2024	05/07/2024	05/07/2024	05/09/2024	50.90
	3/21/24-4/19/24	,						
7486620000424	N Ops-Muirhead Restroom/Shelter Svc 3/22/24-4/22/24	Paid by Check #125232		04/24/2024	05/02/2024	05/02/2024	05/07/2024	28.29
9421280000424	N Ops-Neville Property Svc 3/28/24-4/26/24	Paid by Check #125237		04/26/2024	05/07/2024	05/07/2024	05/09/2024	83.46
37569750000324	N Ops-Hoscheit Woods Svc 3/5/24-4/2/24	Paid by Check #125237		04/30/2024	05/07/2024	05/07/2024	05/09/2024	25.92
78229950000424	N Ops-Bowes Creek Solar Panel Svc 3/28/24-4/26/24	Paid by Check #125237		04/30/2024	05/07/2024	05/07/2024	05/09/2024	25.02
57599670000424	N Ops-Tekakwitha Woods Residence Svc 4/2/24-5/1/24	Paid by Check #125237		05/01/2024	05/07/2024	05/07/2024	05/09/2024	36.91
37569750000424	N Ops-Hoscheit Woods Svc	Paid by Check #125249		05/03/2024	05/09/2024	05/09/2024	05/20/2024	30.41
33160780000524	4/2/24-5/1/24 N Ops-Freeman South Svc	Paid by Check #125269		05/20/2024	05/28/2024	05/28/2024	05/28/2024	45.84
33100760000324	4/19/24-5/20/24	Paid by Check #123209		03/20/2024	03/20/2024	03/20/2024	03/20/2024	
V   0000			Vendor 2027	7 - ComEd Total	S	Invoices	8	\$326.75
Vendor <b>2806 -</b> 9980005711	Commercial Tire Services, Inc. N Ops-(2)Transforce Tire For	Paid by Check #125287		05/07/2024	05/09/2024	05/09/2024	06/11/2024	578.00
,,,,,,,,,,,,,,,,,,,,,,,,,,,,,,,,,,,,,,,	Vehicle #329	I did by Clicck #123207		03/07/2024	03/03/2027	03/03/2027	00/11/2027	
		Vendor 2806 - Com	mercial Tire Serv	rices, Inc. Total	S	Invoices	. 1	\$578.00

Vendor 1180 - Culligan Tri City Soft Water Services, Inc



G/L Date Range 05/01/24 - 05/31/24 Report By Department - Vendor - Invoice Summary Listing

Invoice Numb	ber Invoice Description	Status	Held Reason	Invoice Date	Due Date	G/L Date	Received Date	Payment Date	Invoice Net Amount
29213	N Ops-	Paid by EFT #178		05/01/2024	05/09/2024	05/09/2024		05/20/2024	239.50
	PaulWolffSvcCallConditioner,Meda	al							
29331	istSoftener5/1/24-5/31/24 N Ops-	Paid by EFT #178		05/01/2024	05/09/2024	05/09/2024		05/20/2024	82.00
23331	NOpsFacSulphurCleer&Mark80Svo			03/01/2021	03/03/2021	03/03/2021		03/20/2021	02.00
	5/1/24-5/31/24								
29360	N Ops-Tomo Chi Chi Medalist	Paid by EFT #178		05/01/2024	05/09/2024	05/09/2024		05/20/2024	30.00
	Softener Svc 5/1/24-5/31/24 Vendor	1180 - Culligan Tri City	/ Soft Water Ser	vices. Inc Totals	S	Invoices	:	3	\$351.50
Vendor	1447 - Elburn Napa DBA Elburn/Hamps	_	,			211101000			4001.00
686758	N Ops-(6)Air Filter	Paid by Check #125291		05/07/2024	05/15/2024	05/15/2024		06/11/2024	215.82
686764	N Ops-Return Of (4)Air Filter, Org			05/07/2024	05/15/2024	05/15/2024		06/11/2024	(143.88)
	Inv#686758								
		Napa DBA Elburn/Hamp	shire/North Aur	ora Napa Total	S	Invoices	5	2	\$71.94
	1254 - G&L Septic, Inc.								
21508	N Ops-FlushToiletTank,	Paid by Check #125293		04/25/2024	05/09/2024	05/09/2024		06/11/2024	2,500.00
	(2)BlockToilets, (2)BlockTank@PaulWolff								
21558	N Ops/S Ops-	Paid by Check #125293		05/07/2024	05/15/2024	05/15/2024		06/11/2024	2,800.00
	(2)Tanks@Muirhead,			00/07/202	00, 10, 101 :	00, 10, 202 .		00, 11, 201 .	_,000.00
	(2)Tank@LeRoy,Tank@BuffaloPa	r							
	k	\/	. 1254 6816-	Total	_	T			фг 200 00
Vandar	3446 - HOLCIM - MAMR, Inc.	vendor	1254 - G&L Se	eptic, Inc. Total	S	Invoices	•	2	\$5,300.00
719492250	N Ops-(7.22)Tons Pea Gravel	Paid by Check #125297		05/08/2024	05/21/2024	05/21/2024		06/11/2024	216.60
713432230	N Ops-(7.22) Tons rea Graver	,	6 - HOLCIM - MA			Invoices		1	\$216.60
Vendor	3427 - Imperial Bag & Paper Co LLC DB		o Holein in	Airin, Ilici Total.	3	11100000		•	Ψ210.00
16459543	N Ops-(4)Bleach, PO#17408	Paid by Check #125299		04/22/2024	05/15/2024	05/15/2024		06/11/2024	87.20
10 .000 .0	1 ( ) ,	Imperial Bag & Paper C	o LLC DBA Impe			Invoices	5	· · ·	\$87.20
Vendor	3278 - Kane County Landscape Material								, ,
42312M	N Ops-(8)Certified Playmat Mulch			04/23/2024	05/03/2024	05/03/2024		06/11/2024	236.00
42323M	N Ops-(8)Certified Playmat Mulch	Paid by Check #125301		04/23/2024	05/03/2024	05/03/2024		06/11/2024	236.00
	Vendor 3278	- Kane County Landsca	pe Materials & S	upply Co. Totals	S	Invoices	5	2	\$472.00
	3431 - Knapheide Equipment Co-Chicag								
068F90910	N Ops-Hydraulic Under Trailgate	Paid by Check #125252		03/11/2024	05/15/2024	05/15/2024		05/20/2024	5,250.00
	Spreader For Vehicle #335	\/	d - E :	Chi Tatal	_	T	_		<b>♦F 3F0 00</b>
Vondor	3180 - Konica Minolta Business Solution	Vendor <b>3431 - Knaphei</b>	de Equipment Co	-Cnicago Total	S	Invoices		1	\$5,250.00
Vendor 293292261	N Ops-Contract Coverage 4/18/24			04/18/2024	05/15/2024	05/15/2024		06/11/2024	90.00
233232201	-5/17/24	T FAIL DY CHECK # 123303		07/10/2024	03/13/2024	03/13/2024		00/11/2024	90.00
	• •	180 - Konica Minolta Bu	siness Solutions	USA Inc. Totals	S	Invoices	3	1	\$90.00
Vendor	1680 - Menards Batavia								

by Sam Bosma on 05/28/2024 04:42:36 PM Page 7 of 28



G/L Date Range 05/01/24 - 05/31/24 Report By Department - Vendor - Invoice Summary Listing

27969 28355 28372	N Ops/TR-HoseClamp, (2)FlexCoupling,MrClean, (4)PaperTowel	Paid by Check #125312		05/03/2024	05/15/2024	05/15/2024	06/11/2024	64.54
				03/03/2024	05/15/2024	05/15/2024	06/11/2024	64.24
28372	N Ops-Sump Pump	Paid by Check #125312		05/09/2024	05/21/2024	05/21/2024	06/11/2024	188.00
	N Ops-Return Of Sump Pump, Org Inv#28355	Paid by Check #125312		05/09/2024	05/21/2024	05/21/2024	06/11/2024	(188.00)
28373	N Ops-Sump Pump	Paid by Check #125312		05/09/2024	05/21/2024	05/21/2024	06/11/2024	119.99
		Vendor	1680 - Menards	s Batavia Total	S	Invoices	4	\$184.23
	lenards Carpentersville							
21634	N Ops-(2)Deck Stain, (4) 200Ct Rags	Paid by Check #125313		04/25/2024	05/03/2024	05/03/2024	06/11/2024	115.48
21907	N Ops-Grass Seed	Paid by Check #125313		05/01/2024	05/07/2024	05/07/2024	06/11/2024	17.99
21946	N Ops-Compression Cap	Paid by Check #125313		05/02/2024	05/07/2024	05/07/2024	06/11/2024	1.44
22155	N Ops/TR- (11)PVCPipe,DrillBit,ChiselBit, (2)PVCUnion,(2)PVCCpIng	Paid by Check #125313		05/06/2024	05/07/2024	05/07/2024	06/11/2024	170.23
22324	N Ops-Fluorescent Light Bulb	Paid by Check #125313		05/09/2024	05/09/2024	05/09/2024	06/11/2024	8.82
			- Menards Carper			Invoices		\$313.96
Vendor <b>1678 - M</b>	lenards Elgin							·
79409	N Ops-(4)100CtGloves, (2)USBCables,Duster,RubbingAlco hol	Paid by Check #125314		04/29/2024	05/15/2024	05/15/2024	06/11/2024	46.11
79478	N Ops- Wrench,200CtRags,JointPliers,Glo ves,Gripper,Pail	Paid by Check #125314		04/30/2024	05/15/2024	05/15/2024	06/11/2024	59.89
79828	N Ops-Sump Pump, Discharge Hose, Drainage Kit, Reducing Bushing	Paid by Check #125314		05/05/2024	05/07/2024	05/07/2024	06/11/2024	208.48
79865	N Ops-(20)SealBestPotHolePatch, (10)SafetyCone,(6)SprayPaint	Paid by Check #125314		05/06/2024	05/15/2024	05/15/2024	06/11/2024	428.47
80355	N Ops- (2)BrassInsertCplng,BrassRedCpln g,(2)GalvNipple	Paid by Check #125314		05/13/2024	05/16/2024	05/16/2024	06/11/2024	202.95
80376	N Ops-GFCI,(3) Pole Breaker, Flush Range Outlet	Paid by Check #125314		05/13/2024	05/21/2024	05/21/2024	06/11/2024	89.15
80494	N Ops-Wiper Blade	Paid by Check #125314		05/15/2024	05/21/2024	05/21/2024	06/11/2024	6.99
80510	N Ops-(6)Gloves, (2)Coffee,PaperTowels,(6)Pail, (2)Sunscreen	Paid by Check #125314		05/15/2024	05/21/2024	05/21/2024	06/11/2024	136.09
80569	N Ops-(25)Seal Best Pot Hole Patch	Paid by Check #125314		05/16/2024	05/21/2024	05/21/2024	06/11/2024	287.25
80595A	N Ops-(20)Seal Best Pot Hole Patch	Paid by Check #125314		05/16/2024	05/21/2024	05/21/2024	06/11/2024	229.80
Vendor <b>2587 - N</b>		Ven	dor <b>1678 - Mena</b>	rds Elgin Total	S	Invoices	10	\$1,695.18

⇒ by Sam Bosma on 05/28/2024 04:42:36 PM Page 8 of 28



G/L Date Range 05/01/24 - 05/31/24 Report By Department - Vendor - Invoice Summary Listing

Invoice Numb	oer Invoi	ice Description	Status	Held Reason	Invoice Date	Due Date	G/L Date	Received Date	Payment Date	Invoice Net Amount
34664401972		os-Tekakwitha Residence Svc /24-4/25/24	Paid by Check #125234		04/25/2024	05/02/2024	05/02/2024		05/07/2024	32.44
94774007143	30424 N Op	os-Jon Duerr Shop Svc /24-4/26/24	Paid by Check #125234		04/26/2024	05/02/2024	05/02/2024		05/07/2024	62.00
16442124679	00424 N Op	os-Buffalo Park House Svc 24-5/6/24	Paid by Check #125250		05/06/2024	05/09/2024	05/09/2024		05/20/2024	34.96
	, ,,-	- : 3/3/- :		Vendor <b>2587 - I</b>	Nicor Gas Total	S	Invoices	5	3	\$129.40
Vendor		d, LLC DBA Fox Valley Inte	ernet							
4432581	Brws	s/CommAff/NatEd- trCrkLeRoyOksPaulWolfSvc5/ -6/4/24	Paid by EFT #175		05/05/2024	05/08/2024	05/08/2024		05/10/2024	402.37
			or <b>3554 - Opiquad, LL</b>	C DBA Fox Valley	Internet Total	S	Invoices	5	1	\$402.37
	1511 - Ralph H									
394159		s-Exchange Of (9) Blades	Paid by Check #125328		05/07/2024	05/15/2024	05/15/2024		06/11/2024	26.10
394370	(2)Cl	os-(2)TrimmerMount, ampQuickFistOg, ampQuickFistMini	Paid by Check #125328		05/09/2024	05/09/2024	05/09/2024		06/11/2024	480.38
394398		s-Leaf Blower, Set Up & Svc	Paid by Check #125328		05/10/2024	05/15/2024	05/15/2024		06/11/2024	241.99
			Vendo	r <b>1511 - Ralph I</b>	Helm Inc. Total	S	Invoices	5	3	\$748.47
Vendor	1804 - REINDE	RS Inc								
605061000		s-(2) O Ring	Paid by Check #125329		04/24/2024	05/01/2024	05/01/2024		06/11/2024	34.77
605144700		s-Seal Kit, Bushing, Oil Seal	Paid by Check #125329		05/08/2024	05/09/2024	05/09/2024		06/11/2024	138.01
605217900	N Op	s-(2) O Ring	Paid by Check #125329		05/15/2024	05/21/2024	05/21/2024		06/11/2024	36.43
605232600	N Op	s-Bushing,(3)O Ring, Oil Seal	Paid by Check #125329		05/16/2024	05/21/2024	05/21/2024		06/11/2024	86.13
			Vend	dor <b>1804 - REIN</b>	DERS Inc Total	S	Invoices	5	4	\$295.34
Vendor		Enterprises Inc								
184857	N Op Seal	os-(4)Axle Bearing, (2) Grease	Paid by Check #125333		05/13/2024	05/15/2024	05/15/2024		06/11/2024	62.78
				4 - Rondo Enterp	orises Inc Total	S	Invoices	5	1	\$62.78
	_	County Community Service								
4380	N Op	os-(40)Can Liner, PO#17385	•		04/30/2024	05/15/2024	05/15/2024		06/11/2024	2,730.80
			endor 1556 - Shelby Co	unty Community	<b>Services</b> Total	S	Invoices	5	1	\$2,730.80
		est Automated Security, I			05/02/2024	05/00/2024	05/00/0004		06/44/2024	4 205 00
SI735696	N Op	s-Actuator, Control Module	Paid by Check #125337		05/03/2024	05/09/2024	05/09/2024		06/11/2024	1,286.00
\/d	2450 Chata T		ndor 3194 - Southwest	Automated Secu	irity, Inc. Total	S	Invoices		1	\$1,286.00
		ndustrial Products Corpora			04/26/2024	05/04/2024	05/04/2024		06/11/2024	002.40
903325431		ns- IPurposeCleaner,Disinfectant ner,EcoHandCleaner	Paid by Check #125338		04/26/2024	05/01/2024	05/01/2024		06/11/2024	893.48
903338800		s-Air Care Program	Paid by Check #125338		05/08/2024	05/09/2024	05/09/2024		06/11/2024	123.10
903346593	N Op	s-All Purpose Cleaner	Paid by Check #125338		05/15/2024	05/21/2024	05/21/2024		06/11/2024	175.38
		Vend	or 2458 - State Indus	trial Products Co	rporation Total	S	Invoices	5	3	\$1,191.96
Vendor	3134 - Via Car	lita LLC DBA Hawk Ford of	St Charles							

by Sam Bosma on 05/28/2024 04:42:36 PM Page 9 of 28



G/L Date Range 05/01/24 - 05/31/24 Report By Department - Vendor - Invoice Summary Listing

Invoice Number	Invoice Description	Status	Held Reason	Invoice Date	Due Date	G/L Date	Received Date	Payment Date	Invoice Net Amount
82648	N Ops-Switch, (3) Relay For Vehicle #330	Paid by EFT #187		04/17/2024	05/03/2024	05/03/2024		06/11/2024	151.20
82699	N Ops-Tube, Bolt For Vehicle #330	Paid by EFT #187		04/18/2024	05/03/2024	05/03/2024		06/11/2024	49.48
82750	N Ops-Tube, Screw For Vehicle #330	Paid by EFT #187		04/19/2024	05/03/2024	05/03/2024		06/11/2024	24.56
546364	N Ops-Parts & Labor For Vehicle #330	Paid by EFT #187		04/30/2024	05/09/2024	05/09/2024		06/11/2024	4,908.87
83292	N Ops-Hub Assembly, Shield For Vehicle #330	Paid by EFT #187		05/03/2024	05/21/2024	05/21/2024		06/11/2024	524.92
547045	N Ops-Labor For Vehicle #329	Paid by EFT #187		05/10/2024	05/21/2024	05/21/2024		06/11/2024	179.95
	Vendor 3:	134 - Via Carlita LLC	<b>DBA Hawk Ford of S</b>	t Charles Totals	S	Invoices	6	,	\$5,838.98
	Village of Carpentersville								
1102211	N Ops-Carpentersville Dam Svc 2/25/24-4/25/24	Paid by Check #125	239	05/03/2024	05/07/2024	05/07/2024		05/09/2024	46.32
		Vendor 16	43 - Village of Carpe	ntersville Totals	S	Invoices	1		\$46.32
	West Side Electric Supply								
300125844	N Ops-(2)Ceiling Sensor	Paid by EFT #188		04/30/2024	05/15/2024	05/15/2024		06/11/2024	244.74
			58 - West Side Electr	ic Supply Totals	S	Invoices	1		\$244.74
	William M. Knierim DBA Luke La								
3341	N Ops-Labor & Parts For Emergency Repair @ Paul Wolff Campground	Paid by Check #125	353	05/06/2024	05/15/2024	05/15/2024		06/11/2024	7,070.00
		- William M. Knierim	DBA Luke Land Wel	I & Pump Totals	S	Invoices	. 1		\$7,070.00
Vendor <b>2259</b> -	WM F Meyer Co								1 /
S4491804002	N Ops-Sloan Module Assembly	Paid by Check #125	354	04/25/2024	05/15/2024	05/15/2024		06/11/2024	271.65
S4506102001	N Ops-(4)Diverter	Paid by Check #125		04/26/2024	05/15/2024	05/15/2024		06/11/2024	145.21
		V	endor <b>2259 - WM F</b>	Meyer Co Totals	S	Invoices	2	!	\$416.86
	Sub-De	partment 21-22 Ope	erations & Maintenar	nce,North Totals	S	Invoices	85	;	\$49,971.20
Sub-Department 2	21-23 Operations & Maintenance,	South							
Vendor <b>1018</b> -	Ace Hardware Aurora Batavia 15								
2577812	S Ops-(2)Soil Sulfur	Paid by Check #125	270	04/23/2024	05/03/2024	05/03/2024		06/11/2024	53.98
	Ve	ndor <b>1018 - Ace Ha</b>	rdware Aurora Batav	ria 15050 Total:	S	Invoices	1		\$53.98
	Al Warren Oil Co. Inc.								
W1634473	S Ops-(400)Gal Gas Delivered To Grunwald 2/29/24	Paid by EFT #170		03/01/2024	05/02/2024	05/02/2024		05/07/2024	1,372.92
W1649607	S Ops-Repair @ Grunwald	Paid by EFT #176		05/01/2024	05/09/2024	05/09/2024		05/20/2024	881.49
W1653590	S Ops-(1000.4)Gal Gas Delivered To Fabyan 5/15/24	Paid by EFT #179		05/17/2024	05/20/2024	05/20/2024		05/23/2024	3,265.80
		Vendor	3466 - Al Warren O	il Co. Inc. Totals	S	Invoices	3	}	\$5,520.21
	Alarm Detection Systems Inc								
248201062	S Ops-Quarterly Alarm Charges @ Grunwald Svc 12/23-02/24	Paid by EFT #177		11/05/2023	05/09/2024	05/09/2024		05/20/2024	987.39

by Sam Bosma on 05/28/2024 04:42:36 PM Page 10 of 28



G/L Date Range 05/01/24 - 05/31/24 Report By Department - Vendor - Invoice Summary Listing

Invoice Number	Invoice Description	Status	Held Reason	Invoice Date	Due Date	G/L Date	Received Date Payment Date	Invoice Net Amount
1673381034	S Ops-Quarterly Alarm Charges @ Maint Bldg Svc 06/24-08/24	Paid by EFT #177		05/05/2024	05/09/2024	05/09/2024	05/20/2024	178.62
248201064	S Ops-Quarterly Alarm Charges @ Grunwald Svc 06/24-08/24	Paid by EFT #177		05/05/2024	05/09/2024	05/09/2024	05/20/2024	987.39
	S. aa.a. 5.75 55, 2.1 55, 2.1	Vendor 1029 - Al	arm Detection Sy	stems Inc Totals	S	Invoices	3	\$2,153.40
Vendor <b>3530 -</b>	<b>APC Stores Inc DBA Autowares D</b>	BA Bumper to Bumpe	r					
178593129	S Ops-Tensioner, Idler Pulleys For Vehicle #436	Paid by EFT #185		04/24/2024	05/03/2024	05/03/2024	06/11/2024	147.08
478593620	S Ops-Bulk Oil Filter For M#416	Paid by EFT #185		05/03/2024	05/16/2024	05/16/2024	06/11/2024	6.69
78593680	S Ops-(2)Oil Filter, Fuel Filter For M#416	Paid by EFT #185		05/06/2024	05/16/2024	05/16/2024	06/11/2024	154.13
178593930	S Ops-(4)Valve For TR#401	Paid by EFT #185		05/09/2024	05/16/2024	05/16/2024	06/11/2024	5.16
178594105	S Ops-(2)Standard Capsule For Vehicle #435	Paid by EFT #185		05/14/2024	05/16/2024	05/16/2024	06/11/2024	21.58
78594115	S Ops-(2)Pigtail & Socket, (2) Relay 4 Pin Vehicle #435	Paid by EFT #185		05/14/2024	05/16/2024	05/16/2024	06/11/2024	43.36
	Vendor 3530 - APC St		res DBA Bumper	to Bumper Totals	S	Invoices	6	\$378.00
	Arends Hogan Walker LLC DBA Al							
11863155	S Ops-Parts & Labor For Cart#407	Paid by Check #125275	5	04/18/2024	05/03/2024	05/03/2024	06/11/2024	121.80
		1942 - Arends Hogar	n Walker LLC DBA	AHW LLC Totals	S	Invoices	1	\$121.80
Vendor <b>1919 -</b>								
1298710000524	S Ops-Fabyan Internet Svc 4/17/24-5/16/24	Paid by Check #125233		04/16/2024	05/02/2024	05/02/2024	05/07/2024	88.99
5302322765040524	S Ops-Fabyan Windmill Svc 4/19/24-5/18/24	Paid by Check #125230		04/19/2024	05/02/2024	05/02/2024	05/07/2024	65.93
5302324811040524	S Ops-Fabyan Museum Svc 4/19/24-5/18/24	Paid by Check #125230	)	04/19/2024	05/02/2024	05/02/2024	05/07/2024	66.14
6302326854040524	S Ops-Fabyan Gas Modem Svc 4/19/24-5/18/24	Paid by Check #125230	)	04/19/2024	05/02/2024	05/02/2024	05/07/2024	65.50
5305564604040524	S Ops-Big Rock Campground Svc 4/25/24-5/24/24	Paid by Check #125236	5	04/25/2024	05/07/2024	05/07/2024	05/09/2024	81.88
6305570192040524	S Ops- Fax,GasModem,SupPhone,GenLin e,Internet,Svc4/25/24-5/24/24	Paid by Check #125236	5	04/25/2024	05/07/2024	05/07/2024	05/09/2024	426.31
6302087523050524	S Ops-Horticultural Shop Svc 5/1/24-5/31/24	Paid by Check #125246	5	05/01/2024	05/09/2024	05/09/2024	05/20/2024	62.05
6305840670050524	S Ops-Campton Gas Modem Svc 5/4/24-6/3/24	Paid by Check #125257	7	05/04/2024	05/20/2024	05/20/2024	05/23/2024	67.47
	-, , -, -, -, -, -, -, -, -, -, -, -, -,		Vendor 191	.9 - AT & T Totals	S	Invoices	8	\$924.27
Vendor <b>2392 -</b>	AT&T Long Distance							
8566325000424	S Ops-Gen Line & Sup Line Svc	Paid by Check #125247	7	04/26/2024	05/09/2024	05/09/2024	05/20/2024	23.67
0300323000 12 1	04/24							\$23.67

by Sam Bosma on 05/28/2024 04:42:36 PM Page 11 of 28



G/L Date Range 05/01/24 - 05/31/24 Report By Department - Vendor - Invoice Summary Listing

Vendor <b>1144 - City</b> 1980034000020424 S 1980034400000424 S	of Geneva 5 Ops-Fabyan Garage Svc 4/1/24- 5/6/24	Paid by Check #125276  2347 - Avid of Illinois  Paid by Check #125258	s, Inc. DBA Alpha	04/25/2024  Graphics Totals	05/21/2024	05/21/2024 Invoices	06/11/2024	81.00
1980034000020424 S 1980034400000424 S	of Geneva S Ops-Fabyan Garage Svc 4/1/24- 5/6/24 S Ops-Fabyan Shop Svc 4/1/24-		s, Inc. DBA Alpha	<b>Graphics</b> Totals	5	Invoices		•
1980034000020424 S 1980034400000424 S	S Ops-Fabyan Garage Svc 4/1/24- 5/6/24 S Ops-Fabyan Shop Svc 4/1/24-	Paid by Check #125258					1	\$81.00
1980034400000424 S	5/6/24 S Ops-Fabyan Shop Svc 4/1/24-	Paid by Check #125258						
5				05/15/2024	05/20/2024	05/20/2024	05/23/2024	138.84
		Paid by Check #125258		05/15/2024	05/20/2024	05/20/2024	05/23/2024	67.45
	5 Ops-Fabyan Viking Barn Svc 4/1/24-5/6/24	Paid by Check #125258		05/15/2024	05/20/2024	05/20/2024	05/23/2024	63.35
1980034600000424		Paid by Check #125258		05/15/2024	05/20/2024	05/20/2024	05/23/2024	431.26
1980041750000424	S Ops-Fabyan Windmill/Shelter #3 Svc 4/1/24-5/6/24	Paid by Check #125258		05/15/2024	05/20/2024	05/20/2024	05/23/2024	39.73
1980042270010424	S Ops-Settlers Hill Pumphouse Svc 4/1/24-5/2/24	Paid by Check #125258		05/15/2024	05/20/2024	05/20/2024	05/23/2024	180.15
`	3VC 7/1/27-3/2/27	Vend	or <b>1144 - City o</b>	<b>f Geneva</b> Totals	5	Invoices	6	\$920.78
Vendor 1151 - Coff	fman Truck Sales Inc.		,					, , , , ,
	S Ops-Soft Start Module For Vehicle #435	Paid by Check #125285		05/16/2024	05/23/2024	05/23/2024	06/11/2024	102.57
`	Vernete # 195	Vendor <b>1151</b> -	Coffman Truck S	Sales Inc. Totals	5	Invoices	1 -	\$102.57
Vendor 3492 - Coll	iflower Inc							
02275462	S Ops-Hose Assembly	Paid by Check #125286 Vend	or <b>3492 - Collifl</b> e	03/15/2024 ower Inc Totals	05/09/2024	05/09/2024 Invoices	06/11/2024 <u> </u>	89.04 \$89.04
Vendor <b>2027 - Con</b>	nEd	VOITG	0. 0.01	ovidi zile rotali	,	111101000	-	φοσιοι
	S Ops-Glenwood Park Svc 12/7/23-1/10/24	Paid by Check #125240		01/10/2024	05/08/2024	05/08/2024	05/10/2024	15.97
74174640000124	S Ops-Glenwood Park Svc 1/10/24-2/8/24	Paid by Check #125240		02/13/2024	05/08/2024	05/08/2024	05/10/2024	15.97
2717670000224	S Ops-Glenwood Park Svc 2/8/24- 3/14/24	Paid by Check #125240		03/22/2024	05/08/2024	05/08/2024	05/10/2024	34.91
2717670000324	5 Ops-Glenwood Park Svc 3/14/24-4/12/24	Paid by Check #125240		04/22/2024	05/08/2024	05/08/2024	05/10/2024	34.97
77716180000424	S Ops-Oakhurst Rental Svc 3/27/24-4/25/24	Paid by Check #125232		04/25/2024	05/02/2024	05/02/2024	05/07/2024	32.65
76185712220424	5) 27) 24 4, 23, 24 6 Ops-Cherry Ln & Kirk Rd Light 5vc 4/1/24-4/30/24	Paid by Check #125237		04/30/2024	05/07/2024	05/07/2024	05/09/2024	128.60
74077260000424	S Ops-Dick Young House Svc 4/8/24-5/7/24	Paid by Check #125249		05/07/2024	05/09/2024	05/09/2024	05/20/2024	31.65
92016912220424	5 Ops-Prairie Kame Sauer Svc 4/5/24-5/6/24	Paid by Check #125259		05/09/2024	05/20/2024	05/20/2024	05/23/2024	30.88
29239960000424	5 Ops-Grunwald Restroom Svc	Paid by Check #125259		05/14/2024	05/20/2024	05/20/2024	05/23/2024	129.07
2	4/5/24-5/6/24		Vendor 2027	- ComEd Totals		Invoices	9	\$454.67
Vendor <b>2806 - Con</b>	nmercial Tire Services, Inc.			Joined Totals	•	111101003	, <u> </u>	φ 1.5 1.07

by Sam Bosma on 05/28/2024 04:42:36 PM Page 12 of 28



G/L Date Range 05/01/24 - 05/31/24 Report By Department - Vendor - Invoice Summary Listing

Invoice Number	Invoice Description	Status	Held Reason	Invoice Date	Due Date	G/L Date	Received Date Payment Date	Invoice Net Amount
9980005736	S Ops-(2)Tires For TR#401	Paid by Check #12528		05/09/2024	05/16/2024	05/16/2024	06/11/2024	505.00
			mmercial Tire Serv	vices, Inc. Totals	S	Invoices	1	\$505.00
	Culligan Tri City Soft Water Serv							
29238	S Ops- BigRockSvcCallConditioner,HESof ener5/1/24-5/31/24	Paid by EFT #178		05/01/2024	05/09/2024	05/09/2024	05/20/2024	148.50
29332	S Ops- MaintGarageSulphurCleer&Rental Mark89Svc5/1/24-5/31/24	Paid by EFT #178		05/01/2024	05/09/2024	05/09/2024	05/20/2024	83.00
29367	S Ops-Grunwald Farms Medalist Softener Svc 5/1/24-5/31/24	Paid by EFT #178		05/01/2024	05/09/2024	05/09/2024	05/20/2024	30.00
	Vendor	1180 - Culligan Tri (	City Soft Water Ser	vices, Inc Totals	S	Invoices	3	\$261.50
	<b>Dekane Equipment Corporation</b>							
IA95324	S Ops-Stihl Trimmer Line	Paid by Check #12528		04/24/2024	05/03/2024	05/03/2024	06/11/2024	67.84
IA95464	S Ops-(3)Weed Whip Heads	Paid by Check #12528		04/30/2024	05/09/2024	05/09/2024	06/11/2024	82.77
IA95936	S Ops-Guide Bar D Stihl	Paid by Check #12528		05/17/2024	05/23/2024	05/23/2024	06/11/2024	39.09
		Vendor <b>1187 - Del</b>	cane Equipment Co	<b>orporation</b> Totals	S	Invoices	3	\$189.70
	Douglas Dynamics DBA Henders							
389413	S Ops-Hyd Motor For Vehicle #435	Paid by Check #12528		12/19/2023	05/23/2024	05/23/2024	06/11/2024	555.06
390023	S Ops- BusingAdapter,BushingAdapterW, WeldChannelForVehicle#435	Paid by Check #12528	39	01/02/2024	05/21/2024	05/21/2024	06/11/2024	81.62
	Vendor <b>3534</b> -	<b>Douglas Dynamics D</b>	<b>BA Henderson Pro</b>	ducts Inc. Totals	S	Invoices	2	\$636.68
Vendor <b>2847 -</b>	Dri Bar Ace LLC DBA Sugar Grove	e Ave						
161061	S Ops- (3)SprayPaint,WireCup,LatchStora geBox,AllPurposeCleaner	Paid by Check #12529	90	04/17/2024	05/03/2024	05/03/2024	06/11/2024	58.74
161471	S Ops-Pocket Hose, Brass Coupler, Hose Adapter	Paid by Check #12529	90	04/24/2024	05/03/2024	05/03/2024	06/11/2024	57.97
161761	S Ops-Stop Nuts, Bolt	Paid by Check #12529	90	04/29/2024	05/01/2024	05/01/2024	06/11/2024	50.98
161811	S Ops-(12)Salt Softener, 24Pk Auto Cleaning Cloths	Paid by Check #12529	90	04/30/2024	05/09/2024	05/09/2024	06/11/2024	119.87
162071	S Ops-Multipurpose Drill Bit	Paid by Check #12529	90	05/02/2024	05/09/2024	05/09/2024	06/11/2024	9.59
162551	S Ops-(4)5 Gal Water Bottle	Paid by Check #12529	90	05/10/2024	05/16/2024	05/16/2024	06/11/2024	25.96
162611	S Ops-(2)Rust Remover Pellets	Paid by Check #12529	90	05/10/2024	05/16/2024	05/16/2024	06/11/2024	23.98
163221	S Ops-(5)Stick Flag, Potting Mix Soil	Paid by Check #12529	90	05/22/2024	05/21/2024	05/21/2024	06/11/2024	35.55
163231	S Ops-(3)Potting Mix Soil	Paid by Check #12529	90	05/22/2024	05/21/2024	05/21/2024	06/11/2024	45.00
		dor <b>2847 - Dri Bar A</b>	_	Grove Ave Totals	S	Invoices	9	\$427.64
Vendor <b>1447</b> -	Elburn Napa DBA Elburn/Hamps							
973427	S Ops-(12)10W30, (2)Myst Oil	Paid by Check #12529	91	04/23/2024 04/29/2024	05/03/2024	05/03/2024	06/11/2024	146.30
373 IL7		Paid by Check #12529			05/03/2024			18.99

by Sam Bosma on 05/28/2024 04:42:36 PM Page 13 of 28



G/L Date Range 05/01/24 - 05/31/24 Report By Department - Vendor - Invoice Summary Listing

Invoice Number	Invoice Description	Status	Held Reason	Invoice Date	Due Date	G/L Date	Received Date	Payment Date	Invoice Net Amount
974110	S Ops-Battery, (2) Brake Parts Cleaner	Paid by Check #125	291	04/29/2024	05/03/2024	05/03/2024		06/11/2024	48.84
974265	S Ops-(3)Spin On Fluid Filter	Paid by Check #125	291	04/30/2024	05/15/2024	05/15/2024		06/11/2024	36.15
975056	S Ops-(5)Carburetor Cleaner	Paid by Check #125	291	05/07/2024	05/09/2024	05/09/2024		06/11/2024	38.05
975413	S Ops-(6)Grease, Lubriguard, (2)Fluid Filter	Paid by Check #125	291	05/09/2024	05/16/2024	05/16/2024		06/11/2024	63.69
976590	S Ops-Fuse	Paid by Check #125	291	05/20/2024	05/21/2024	05/21/2024		06/11/2024	2.97
	Vendor 1447 - Elburn	Napa DBA Elburn/H	ampshire/North Au	ırora Napa Total	S	Invoices	5	7	\$354.99
Vendor <b>1254</b> -	G&L Septic, Inc.								
21499	S Ops-(4)DumpStation, (2)PrimToilets, (2)Front&BackToilets@BigRock	Paid by Check #125	293	04/22/2024	05/03/2024	05/03/2024		06/11/2024	3,100.00
21562	S Ops- Romtec@LoneGrove,Hannaford,I issWoods,&Elburn	Paid by Check #125	293	05/09/2024	05/16/2024	05/16/2024		06/11/2024	1,400.00
	•	Ve	endor <b>1254 - G&amp;L S</b>	eptic, Inc. Total	S	Invoices	5	2	\$4,500.00
	G. W. Berkheimer Co., Inc.								
7639109	S Ops-Heat Strip W/ Circuit Breaker	Paid by Check #125	294	04/26/2024	05/15/2024	05/15/2024		06/11/2024	279.94
		Vendor 233	7 - G. W. Berkheime	er Co., Inc. Total	S	Invoices	5	1	\$279.94
	HOLCIM - MAMR, Inc.								
719419052	S Ops-(37.04)Tons Road Rock	Paid by Check #125		04/23/2024	05/01/2024	05/01/2024		06/11/2024	405.42
			3446 - HOLCIM - M	IAMR, Inc. Total	S	Invoices	5	1	\$405.42
	Kane County Landscape Materia		201	04/10/2024	05/02/2024	05/02/2024		06/11/2024	06.00
41817M	S Ops-(2)Pulverized Top Soil	Paid by Check #125		04/19/2024	05/03/2024	05/03/2024		06/11/2024	86.00
67024S	S Ops-(2)Pea Gravel	Paid by Check #125		05/17/2024 05/20/2024	05/23/2024 05/23/2024	05/23/2024		06/11/2024	78.00
51842	S Ops-(8)Chocolate Dyed Premium Mulch	Paid by Check #125	501	05/20/2024	03/23/2024	05/23/2024		06/11/2024	272.00
	Vendor 3278	3 - Kane County Land	Iscape Materials &	Supply Co. Total	S	Invoices	5	3	\$436.00
Vendor <b>1378</b> -	Kirkland Sawmill Co. Inc.								
041624	S Ops-(25)WaubonseeTrlBridge, (25)BigRockSusBridge,PO#1740:	Paid by Check #125	303	04/16/2024	05/03/2024	05/03/2024		06/11/2024	4,287.20
		Vendor 13	78 - Kirkland Sawm	ill Co. Inc. Total	S	Invoices	5	1	\$4,287.20
	Lorchem Technologies Inc								
79481	S Ops-Wand W/ Soap Nozzle, Trigger	Paid by Check #125	309	05/13/2024	05/16/2024	05/16/2024		06/11/2024	257.32
		Vendor 140	1 - Lorchem Techno	ologies Inc Total	S	Invoices	5	1	\$257.32
	Mediacom Telephony of Illinois,								
63030087970524A	S Ops-Big Rock Campground Phone & Internet Svc 4/30/24- 5/29/24	Paid by Check #125	233	04/20/2024	05/02/2024	05/02/2024		05/07/2024	275.94
63030087970624	S Ops-S Ops Internet & Phone Svc 5/21/24-6/20/24	Paid by Check #125	260	05/11/2024	05/20/2024	05/20/2024		05/23/2024	369.95
		endor <b>3320 - Media</b>	com Telephony of I	linois, LLC Total	S	Invoices	5	2	\$645.89

y Sam Bosma on 05/28/2024 04:42:36 PM Page 14 of 28



G/L Date Range 05/01/24 - 05/31/24 Report By Department - Vendor - Invoice Summary Listing

Invoice Number	Invoice Description	Status	Held Reason	Invoice Date	Due Date	G/L Date	Received Date	Payment Date	Invoice Net Amount
	30 - Menards Batavia								
26543	S Ops-Erosion Blanket	Paid by Check #125312		04/08/2024	05/03/2024	05/03/2024		06/11/2024	49.99
27119	S Ops-(8)Seal Best Pot Hole Patch, (18)Bleach	Paid by Check #125312		04/18/2024	05/03/2024	05/03/2024		06/11/2024	131.74
27173	S Ops-(2)Cable	Paid by Check #125312		04/19/2024	05/03/2024	05/03/2024		06/11/2024	23.98
27320	S Ops-(6)4 Gal Water	Paid by Check #125312		04/22/2024	05/03/2024	05/03/2024		06/11/2024	35.88
27555	S Ops-(3)AllPurposeCleaner, (4)ToiletBowlCleaner,(4)PostIt	Paid by Check #125312		04/26/2024	05/03/2024	05/03/2024		06/11/2024	76.92
27562	S Óps- 6'YardHydrant,10PcHoseClamp,Ga lvCoupling,GalvBushing	Paid by Check #125312		04/26/2024	05/03/2024	05/03/2024		06/11/2024	97.34
27770A	S Ops-(3)Sandpaper, Brass Gooseneck Shut Off	Paid by Check #125312		04/30/2024	05/07/2024	05/07/2024		06/11/2024	19.95
27795	S Ops-(5)Wire Lock Pin, (5)Lynch Pin	Paid by Check #125312		04/30/2024	05/07/2024	05/07/2024		06/11/2024	17.50
27851	S Ops-(4)Sunscreen, (2)SteelSpacer,(2)FenderWasher	Paid by Check #125312		05/01/2024	05/07/2024	05/07/2024		06/11/2024	29.88
27953	S Ops-(8)Lumber, Trim Screw, (2)Power Drive Bit	Paid by Check #125312		05/03/2024	05/07/2024	05/07/2024		06/11/2024	142.44
28191	S Ops-(5)ShakeFeed, (2)BypassPruner,EvergreenSpikes, TreeSpikes	Paid by Check #125312		05/07/2024	05/07/2024	05/07/2024		06/11/2024	183.95
28285	S Ops-4PkRatchetStraps, (2)JHook,(4)HitchPinClip	Paid by Check #125312		05/08/2024	05/16/2024	05/16/2024		06/11/2024	44.69
28841	S Ops-(6)Moisture Control	Paid by Check #125312		05/17/2024	05/21/2024	05/21/2024		06/11/2024	65.82
		Vendo	r <b>1680 - Menar</b> d	s Batavia Totals	5	Invoices	13		\$920.08
Vendor 249	93 - Milton Propane Inc								
U0019819	S Ops-(249.1)Units Propane @ Fabyan	Paid by Check #125261		05/07/2024	05/20/2024	05/20/2024		05/23/2024	485.93
		Vendor	2493 - Milton Pro	pane Inc Totals	5	Invoices	1		\$485.93
Vendor 344	41 - MIP V Onion Parent LLC DBA LRS	Holdings, LLC							
XI951	S Ops-Transfer Station Concrete/Construction Debris	Paid by Check #125318		03/31/2024	05/01/2024	05/01/2024		06/11/2024	344.96
		MIP V Onion Parent L	LC DBA LRS Hold	l <b>ings, LLC</b> Totals	5	Invoices	1		\$344.96
Vendor 159	99 - Needham Shop, Inc.								
33447	S Ops-Labor & Galv Pipe	Paid by Check #125320		04/24/2024	05/09/2024	05/09/2024		06/11/2024	2,472.34
33468	S Ops-Labor & Plate	Paid by Check #125320 Vendor 1	599 - Needham S	04/30/2024 Shop, Inc. Totals	05/09/2024	05/09/2024 Invoices	. 2	06/11/2024	75.60 \$2,547.94
Vendor 258	87 - Nicor Gas								
55612210009042	4 S Ops-Fabyan Garage Svc 3/20/24-4/18/24	Paid by Check #125238		04/19/2024	05/07/2024	05/07/2024		05/09/2024	270.60
06830210008042		Paid by Check #125234		04/24/2024	05/02/2024	05/02/2024		05/07/2024	114.87
53140210005042		Paid by Check #125234		04/24/2024	05/02/2024	05/02/2024		05/07/2024	79.66

⇒ by Sam Bosma on 05/28/2024 04:42:36 PM Page 15 of 28



G/L Date Range 05/01/24 - 05/31/24 Report By Department - Vendor - Invoice Summary Listing

Invoice Number	Invoice Description	Status	Held Reason	Invoice Date	Due Date	G/L Date	Received Date Payment Date	Invoice Net Amount
342631366310424	S Ops-Oakhurst Staff Residence Svc 3/28/24-4/26/24	Paid by Check #125234		04/26/2024	05/02/2024	05/02/2024	05/07/2024	39.38
	, , , ,		Vendor <b>2587</b> -	Nicor Gas Totals	S	Invoices	4	\$504.51
Vendor 302	2 - Preventative Maintenance Syster							
134800	SOps-Parts&Lbr(4)BrakeDrum, (4)BrakeShoes,SlckAdjstrVehicle# 416	Paid by Check #125326		04/26/2024	05/01/2024	05/01/2024	06/11/2024	2,468.42
	Ve	endor <b>3022 - Preventa</b>	tive Maintenanc	e Systems Totals	S	Invoices	1	\$2,468.42
Vendor 213	6 - Priority Products, Inc.							
1004131	S Ops-(6)Hex Head Cap Screw	Paid by Check #125327		05/10/2024	05/16/2024	05/16/2024	06/11/2024	5.26
1004141	S Ops-(14)Hex Head Cap Screw, (12)Lock Nuts	Paid by Check #125327		05/10/2024	05/16/2024	05/16/2024	06/11/2024	15.52
		Vendor 21:	36 - Priority Pro	lucts, Inc. Totals	S	Invoices	2	\$20.78
	1 - Ralph Helm Inc.							
393288	S Ops-(4)Link-Choke	Paid by Check #125328		04/24/2024	05/01/2024	05/01/2024	06/11/2024	7.96
393612	S Ops-Shaft Carburetor, Seal, Gasket Carburetor	Paid by Check #125328		04/29/2024	05/01/2024	05/01/2024	06/11/2024	62.45
393823	S Ops-Screw, Bushing	Paid by Check #125328		05/02/2024	05/15/2024	05/15/2024	06/11/2024	18.88
394156	S Ops-Switch Ignition, Key For M#425	Paid by Check #125328		05/07/2024	05/09/2024	05/09/2024	06/11/2024	50.31
			or <b>1511 - Ralph</b>	Helm Inc. Totals	S	Invoices	4	\$139.60
	5 - Ron Clesen's Ornamental Plants,							
64644	S Ops-(863)Native Plants	Paid by Check #125332		05/12/2024	05/16/2024	05/16/2024	06/11/2024	3,870.95
		dor 1535 - Ron Clesen	's Ornamental P	lants, Inc. Totals	S	Invoices	5 1	\$3,870.95
	4 - Rondo Enterprises Inc							
184102	S Ops-(4)GreaseSeal, (4)GreaseCap,(4)CouplerPin, (4)RubberPlug	Paid by Check #125333		04/19/2024	05/03/2024	05/03/2024	06/11/2024	52.90
184336	S Ops-(2)Grease Cap, (2)Rubber Plug	Paid by Check #125333		04/26/2024	05/01/2024	05/01/2024	06/11/2024	7.98
184804	S Ops- (2)SuspensionEqualizer,PintleRing CouplerForTR#401	Paid by Check #125333		05/10/2024	05/16/2024	05/16/2024	06/11/2024	253.23
	Couplett of TR# 101	Vendor 201	L4 - Rondo Enter	prises Inc Totals	S	Invoices	3	\$314.11
Vendor 153	8 - Russo Hardware DBA Russo Pow	er Equipment						
SPI20552804	S Ops-32" Dot Reacher W/ Suction Cup End	Paid by EFT #186		03/22/2024	05/01/2024	05/01/2024	06/11/2024	139.93
SPI20600579	S Ops-V Belt For M425	Paid by EFT #186		04/18/2024	05/03/2024	05/03/2024	06/11/2024	39.99
SPI20625083	S Ops-(2)Toro Wheel Horse	Paid by EFT #186		05/01/2024	05/09/2024	05/09/2024	06/11/2024	151.14
SPI20629519	S Ops-(3)Toro Wheel Horse	Paid by EFT #186		05/03/2024	05/09/2024	05/09/2024	06/11/2024	226.71
SPI20644623	S Ops-(2)RubberDeflectorAsm, (5)Spacer,(2)TorsionSpring, (5)Screw	Paid by EFT #186		05/10/2024	05/16/2024	05/16/2024	06/11/2024	517.81

by Sam Bosma on 05/28/2024 04:42:36 PM Page 16 of 28



G/L Date Range 05/01/24 - 05/31/24 Report By Department - Vendor - Invoice Summary Listing

Invoice Number	Invoice Description	Status	Held Reason	Invoice Date	Due Date	G/L Date	Received Date Payment Date	Invoice Net Amount
SPI20647011	S Ops-(5)SpacerRoller, (2)TubeSpacer,(5)Screw,(5)Nut			05/13/2024	05/16/2024	05/16/2024	06/11/2024	73.93
SPI20663412	S Ops-(48)Two Cycle Oil, Hoc Co Assembly	ap Paid by EFT #186		05/21/2024	05/21/2024	05/21/2024	06/11/2024	173.91
		38 - Russo Hardware	<b>DBA Russo Power I</b>	<b>Equipment</b> Total	S	Invoices	7	\$1,323.42
Vendor <b>1556</b>	- Shelby County Community Serv	ices						
4381	S Ops/NR-(42)Can Liner, PO#17384	Paid by Check #125	336	04/30/2024	05/15/2024	05/15/2024	06/11/2024	2,744.79
		Vendor 1556 - Shelby	y County Communit	ty Services Total	S	Invoices	1	\$2,744.79
	<ul> <li>Southwest Automated Security</li> </ul>							
SI726193	S Ops-Actuator	Paid by Check #125		03/06/2024	05/03/2024	05/03/2024	06/11/2024	755.00
SI726196	S Ops/TR-(2)Control Module	Paid by Check #1253		05/03/2024	05/09/2024	05/09/2024	06/11/2024	1,062.00
	V	endor 3194 - Southv	vest Automated Sec	curity, Inc. Total	S	Invoices	2	\$1,817.00
Vendor <b>3134</b>	- Via Carlita LLC DBA Hawk Ford	of St Charles						
82863	S Ops-Indicator For Vehicle #43	5 Paid by EFT #187		04/24/2024	05/03/2024	05/03/2024	06/11/2024	18.88
82947	S Ops-Starter & Core Deposit Fo Vehicle #439	r Paid by EFT #187		04/25/2024	05/01/2024	05/01/2024	06/11/2024	362.60
CM82947	S Ops-Return Of Core For Vehicle #439, Org Inv#82947	e Paid by EFT #187		04/26/2024	05/01/2024	05/01/2024	06/11/2024	(35.00)
546308	S Ops-Parts & Labor For Vehicle #437	Paid by EFT #187		04/29/2024	05/01/2024	05/01/2024	06/11/2024	572.47
83062	S Ops-Motor Adjuster For Vehicl #437	e Paid by EFT #187		04/29/2024	05/01/2024	05/01/2024	06/11/2024	24.70
83098	S Ops-HubAssembly,(2)Kit, (2)ShieldForVehicle#434	Paid by EFT #187		04/30/2024	05/09/2024	05/09/2024	06/11/2024	714.55
83158	S Ops-Tube For Vehicle #417	Paid by EFT #187		05/01/2024	05/09/2024	05/09/2024	06/11/2024	31.25
83188	S Ops-Seal For Vehicle #434	Paid by EFT #187		05/01/2024	05/09/2024	05/09/2024	06/11/2024	6.88
CM83062	S Ops-	Paid by EFT #187		05/01/2024	05/15/2024	05/15/2024	06/11/2024	(24.70)
	ReturnOfMotorAdjusterForVehicl #437,OrgInv#83062							,
83657	S Ops-Wire For Vehicle #417	Paid by EFT #187		05/13/2024	05/16/2024	05/16/2024	06/11/2024	30.49
	Vendor 3	134 - Via Carlita LLC	<b>DBA Hawk Ford of</b>	St Charles Total	S	Invoices	10	\$1,702.12
Vendor <b>1267</b>	- W. W. Grainger, Inc. DBA Grain	ger						
9101846344	S Ops-(3)FloorSqueegee, (5)ToiletPaperDisp,(3)BulldogCli	Paid by Check #1253	350	04/29/2024	05/16/2024	05/16/2024	06/11/2024	443.34
9116878282	S Ops-(2)200Pk Ear Plugs	Paid by Check #125:	350	05/13/2024	05/21/2024	05/21/2024	06/11/2024	50.74
Vender 1777	- Waste Management of Illinois,	Vendor <b>1267 - W. W</b>	. Grainger, Inc. DB			Invoices		\$494.08
425328820112	S Ops-6Yd Fel On Call @ LeRoy		264	12/05/2022	05/20/2024	05/20/2024	05/23/2024	42.00
	Oakes Shelter	•		12/05/2023	05/20/2024		05/23/2024	
004177427541	N Ops/S Ops-Refuse Pick Up Ap 2024	•		05/01/2024	05/20/2024	05/20/2024	05/23/2024	2,206.00
428417020115	S Ops-6Yd Fel On Call @ LeRoy Oakes Red Barn	Paid by Check #125	251	05/03/2024	05/09/2024	05/09/2024	05/20/2024	33.50

**S** by Sam Bosma on 05/28/2024 04:42:36 PM Page 17 of 28



G/L Date Range 05/01/24 - 05/31/24 Report By Department - Vendor - Invoice Summary Listing

Invoice Number	Invoice Description	Status	Held Reason	Invoice Date	Due Date	G/L Date	Received Date	Payment Date	Invoice Net Amount
428417220111	S Ops-6Yd Fel On Call @ LeRoy Oakes Shelter	Paid by Check #125	264	05/03/2024	05/20/2024	05/20/2024		05/23/2024	42.00
		Vendor 1777 - Waste	e Management of Il	linois, Inc. Total	S	Invoices	4	•	\$2,323.50
	55 - Welch Brothers, Inc								
3269845	S Ops-Grate	Paid by Check #125		04/24/2024	05/01/2024	05/01/2024		06/11/2024	170.00
Vanday 34	00 - William M. Knierim DBA Luke La		r <b>1655 - Welch Bro</b>	otners, Inc Total	S	Invoices	1		\$170.00
3319	S Ops-Service & Labor For	Paid by Check #125	252	04/26/2024	05/01/2024	05/01/2024		06/11/2024	495.00
3319	Pressure Tank @ Grunwald	Paid by Check #125.	333	04/20/2024	03/01/2024	03/01/2024		00/11/2024	495.00
3343	S Ops-Service & Labor @ Johnso Mound	on Paid by Check #125.	353	05/08/2024	05/21/2024	05/21/2024		06/11/2024	225.00
	Vendor <b>3400</b>	- William M. Knierim	DBA Luke Land We	ell & Pump Total	S	Invoices	2		\$720.00
		epartment 21-23 Ope	erations & Maintena	<b>ince,South</b> Total	S	Invoices	138		\$46,922.86
	t 21-24 Operations & Maintenance	,							
	27 - Airgas, Inc. DBA Airgas USA, LLO								
5507396089	N Ops/S Ops/TR-Acetylene, Argon, Oxygen, Hazmat	Paid by Check #125		04/30/2024	05/16/2024	05/16/2024		06/11/2024	436.11
V - 1 - 24	66 4174 616 7	Vendor 1027 - Airg	gas, Inc. DBA Airga	s USA, LLC Total	S	Invoices	1		\$436.11
	66 - Al Warren Oil Co. Inc.	Doid by FFT #102		05/12/2024	05/20/2024	05/20/2024		05/20/2024	1 076 02
W1652166	TR-(341)Gal Gas Delivered To Campton 5/9/24	Paid by EFT #183		05/13/2024	05/28/2024	05/28/2024		05/28/2024	1,076.02
W1652167	TR-(411.2)Gal Diesel Delivered T Campton 5/9/24	•	_	05/13/2024	05/28/2024	05/28/2024		05/28/2024	1,260.73
		Vendor	3466 - Al Warren (	<b>Dil Co. Inc.</b> Total	S	Invoices	2		\$2,336.75
	71 - Angel Water, Inc.	D-:-  b Ch  #125	220	05/12/2024	05/02/2024	05/02/2024		05/07/2024	200.00
014B	TR-Kedeka Water Conditioner Sv 05/24	•		05/13/2024	05/02/2024	05/02/2024		05/07/2024	200.00
\/d <b>2</b> E	OO ADC Character DDA Automore	Ven		Water, Inc. Total	S	Invoices	1		\$200.00
Vendor <b>35</b> : 478593565	30 - APC Stores Inc DBA Autowares TR-(4)Brake Cleaner	Paid by EFT #185	per	05/02/2024	05/09/2024	05/09/2024		06/11/2024	15.96
478593978	TR-Power Steering Gear For	Paid by EFT #185		05/02/2024	05/09/2024	05/09/2024		06/11/2024	623.20
170333370	Vehicle #105	raid by Err #105		03/10/2021	03/10/2021	03/10/2021		00/11/2021	023.20
478594237	TR-	Paid by EFT #185		05/16/2024	05/23/2024	05/23/2024		06/11/2024	(178.00)
	ReturnOfPowerSteeringGearCore	2,							
	OrgInv#478593978 Vendor <b>3530 - APC S</b>	Stores The DDA Autou	VANCE DRA Rummon	to Dummer Total	5	Invoices	3		\$461.16
Vender 22	Vendor 3530 - APC S O1 - Cedric Spring and Associates	Stores Inc DBA Autow	vares DBA Bumper	to bumper rotal	5	Invoices			\$401.10
635971	N Ops/S Ops/TR-(50) Safety	Paid by Check #1252	280	04/29/2024	05/16/2024	05/16/2024		06/11/2024	435.14
00007, 1	Orange T Shirts, PO#17400	raid by criticit # 125	200	0 1/23/2021	03/10/2021	03/10/2021		00/11/2021	100111
		Vendor <b>2201</b> -	Cedric Spring and	<b>Associates</b> Total	S	Invoices	1	•	\$435.14
	62 - Comcast Cable								
87712000400406	TR-Trades Shop Internet & Phon Svc 5/19/24-6/18/24	ne Paid by EFT #181		05/12/2024	05/20/2024	05/20/2024		05/23/2024	302.27
									\$302.27

**N** by Sam Bosma on 05/28/2024 04:42:36 PM Page 18 of 28



G/L Date Range 05/01/24 - 05/31/24 Report By Department - Vendor - Invoice Summary Listing

Invoice Num	nber Invoice Descr	iption	Status	Held Reason	Invoice Date	Due Date	G/L Date	Received Date	Payment Date	Invoice Net Amount
Vendor	1447 - Elburn Napa DI	BA Elburn/Hampsh	ire/North Aurora Napa	1						
973727		amp For TR#102	Paid by Check #125291		04/25/2024	05/03/2024	05/03/2024		06/11/2024	13.88
974728	TR-Plug For T		Paid by Check #125291		05/03/2024	05/07/2024	05/07/2024		06/11/2024	23.41
			Napa DBA Elburn/Hamı	pshire/North Auro	ora Napa Total	S	Invoices	5 2	2	\$37.29
	1699 - Jensen Environ	_								
J2412	TR-Breon Ho Testing, Proj		Paid by Check #125300		05/01/2024	05/21/2024	05/21/2024		06/11/2024	625.00
			1699 - Jensen Enviror	nmental Managen	nent Inc. Totals	S	Invoices	5 1	L	\$625.00
	1717 - M. Spinello & S									
164226	TR-(2)Lock C Duplicate Key		Paid by Check #125310		04/26/2024	05/09/2024	05/09/2024		06/11/2024	160.00
	4400 14 1 1 1 1		Vendor <b>1717 - M. Spin</b>	ello & Son Locksn	niths Inc Totals	S	Invoices	5 1	_	\$160.00
	1680 - Menards Batav	ıa	D-14 b Ch l. #125212		04/01/2024	05/22/2024	05/22/2024		06/11/2024	FC 0F
26162		cet,LaminateFlooring ,(2)PVCFaucet	Paid by Check #125312		04/01/2024	05/23/2024	05/23/2024		06/11/2024	56.95
27037	TR-(2)Paint,	ollerCvr,PaintersTape	Paid by Check #125312		04/17/2024	05/03/2024	05/03/2024		06/11/2024	134.07
27313	,		Paid by Check #125312		04/22/2024	05/03/2024	05/03/2024		06/11/2024	18.87
27520		Goop Cleaner	Paid by Check #125312		04/25/2024	05/03/2024	05/03/2024		06/11/2024	19.96
27581	TR-Water Sof Defense	tener, (4) Rust	Paid by Check #125312		04/26/2024	05/03/2024	05/03/2024		06/11/2024	505.53
27706	TR-Paint		Paid by Check #125312		04/29/2024	05/03/2024	05/03/2024		06/11/2024	39.96
28222	TR- PressureSwito assReducingA	:h,NailSet,Sharpie,Br :dapter	Paid by Check #125312		05/07/2024	05/07/2024	05/07/2024		06/11/2024	37.92
28280A		Tape, 2Pk Scissors	Paid by Check #125312		05/08/2024	05/07/2024	05/07/2024		06/11/2024	19.98
28792	TR-(3)Oil Dri,		Paid by Check #125312		05/16/2024	05/21/2024	05/21/2024		06/11/2024	29.86
28862A		ketSt,(2)FillVlv, Set,3PkPerformance	Paid by Check #125312		05/17/2024	05/23/2024	05/23/2024		06/11/2024	227.90
	OI V		Vendor	1680 - Menards	Batavia Total	S	Invoices	10	)	\$1,091.00
Vendor	1679 - Menards Carpe	ntersville								. ,
22926	_	Cover With Screw	Paid by Check #125313		05/22/2024	05/23/2024	05/23/2024		06/11/2024	3.74
			Vendor <b>1679</b>	- Menards Carper	ntersville Totals	S	Invoices	. 1	L	\$3.74
Vendor	1678 - Menards Elgin									
79420	TR-Plumbers	Putty	Paid by Check #125314		04/29/2024	05/09/2024	05/09/2024		06/11/2024	2.29
79541		Softener Supply Pipe, (2) Male	Paid by Check #125314		05/01/2024	05/07/2024	05/07/2024		06/11/2024	53.38
79567	TR-(2)Vinyl T	ubing	Paid by Check #125314		05/01/2024	05/07/2024	05/07/2024		06/11/2024	8.58

**N** by Sam Bosma on 05/28/2024 04:42:36 PM Page 19 of 28



G/L Date Range 05/01/24 - 05/31/24 Report By Department - Vendor - Invoice Summary Listing

Invoice Number	Invoice Description	Status	Held Reason	Invoice Date	Due Date	G/L Date	Received Date	Payment Date	Invoice Net Amount
79609	TR-(2)Insert Coupling, Hose Clamp, Water Poly Pipe	Paid by Check #125314	4	05/02/2024	05/07/2024	05/07/2024		06/11/2024	45.56
80046	TR-(15)Gutter Hanger W/ Screw	Paid by Check #125314	4	05/08/2024	05/16/2024	05/16/2024		06/11/2024	44.70
80142	TR-Performance Work Gloves, Mat	Paid by Check #125314	4	05/10/2024	05/16/2024	05/16/2024		06/11/2024	39.98
80910	TR-Rust Remover	Paid by Check #125314		05/21/2024	05/23/2024	05/23/2024		06/11/2024	4.99
		Ve	ndor <b>1678 - Men</b>	ards Elgin Totals	S	Invoices	5 7	,	\$199.48
Vendor <b>2587</b> -									
915334733760524	TR-Campton Shop Svc 4/12/24-5/14/24	Paid by Check #125262	2	05/14/2024	05/20/2024	05/20/2024		05/23/2024	95.71
			Vendor <b>2587 -</b>	Nicor Gas Totals	S	Invoices	1		\$95.71
	Priority Products, Inc.		_						
1003718	TR-(12)Brake Cleaner, (50)Butt Connector, (100)Flat Washer Allo	Paid by Check #12532	/	05/09/2024	05/16/2024	05/16/2024		06/11/2024	85.15
		Vendor 21	136 - Priority Prod	lucts, Inc. Totals	S	Invoices	. 1		\$85.15
	Responsive Radon Remediation								
24051638W040	TR-Install Sub Slab Mitigation System, PO#17413	Paid by Check #125330		05/22/2024	05/23/2024	05/23/2024		06/11/2024	2,405.00
		ndor <b>3574 - Responsi</b>	ve Radon Remedi	ation Inc. Totals	S	Invoices	1		\$2,405.00
	Rondo Enterprises Inc								
184197	TR-(2)Grease Seal For TR#103	Paid by Check #125333		04/22/2024	05/03/2024	05/03/2024		06/11/2024	12.98
184466	TR-(4)Electrical 7-Way Trailer End, (4)Axle Grease Seal	Paid by Check #125333		04/30/2024	05/09/2024	05/09/2024		06/11/2024	35.92
		Vendor 20	14 - Rondo Enter	prises Inc Totals	S	Invoices	5 2	<u>.</u>	\$48.90
	Steiner Electric Company								
S007567866001	TR-Rubber Splicing Tape, Skotch Kote Coating Brush Top	,		05/10/2024	05/16/2024	05/16/2024		06/11/2024	108.03
			- Steiner Electric	. ,		Invoices			\$108.03
	Sub-Dep	artment 21-24 Operat		•		Invoices			\$9,030.73
		Department 21 -	Operations & Ma	intenance Totals	S	Invoices	263	•	\$106,084.23
21 Operations & Ma	nintenance								
Department 31 - Na	tural Resources								
Sub-Department 3	1-31 Natural Resources, Restorat	tion							
Vendor <b>3466</b> -	Al Warren Oil Co. Inc.								
W1651272	NR-(394.9)Gal Gas Delivered To Brundige 5/6/24	Paid by EFT #173		05/08/2024	05/08/2024	05/08/2024		05/10/2024	1,258.93
W1651273	NR-(174)Gal Diesel Delivered To Brundige 5/6/24	Paid by EFT #173		05/08/2024	05/08/2024	05/08/2024		05/10/2024	541.23
	5	Vendor 3	466 - Al Warren O	il Co. Inc. Totals	S	Invoices	. 2		\$1,800.16
Vendor <b>3530 -</b>	APC Stores Inc DBA Autowares D	DBA Bumper to Bumpe	r						
	NR-Caliper For Vehicle #66	Paid by EFT #185		04/29/2024	05/01/2024	05/01/2024		06/11/2024	123.24

**S** by Sam Bosma on 05/28/2024 04:42:36 PM Page 20 of 28



G/L Date Range 05/01/24 - 05/31/24 Report By Department - Vendor - Invoice Summary Listing

Invoice Number	Invoice Description	Status	Held Reason	Invoice Date	Due Date	G/L Date	Received Date Payment D	ate Invoice Net Amount
478593378	NR-Return Of Caliper, Org Inv#478593351	Paid by EFT #185		04/30/2024	05/01/2024	05/01/2024	06/11/2024	` '
	Vendor <b>3530 - APC</b>	Stores Inc DBA Autowa	res DBA Bumper t	o Bumper Total:	S	Invoices	2	\$73.24
Vendor <b>1942</b>	- Arends Hogan Walker LLC DBA	AHW LLC						
11888828	NR-Parts & Labor For 2023 Joh Deere	n Paid by Check #12527	75	05/13/2024	05/23/2024	05/23/2024	06/11/2024	
	Vendo	or 1942 - Arends Hoga	n Walker LLC DBA	AHW LLC Totals	S	Invoices	1	\$1,630.40
Vendor <b>3572</b>	- Cellular Tracking Technologies	LLC						
B58E74340001	NR-Pay As You Go	Paid by Check #12528	31	04/25/2024	05/23/2024	05/23/2024	06/11/2024	
		Vendor 3572 - Cellula	r Tracking Techno	logies LLC Totals	S	Invoices	1	\$5.00
Vendor <b>2027</b>	- ComEd							
92343820000424	NR-NR Facility Svc 3/29/24- 4/29/24	Paid by Check #12523	37	04/29/2024	05/07/2024	05/07/2024	05/09/2024	
			Vendor 202	7 - ComEd Totals	S	Invoices	1	\$730.93
Vendor 2806	- Commercial Tire Services, Inc.							
9980005662	NR-Tire For Vehicle #67, (4)Endurance Tire For TR#42	Paid by Check #12528	37	05/02/2024	05/23/2024	05/23/2024	06/11/2024	791.06
	. ,	Vendor 2806 - Co	mmercial Tire Ser	vices, Inc. Totals	S	Invoices	1	\$791.06
Vendor <b>1180</b>	- Culligan Tri City Soft Water Ser	vices, Inc						
29370	NR- MillCreekHESulferCleer&RntlRev seOsmosisSvc5/1/24-5/31/24	Paid by EFT #172 er		05/01/2024	05/07/2024	05/07/2024	05/09/2024	106.00
	Vendo	r 1180 - Culligan Tri C	City Soft Water Sei	vices, Inc Totals	S	Invoices	1	\$106.00
Vendor <b>1187</b>	- Dekane Equipment Corporation	_	•	•				
RA55256	NR-Labor To Test Spark Plug	Paid by Check #12528	38	03/27/2024	05/01/2024	05/01/2024	06/11/2024	1 65.00
	, ,	Vendor <b>1187 - Dek</b>		prporation Totals	S	Invoices		\$65.00
Vendor <b>2847</b>	- Dri Bar Ace LLC DBA Sugar Grov			•				•
161791	NR-(3)Steel Stik, Super Glue	Paid by Check #12529	90	04/30/2024	05/09/2024	05/09/2024	06/11/2024	37.56
		ndor 2847 - Dri Bar Ad	e LLC DBA Sugar	Grove Ave Totals	S	Invoices	1	\$37.56
Vendor <b>1447</b>	- Elburn Napa DBA Elburn/Hamp	shire/North Aurora Na	pa					·
972759	NR-Switch Rocker	Paid by Check #12529		04/17/2024	05/01/2024	05/01/2024	06/11/2024	17.39
975348	NR-(10)80W90	Paid by Check #12529		05/09/2024	05/09/2024	05/09/2024	06/11/2024	
	Vendor 1447 - Elburi	n Napa DBA Elburn/Ha				Invoices		\$72.29
Vendor <b>1895</b>			. ,					·
9910	NR- BrushThinning@BigRock,PO#20	Paid by Check #12522	23	01/31/2024	05/01/2024	05/01/2024	05/02/2024	20,750.00
	3-12,Res#2976,Proj#21003A	_						
9911	NR-	Paid by Check #12522	23	01/31/2024	05/01/2024	05/01/2024	05/02/2024	1 29,700.00
	BrushThinning@BigRock,PO#20 3-12,Res#2976,Proj#21003A	2						
10038	NR-FabyanManagement,PO#20 -04,Res#2965,Proj#21007A	23 Paid by Check #12523	35	04/30/2024	05/08/2024	05/08/2024	05/09/2024	1,600.00
	·		Vendor <b>1895 - E</b>	NCAP Inc Totals	S	Invoices	3	\$52,050.00
\/	- Havlicek Ace Hardware, LLC DB	A Geneva Ace Hardwai	re					•

**N** by Sam Bosma on 05/28/2024 04:42:36 PM Page 21 of 28



G/L Date Range 05/01/24 - 05/31/24 Report By Department - Vendor - Invoice Summary Listing

Invoice Number	Invoice Description	Status	Held Reason	Invoice Date	Due Date	G/L Date	Received Date Payment Date	Invoice Net Amount
1070141	NR-Control Hose, (2) Hose	Paid by Check #125296	i	04/22/2024	05/01/2024	05/01/2024	06/11/2024	90.87
1072601	Flexogen NR-Rope	Paid by Check #125296	•	05/07/2024	05/09/2024	05/09/2024	06/11/2024	8.99
107 2001	Vendor 1019 - Havlice					Invoices		\$99.86
Vendor <b>3180</b> ·	- Konica Minolta Business Solution	s USA Inc.						
293518410	NR-Usage 4/1/24-4/30/24	Paid by Check #125305	;	04/30/2024	05/07/2024	05/07/2024	06/11/2024	91.32
		180 - Konica Minolta B	usiness Solutions	USA Inc. Totals	S	Invoices	1	\$91.32
Vendor <b>1680</b> ·	- Menards Batavia							
24052	NR-(2)Chain Link Fence Terminal Post, (2)Terminal Cap	•		02/20/2024	05/09/2024	05/09/2024	06/11/2024	135.96
25614	NR-(6) Lumber, Construction Screw	Paid by Check #125312		03/21/2024	05/01/2024	05/01/2024	06/11/2024	122.00
26763	NR-WallHydrant,CopperPipe, (3)PipeInsulation,BallValve	Paid by Check #125312		04/12/2024	05/01/2024	05/01/2024	06/11/2024	186.79
27055	NR-(5)MarkingFlag,GrassSeed, (4)DoorStopWedge, (2)50CtLintRoller	Paid by Check #125312	!	04/17/2024	05/01/2024	05/01/2024	06/11/2024	83.74
28157	NR-(50)Garden Stake, Sunscreen, Hand Soap, Dish Soap	Paid by Check #125312		05/06/2024	05/09/2024	05/09/2024	06/11/2024	70.99
28299	NR- MattressTopper,Lysol,Febreze,Air WickScents,(2)ScentWarmer	Paid by Check #125312	!	05/08/2024	05/09/2024	05/09/2024	06/11/2024	160.30
29078	NR-(2)Sealant	Paid by Check #125312	!	05/21/2024	05/23/2024	05/23/2024	06/11/2024	15.98
		Vendo	r <b>1680 - Menar</b> o	<b>Is Batavia</b> Totals	S	Invoices	7	\$775.76
Vendor <b>3489</b> ·	- Midwest Biological Survey, LLC.							
37	NR-2024 2 Day NE Indiana Graminoid Workshop	Paid by Check #125316		05/20/2024	05/23/2024	05/23/2024	06/11/2024	345.00
		Vendor 3489 - Midw	est Biological Su	rvey, LLC. Totals	S	Invoices	1	\$345.00
Vendor <b>2587</b> ·								
304270100010524	NR-Aurora West Shop Svc 4/9/24-5/9/24	- Paid by Check #125262		05/09/2024	05/20/2024	05/20/2024	05/23/2024	52.26
			Vendor <b>2587 -</b>	Nicor Gas Totals	S	Invoices	1	\$52.26
	Nutrien AG Solutions, Inc.			/ /				
53993433	NR-(10)2.5 Gal Containers Herbicide, PO# 17402	Paid by Check #125322	<u>.</u>	04/30/2024	05/07/2024	05/07/2024	06/11/2024	1,900.00
	Herbicide, PO# 17402	Vendor <b>1921 -</b>	Nutrien AG Solut	tions, Inc. Totals	S	Invoices	1	\$1,900.00
Vendor <b>3461</b> ·	- Pizzo & Associates, Ltd.					211101000	-	4-7500.00
37182	NR- Clearing@Hampshire,PO#2024-	Paid by Check #125224	+	04/22/2024	05/01/2024	05/01/2024	05/02/2024	64,300.00
	14,Res#3038,Proj#21008A	Vandar 246	1 - Dizzo & Associ	inter Ltd. Totale	6	Invoices	1	\$64,300.00
Vendor <b>2014</b> .	- Rondo Enterprises Inc	venuoi <b>340</b> .	1 - Pizzo & Assoc	iaces, Etu. 10ldis	5	Trivoices	1	φυ <del>τ</del> ,300.00
184561	NR-Wheel Zinc, (4)Rubber Plug TR#45	Paid by Check #125333	i .	05/03/2024	05/16/2024	05/16/2024	06/11/2024	23.95

by Sam Bosma on 05/28/2024 04:42:36 PM Page 22 of 28



G/L Date Range 05/01/24 - 05/31/24 Report By Department - Vendor - Invoice Summary Listing

Invoice Number	Invoice Description	Status	Held Reason	Invoice Date	Due Date	G/L Date	Received Date Par	ayment Date	Invoice Net Amount
			014 - Rondo Enterpris	ses Inc Total:	S	Invoices	1	•	\$23.95
	- Stantec Consulting Services Inc								
2225962	NR- (3)YrVegMaint@BowesCreek,PO 2023-35,Res#2910	Paid by Check #12522 #	25	04/26/2024	05/01/2024	05/01/2024	05,	5/02/2024	9,189.00
Vandar 2106		Vendor 2496 - Star	ntec Consulting Servi	ces Inc Totals	S	Invoices	1	•	\$9,189.00
20240080	- Walnut Creek Nursery, Inc. NR-(500) Native Plants, PO#17346	Paid by Check #12535	51	05/06/2024	05/07/2024	05/07/2024	06,	5/11/2024	9,200.00
			Walnut Creek Nurse	ry, Inc. Totals	S	Invoices	1	•	\$9,200.00
Vendor <b>1777</b>	- Waste Management of Illinois, I	Inc.							
128353220117	NR-(2)6Yd Fel On Call, 4yd Fel Rcy On Call @ Mill Creek	Paid by Check #12524	41	05/03/2024	05/08/2024	05/08/2024	05,	5/10/2024	126.00
	,	Vendor 1777 - Waste N	Management of Illino	ois, Inc. Totals	S	Invoices	1	•	\$126.00
	- WM Horn Structural Steel Co								
7318	NR-Aluminum Tube Weldments	Paid by Check #12535		04/26/2024	05/07/2024	05/07/2024		5/11/2024	300.00
			WM Horn Structural S			Invoices	<del>=</del>		\$300.00
	Sub	-Department 31-31 Nat	,			Invoices			\$143,764.79
					S	Invoices	35		\$143,764.79
Department 35 - P	Planning & Acquisition		nent 31 - Natural Res	ources rotals					
Sub-Department				04/22/2024	05/21/2024	05/21/2024	06,	5/11/2024	2,692.25
Department 35 - P Sub-Department Vendor 3446	Planning & Acquisition 35-35 Planning & Acquisition,Pla - HOLCIM - MAMR, Inc.	nning Paid by Check #12529	97	04/22/2024	05/21/2024	. ,		5/11/2024	
Department 35 - P Sub-Department Vendor 3446 719409742	Planning & Acquisition 35-35 Planning & Acquisition,Pla - HOLCIM - MAMR, Inc. PL-(138.35)Tons Base Stone, Proj#31007A	nning Paid by Check #12529		04/22/2024	05/21/2024	05/21/2024 Invoices		5/11/2024	2,692.25 \$2,692.25
Department 35 - P Sub-Department Vendor 3446 719409742	Planning & Acquisition 35-35 Planning & Acquisition,Pla - HOLCIM - MAMR, Inc. PL-(138.35)Tons Base Stone,	nning Paid by Check #12529	97 8446 - HOLCIM - MAM	04/22/2024	05/21/2024	. ,	1	5/11/2024 - 5/24/2024	\$2,692.25 827.75
Department 35 - P Sub-Department Vendor 3446 9 719409742  Vendor 3338 9 174821	Planning & Acquisition 35-35 Planning & Acquisition,Pla - HOLCIM - MAMR, Inc. PL-(138.35)Tons Base Stone, Proj#31007A  - HR Green, Inc. PL-ProfSvcs3/23/24- 4/19/24,PO#2024- 21,Res#3063,Proj#31006A	Paid by Check #12529  Vendor 3  Paid by Check #12526	97 8446 - HOLCIM - MAM	04/22/2024 <b>1R, Inc.</b> Total: 05/13/2024	05/21/2024 s 05/22/2024	Invoices	1 05,	•	\$2,692.25
Department 35 - P Sub-Department Vendor 3446 719409742  Vendor 3338	Planning & Acquisition 35-35 Planning & Acquisition,Pla - HOLCIM - MAMR, Inc. PL-(138.35)Tons Base Stone, Proj#31007A - HR Green, Inc. PL-ProfSvcs3/23/24- 4/19/24,PO#2024-	Paid by Check #12529  Vendor 3  Paid by Check #12526	97 8 <b>446 - HOLCIM - MAM</b> 55	04/22/2024 <b>1R, Inc.</b> Total: 05/13/2024	05/21/2024 s 05/22/2024	Invoices 05/22/2024	1 05,	•	\$2,692.25 827.75
Department 35 - P Sub-Department Vendor 3446 719409742  Vendor 3338 174821  Vendor 1345	Planning & Acquisition 35-35 Planning & Acquisition,Pla 1 - HOLCIM - MAMR, Inc. PL-(138.35)Tons Base Stone, Proj#31007A  1 - HR Green, Inc. PL-ProfSvcs3/23/24- 4/19/24,PO#2024- 21,Res#3063,Proj#31006A  1 - JP Morgan Chase Bank Masterca All Departments-Credit Card Charges April	Paid by Check #12529  Vendor 3  Paid by Check #12526	97 8 <b>446 - HOLCIM - MAM</b> 55 endor <b>3338 - HR Gree</b>	04/22/2024 <b>1R, Inc.</b> Total: 05/13/2024	05/21/2024 s 05/22/2024	Invoices 05/22/2024	1 05,	•	\$2,692.25 827.75
Department 35 - P Sub-Department Vendor 3446 719409742  Vendor 3338 74821  Vendor 1345	Planning & Acquisition 35-35 Planning & Acquisition,Pla 3- HOLCIM - MAMR, Inc. PL-(138.35)Tons Base Stone, Proj#31007A  - HR Green, Inc. PL-ProfSvcs3/23/24- 4/19/24,PO#2024- 21,Res#3063,Proj#31006A  - JP Morgan Chase Bank Masterca All Departments-Credit Card Charges April 2024,Proj#31014Ad	Paid by Check #12529  Vendor 3  Paid by Check #12526  Ve	97 8 <b>446 - HOLCIM - MAM</b> 55 endor <b>3338 - HR Gree</b>	04/22/2024  1R, Inc. Total: 05/13/2024  en, Inc. Total: 04/26/2024	05/21/2024 s 05/22/2024 s 05/22/2024	Invoices 05/22/2024 Invoices	1 05,	5/24/2024	\$2,692.25 827.75 \$827.75
Department 35 - P Sub-Department Vendor 3446 - 19409742  Vendor 3338 - 19409742  Vendor 3338 - 19409742  Vendor 3446 - 19409742	Planning & Acquisition 35-35 Planning & Acquisition,Pla 3- HOLCIM - MAMR, Inc. PL-(138.35)Tons Base Stone, Proj#31007A  - HR Green, Inc. PL-ProfSvcs3/23/24- 4/19/24,PO#2024- 21,Res#3063,Proj#31006A  - JP Morgan Chase Bank Masterca All Departments-Credit Card Charges April 2024,Proj#31014Ad	Paid by Check #12529  Vendor 3  Paid by Check #12526  Vendor 4  Paid by Check #12526	97 8 <b>446 - HOLCIM - MAM</b> 55 endor <b>3338 - HR Gree</b>	04/22/2024  1R, Inc. Total: 05/13/2024  en, Inc. Total: 04/26/2024	05/21/2024 s 05/22/2024 s 05/22/2024	Invoices 05/22/2024 Invoices 05/22/2024	1 05,	5/24/2024	\$2,692.25 827.75 \$827.75 10,116.31
Department 35 - P Sub-Department Vendor 3446 - 1719409742  Vendor 3338 - 174821  Vendor 1345 - 181280424	Planning & Acquisition 35-35 Planning & Acquisition,Pla 1 - HOLCIM - MAMR, Inc. PL-(138.35)Tons Base Stone, Proj#31007A  1 - HR Green, Inc. PL-ProfSvcs3/23/24- 4/19/24,PO#2024- 21,Res#3063,Proj#31006A  1 - JP Morgan Chase Bank Masterca All Departments-Credit Card Charges April 2024,Proj#31014Ad	Paid by Check #12529  Vendor 3  Paid by Check #12526  Veard  Paid by EFT #182  Vendor 1345 - JP More	97 8446 - HOLCIM - MAM 55 endor 3338 - HR Gree rgan Chase Bank Mast	04/22/2024  1R, Inc. Total: 05/13/2024  en, Inc. Total: 04/26/2024	05/21/2024 s 05/22/2024 s 05/22/2024	Invoices 05/22/2024 Invoices 05/22/2024	1 05,	5/24/2024	\$2,692.25 827.75 \$827.75 10,116.31
Department Sub-Department Vendor 3446 (719409742)  Vendor 3338 (7194821)  Vendor 1345 (7194824)  Vendor 1346 (7194824)	Planning & Acquisition 35-35 Planning & Acquisition,Planting Pl-(138.35)Tons Base Stone, Proj#31007A  - HR Green, Inc. PL-ProfSvcs3/23/24- 4/19/24,PO#2024- 21,Res#3063,Proj#31006A  - JP Morgan Chase Bank Masteron All Departments-Credit Card Charges April 2024,Proj#31014Ad  - Kane County Treasurer PL-2023 1st Installment Property	Paid by Check #12529  Vendor 3  Paid by Check #12526  Ve  ard  Paid by EFT #182  Vendor 1345 - JP More  y Edit	97 8446 - HOLCIM - MAM 55 endor 3338 - HR Gree rgan Chase Bank Mast	04/22/2024  1R, Inc. Total: 05/13/2024  en, Inc. Total: 04/26/2024  tercard Total: 05/28/2024	05/21/2024 S 05/22/2024 S 05/22/2024 S 05/28/2024	Invoices 05/22/2024 Invoices 05/22/2024 Invoices	1 05, 1 05,	5/24/2024	\$2,692.25 827.75 \$827.75 10,116.31 \$10,116.31

**N** by Sam Bosma on 05/28/2024 04:42:36 PM Page 23 of 28



G/L Date Range 05/01/24 - 05/31/24 Report By Department - Vendor - Invoice Summary Listing

1661	Invoice Description	Status	Held Reason	Invoice Date	Due Date	G/L Date	Received Date	Payment Date	Invoice Net Amount
1664	PL-Topographic Survey, PO#17373	Paid by Check #125334		05/07/2024	05/21/2024	05/21/2024		06/11/2024	6,860.00
		ıdy Phillip Dixon DBA R	egional Land Se	vices, LLC Total	S	Invoice	S :	1	\$6,860.00
	SmithGroup, Inc.								
0177622	PL-ProfSvcs1/27/24- 2/23/24,PO#2024- 10,Res#3037,Proj#31005A	Paid by Check #125266		03/25/2024	05/22/2024	05/22/2024		05/24/2024	14,291.27
	10,1103,13037,1103,131003,11	Vendo	3507 - Smith@	iroup, Inc. Total	S	Invoice	S :	1	\$14,291.27
Vendor <b>2106</b> -	Zach Tegge								
020124	PL-CLARB CRH Annual Renewal Fee Reimbursement	Paid by Check #125341		02/01/2024	05/03/2024	05/03/2024		06/11/2024	210.00
			Vendor <b>2106 - Z</b>	ach Tegge Total	S	Invoice	S	1	\$210.00
	V3 Companies, Ltd DBA V3 Wetl								
000000424069	PL-Muirhead5YrMgmnt,PO#2024 05,Res#3028,Proj#51003A	,		05/07/2024	05/22/2024	05/22/2024		05/24/2024	42,068.00
424701	PL-ProfSvcs3/31/24- 4/27/24,PO#2020- 45,Res#2787,Proj#30321A	Paid by Check #125267		05/09/2024	05/22/2024	05/22/2024		05/24/2024	2,337.50
		Companies, Ltd DBA V	3 Wetland Resto	ration LLC Total	S	Invoice	s	2	\$44,405.50
		epartment 35-35 Plann				Invoice		9	\$94,997.47
			35 - Planning & A			Invoice		9	\$94,997.47
35 Planning & Acqu	uisition								
Department 41 - Co Sub-Department 4	ommunity Affrs & Edu 41-41 Community Affrs & Edu,Co	mmunity Affairs		-					
Department 41 - Co	ommunity Affrs & Edu 41-41 Community Affrs & Edu,Co AT & T Comm Aff-Brewster Creek Main	mmunity Affairs Paid by Check #125236		04/28/2024	05/07/2024	05/07/2024		05/09/2024	147.07
Department 41 - Co Sub-Department 4 Vendor 1919 -	ommunity Affrs & Edu 41-41 Community Affrs & Edu,Co AT & T	•			, ,	, ,		, ,	
Department 41 - Co Sub-Department 4 Vendor 1919 - 8476958033040524	ommunity Affrs & Edu 41-41 Community Affrs & Edu,Co AT & T Comm Aff-Brewster Creek Main Phone/Elevator Svc 4/28/24- 5/27/24	•		04/28/2024 .9 - AT & T Total	, ,	05/07/2024 Invoice	S	05/09/2024 1	147.07 \$147.07
Department 41 - Co Sub-Department 4 Vendor 1919 - 8476958033040524	ommunity Affrs & Edu 41-41 Community Affrs & Edu,Co AT & T  Comm Aff-Brewster Creek Main Phone/Elevator Svc 4/28/24- 5/27/24  Cougars Baseball Partnership Comm Aff-Season Ticket &	•	Vendor <b>19</b> 1		, ,	, ,	S :	, ,	
Department 41 - Co Sub-Department 4 Vendor 1919 - 8476958033040524	ommunity Affrs & Edu 41-41 Community Affrs & Edu,Co AT & T Comm Aff-Brewster Creek Main Phone/Elevator Svc 4/28/24- 5/27/24  Cougars Baseball Partnership	Paid by Check #125236  Paid by Check #125222	Vendor <b>19</b> 1	.9 - AT & T Total	05/01/2024	Invoice: 05/01/2024		05/02/2024	\$147.07 2,496.00
Department 41 - Co Sub-Department 4 Vendor 1919 - 8476958033040524 Vendor 1357 - SO4799	ommunity Affrs & Edu 41-41 Community Affrs & Edu,Co AT & T  Comm Aff-Brewster Creek Main Phone/Elevator Svc 4/28/24- 5/27/24  Cougars Baseball Partnership Comm Aff-Season Ticket & Parking Pass	Paid by Check #125222  Paid by Check #125222  Vendor 1357 - Co	Vendor <b>19</b> 1	.9 - AT & T Total	05/01/2024	Invoice:		1	\$147.07
Department 41 - Co Sub-Department 4 Vendor 1919 - 8476958033040524 Vendor 1357 - SO4799	ommunity Affrs & Edu 41-41 Community Affrs & Edu,Co AT & T  Comm Aff-Brewster Creek Main Phone/Elevator Svc 4/28/24- 5/27/24  Cougars Baseball Partnership Comm Aff-Season Ticket & Parking Pass  Culligan Tri City Soft Water Serv Comm Aff-Brewster Creek Medalist Softener Svc 5/1/24-	Paid by Check #125222  Paid by Check #125222  Vendor 1357 - Co	Vendor <b>19</b> 1	.9 - AT & T Total	05/01/2024	Invoice: 05/01/2024		05/02/2024	\$147.07 2,496.00
Department 41 - Co Sub-Department 4 Vendor 1919 - 8476958033040524 Vendor 1357 - SO4799 Vendor 1180 -	community Affrs & Edu 41-41 Community Affrs & Edu,Co AT & T  Comm Aff-Brewster Creek Main Phone/Elevator Svc 4/28/24- 5/27/24  Cougars Baseball Partnership Comm Aff-Season Ticket & Parking Pass  Culligan Tri City Soft Water Serv Comm Aff-Brewster Creek Medalist Softener Svc 5/1/24- 5/31/24	Paid by Check #125236  Paid by Check #125222  Vendor 1357 - Corices, Inc	Vendor 191	04/30/2024 artnership Total 05/01/2024	05/01/2024 S 05/08/2024	Invoice:	s :	1 05/02/2024 1	\$147.07 2,496.00 \$2,496.00
Department 41 - Co Sub-Department 4 Vendor 1919 - 8476958033040524 Vendor 1357 - SO4799 Vendor 1180 - 29337	ommunity Affrs & Edu 41-41 Community Affrs & Edu,Co AT & T  Comm Aff-Brewster Creek Main Phone/Elevator Svc 4/28/24- 5/27/24  Cougars Baseball Partnership Comm Aff-Season Ticket & Parking Pass  Culligan Tri City Soft Water Serv Comm Aff-Brewster Creek Medalist Softener Svc 5/1/24- 5/31/24  Vendor  Greater Aurora Chamber of Com	Paid by Check #125236  Paid by Check #125222  Vendor 1357 - Conices, Inc  Paid by EFT #174  1180 - Culligan Tri Cir	Vendor 191	04/30/2024 artnership Total 05/01/2024	05/01/2024 S 05/08/2024	Invoice: 05/01/2024 Invoice: 05/08/2024	s :	1 05/02/2024 1 05/10/2024	\$147.07 2,496.00 \$2,496.00 30.00
Department 41 - Co Sub-Department 4 Vendor 1919 - 8476958033040524 Vendor 1357 - SO4799 Vendor 1180 - 29337	ommunity Affrs & Edu 41-41 Community Affrs & Edu,Co AT & T  Comm Aff-Brewster Creek Main Phone/Elevator Svc 4/28/24- 5/27/24  Cougars Baseball Partnership Comm Aff-Season Ticket & Parking Pass  Culligan Tri City Soft Water Serv Comm Aff-Brewster Creek Medalist Softener Svc 5/1/24- 5/31/24  Vendor	Paid by Check #125236  Paid by Check #125222  Vendor 1357 - Conices, Inc  Paid by EFT #174  1180 - Culligan Tri Cir	Vendor 191 ugars Baseball P	04/30/2024 artnership Total 05/01/2024	05/01/2024 S 05/08/2024	Invoice: 05/01/2024 Invoice: 05/08/2024	s :	1 05/02/2024 1 05/10/2024	\$147.07 2,496.00 \$2,496.00 30.00

by Sam Bosma on 05/28/2024 04:42:36 PM Page 24 of 28



G/L Date Range 05/01/24 - 05/31/24 Report By Department - Vendor - Invoice Summary Listing

Invoice Number	Invoice Description	Status	Held Reason	Invoice Date	Due Date	G/L Date	Received Date	Payment Date	Invoice Net Amount
	Brittany Kovach								
040324	Comm Aff-Mileage	Paid by Check #125306		04/03/2024	05/21/2024	05/21/2024		06/11/2024	103.45
	Reimbursement 4/3/24-4/27/24	Vendo	or <b>2871 - Britta</b> ı	ny Kovach Total	S	Invoices	5	1	\$103.45
Vendor <b>3521</b> -	Lauren Swanson	7 31134	02	, 1101010111101011		2		-	Ψ200.10
040324	Comm Aff-Mileage Reimbursement 4/3/24-4/27/24	Paid by Check #125308		04/03/2024	05/09/2024	05/09/2024		06/11/2024	91.66
	, , , , ,	Vendo	r <b>3521 - Laure</b> n	Swanson Total	S	Invoices	5	1	\$91.66
	Laurie Metanchuk								
012524	Comm Aff-Mileage Reimbursement 1/25/24-1/27/24	Paid by Check #125315		01/25/2024	05/07/2024	05/07/2024		06/11/2024	41.00
		Vendor	1718 - Laurie M	letanchuk Total	S	Invoices	5	1	\$41.00
Vendor <b>2587</b> -		D.: II. Cl. I #425224		04/25/2024	05/02/2024	05/02/2024		05/07/2024	150.00
842174377000424	Comm Aff-Brewster Creek Lodge Svc 3/27/24-4/25/24	Paid by Check #125234		04/25/2024	05/02/2024	05/02/2024		05/07/2024	150.80
			Vendor <b>2587 -</b>	Nicor Gas Total	S	Invoices	5	1	\$150.80
Vendor <b>3450 -</b> 361692819001	ODP Business Solutions, LLC Comm Aff-Laminate Pouch,10 Pk	Paid by Check #125323		04/22/2024	05/07/2024	05/07/2024		06/11/2024	76.69
	Post It, Tape, Proj#100	Vendor <b>3450 - O</b>	NP Rusiness Solu	tions IIC Total	c	Invoices		1	\$76.69
Vendor <b>1074 -</b>	Service Sanitation Inc	Vendor 3430 - OL	or busilless solu	cions, LLC Total	5	Tilvoices		L	\$70.03
8792802	Comm Aff- (2)HandicapRestroom,Handwash! tationForEarthDay2024	Paid by Check #125335		04/22/2024	05/07/2024	05/07/2024		06/11/2024	642.00
	adom or Earth Day 202 1	Vendor 10	74 - Service Sani	tation Inc Total	S	Invoices	5	1	\$642.00
Vendor 2780 -	TPM Graphics Inc								
96930	Comm Aff-(5300)Summer 2024 Treeline Newsletter	Paid by Check #125344		04/26/2024	05/07/2024	05/07/2024		06/11/2024	4,860.00
		Vendor	2780 - TPM Gra	aphics Inc Total	S	Invoices	5	1	\$4,860.00
Vendor Claire I									
051824	Security Deposit Return For Even  @ Brewster 5/18/24	t Paid by Check #125268		05/18/2024	05/23/2024	05/23/2024		05/24/2024	200.00
	@ Diewstei 3/10/24		Vendor <b>Clair</b>	e Madison Total	S	Invoices	5	1	\$200.00
	Sub-Department	41-41 Community Affrs				Invoices			\$9,368.67
	1-42 Community Affrs & Edu, Na		•	•					
Vendor <b>1029 -</b>	Alarm Detection Systems Inc								
452391067	Nat Ed-Quarterly Alarm Charges @ Creekbend Svc 05/24-07/24	Paid by EFT #171		04/07/2024	05/02/2024	05/02/2024		05/07/2024	1,168.47
		Vendor <b>1029 - Ala</b>	rm Detection Sy	stems Inc Total	S	Invoices	5	1	\$1,168.47
Vendor <b>3518</b> -		<b>-</b>							
041124	Nat Ed-Mileage Reimbursement 4/11/24-5/2/24	Paid by Check #125274		04/11/2024	05/24/2024	05/24/2024		06/11/2024	225.12
		V	endor <b>3518 - Ar</b>	nber Ross Total	S	Invoices	5	1	\$225.12
Vendor <b>1919 -</b>	AT & T								

by Sam Bosma on 05/28/2024 04:42:36 PM Page 25 of 28



G/L Date Range 05/01/24 - 05/31/24 Report By Department - Vendor - Invoice Summary Listing

nvoice Number	Invoice Description	Status	Held Reason	Invoice Date	Due Date	G/L Date	Received Date Payment Date	Invoice Net Amount
5305131702040524	Nat Ed-Creek Bend Elevator & Alarm System Svc 4/25/24- 5/24/24	Paid by Check #125236		04/25/2024	05/07/2024	05/07/2024	05/09/2024	148.31
			Vendor <b>191</b>	9 - AT & T Totals	S	Invoices	1	\$148.31
	ulligan Tri City Soft Water Servi							
9347	Nat Ed-CreekBendHESoftener (2)HESulferCleerSvc5/1/24- 5/31/24	Paid by EFT #174		05/01/2024	05/08/2024	05/08/2024	05/10/2024	262.00
	Vendor	1180 - Culligan Tri Cit	y Soft Water Ser	vices, Inc Totals	S	Invoices	1	\$262.00
	onica Minolta Business Solution							
009916428	Nat Ed/Police-Usage 4/1/24- 4/30/24	Paid by Check #125305		04/30/2024	05/07/2024	05/07/2024	06/11/2024	127.43
V. I. 2004 P		180 - Konica Minolta Bi	usiness Solutions	USA Inc. Totals	S	Invoices	1	\$127.43
vendor <b>2664 - B</b> 40324	arbara McKittrick	Daid by Charle #12E211		04/03/2024	05/07/2024	05/07/2024	06/11/2024	111.22
40324	Nat Ed-Mileage Reimbursement 4/3/24-4/25/24	Paid by Check #125311		04/03/2024	05/07/2024	05/07/2024	06/11/2024	111.22
	1/3/21 1/23/21	Vendor	2664 - Barbara N	<b>4cKittrick</b> Totals	S	Invoices	1	\$111.22
Vendor 1680 - M	lenards Batavia							·
7183	Nat Ed-LED White Plug-In Under Cabinet Tube Light	Paid by Check #125312		04/19/2024	05/01/2024	05/01/2024	06/11/2024	14.99
	-	Vendo	r 1680 - Menard	<b>Is Batavia</b> Totals	S	Invoices	1	\$14.99
Vendor 1678 - M	5							
8949	S Ops/Nat Ed-(3)Light Bulb, Rebar Ground Clamp	Paid by Check #125314		04/22/2024	05/09/2024	05/09/2024	06/11/2024	26.83
		Ven	dor <b>1678 - Men</b>	ards Elgin Totals	S	Invoices	1	\$26.83
Vendor <b>2587 - N</b>		D :		04/24/2024	05 (02 (2024	05/02/2024	05/07/2024	100.00
95311185260424	Nat Ed-Creek Bend Nature Center Svc 3/26/24-4/24/24	Paid by Check #125234		04/24/2024	05/02/2024	05/02/2024	05/07/2024	180.03
	340 3/20/24 4/24/24		Vendor <b>2587</b> -	Nicor Gas Totals	S	Invoices	1	\$180.03
Vendor <b>3472 - R</b>	ockingDHoldingDBAVanguardC	leaning Systems Chicag	30					,
32825	Nat Ed-Creek Bend Nature Center Cleaning Svc 5/1/24-5/31/24	Paid by Check #125331		05/01/2024	05/07/2024	05/07/2024	06/11/2024	700.00
	Vendor 3472 - Rocking	<b>DHolding DBAV anguard</b>	<b>Cleaning System</b>	s Chicago Totals	S	Invoices	1	\$700.00
Vendor Trish Gib	bons							
42924	Refund For "A River Runs Through It" Summer Camp Cancellation	Paid by Check #125227		04/29/2024	05/01/2024	05/01/2024	05/02/2024	149.00
			Vendor Trisl	n Gibbons Totals	S	Invoices	1	\$149.00
	Sub-Department	41-42 Community Aff	rs & Edu, Nature I	Education Totals	S	Invoices	11	\$3,113.40

Department 51 - Public Safety

41 Community Affrs & Edu

**b**y Sam Bosma on 05/28/2024 04:42:36 PM Page 26 of 28



G/L Date Range 05/01/24 - 05/31/24 Report By Department - Vendor - Invoice Summary Listing

Invoice Number	Invoice Description	Status	Held Reason	Invoice Date	Due Date	G/L Date	Received Date	Payment Date	Invoice Net Amount
·	51-51 Public Safety, Police								
Vendor <b>1919</b>									
6302321492040524	Fin/Police- HQFax,PoliceFax,CallBoxSvc4/19/ 24-5/18/24	Paid by Check #125230		04/19/2024	05/02/2024	05/02/2024		05/07/2024	91.44
	24-3/10/24		Vendor <b>1919</b>	- AT & T Totals	S	Invoices	s 1	1	\$91.44
Vendor <b>2967</b>	- City of St Charles								
IN11658	Police-Shooting Range Fee 05/24-04/25	- Paid by Check #125283		04/19/2024	05/03/2024	05/03/2024		06/11/2024	600.00
		Vendor	2967 - City of S	t Charles Totals	S	Invoices	s 1	1	\$600.00
	- Fuller's Car Wash of Geneva								
040424	Police-Car Washes Svc 4/4/24- 4/25/24	Paid by Check #125292		04/04/2024	05/07/2024	05/07/2024		06/11/2024	126.00
			uller's Car Wash o	f Geneva Totals	S	Invoices	S 1	1	\$126.00
	- Havlicek Ace Hardware, LLC DBA								
1074951	Police-16Pk AA Battery	Paid by Check #125296		05/20/2024	05/21/2024	05/21/2024		06/11/2024	17.99
		ek Ace Hardware, LLC I	DBA Geneva Ace H	lardware Total	S	Invoices	S 1	1	\$17.99
	- Illinois Park Law Enforcement As			00/00/0004	05/20/2024	05/20/2024		06/44/2024	25.00
2403	Police-2024 Annual Department Membership	•		03/22/2024	05/28/2024	05/28/2024		06/11/2024	35.00
		3037 - Illinois Park Lav	w Enforcement As	sociation Totals	S	Invoices	5 1	1	\$35.00
	- Konica Minolta Business Solution								
9009921228	Nat Ed/Police-Contract Coverage 5/1/24-5/31/24	•		05/01/2024	05/07/2024	05/07/2024		06/11/2024	46.25
		180 - Konica Minolta B	usiness Solutions	<b>USA Inc.</b> Totals	S	Invoices	S 1	1	\$46.25
	- North East Multi Regional Trainir	_							
352605	Police-High Risk Vehicle Stops 4/24/24-4/25/24 Kotlarz	Paid by Check #125321		05/01/2024	05/21/2024	05/21/2024		06/11/2024	80.00
		or 1466 - North East N	Multi Regional Tra	ining Inc Totals	S	Invoices	5 1	1	\$80.00
	- TransUnion Risk and Alternative								
8241770424	Police-TL Opx Charges April 2024	•		05/01/2024	05/01/2024	05/01/2024		06/11/2024	78.00
		- TransUnion Risk and	Alternative Data S	<b>Solutions</b> Totals	S	Invoices	5 1	1	\$78.00
	- Ultra Strobe Communications, In								
084958	Police-Cradle For Getac, 120W Automobile Power Adapter	Paid by Check #125348		04/24/2024	05/01/2024	05/01/2024		06/11/2024	535.50
		Vendor 3564 - Ultra St	robe Communicat	cions, Inc Totals	S	Invoices	S 1	1	\$535.50
	- Verizon Wireless								
9964323688	All Departments-Cell Phone Svc 5/17/24-6/16/24	Paid by Check #125263		05/16/2024	05/20/2024	05/20/2024		05/23/2024	3,918.49
			r <b>1636 - Verizon</b>			Invoices		1	\$3,918.49
			51-51 Public Safe			Invoices			\$5,528.67
		Dep	artment 51 - Publ	lic Safety Totals	S	Invoices	s 10	0	\$5,528.67

**ω** by Sam Bosma on 05/28/2024 04:42:36 PM Page 27 of 28



G/L Date Range 05/01/24 - 05/31/24 Report By Department - Vendor - Invoice **Summary Listing** 

Invoice Number	Invoice Description	Status	Held Reason	Invoice Date	Due Date	G/L Date	Received Date	Payment Date	Invoice Net Amount
51 Public Safety									
				Grand Totals	S	Invoice	s <b>39</b> :	l	\$395,728.65

#### **Commissioner Per Diem**

**May 2024** 

Commissioner			CANCELLED			No Quorum		Days	\$ Amo	tunt
**KIOUS, Christopher	Executive	5/9/2024	Land Acq	5/30/2024	Plan & Util	Fin & Admin	5/28/2024	2	36 3 10 10 10	MALLE.
ALLAN, Deborah			Land Acq			Fin & Admin*	5/28/2024	0	\$	_
BATES, Mavis	Executive		Land Acq	5/30/2024	Plan & Util		-,,	1	Ś	30
*BERMAN, Dale	Executive	5/9/2024				Fin & Admin	5/28/2024	1	\$	30
DAUGHERTY, Gary									\$	
DAVOUST, Mark									\$	
FORD, Ron			Land Acq	5/30/2024	Plan & Util			1	\$	30
GUMZ, Michelle					Plan & Util	Fin & Admin		0	\$	
IQBAL, Mo									\$	
JUBY, Leslie						Fin & Admin	5/28/2024	0	\$	
KENYON, Mike	Executive	5/9/2024		5/30/2024	Plan & Util		10,20,202	2	Ś	60
LENERT, Bill						Fin & Admin*	5/28/2024	0	\$	-
LEWIS, Anita			Land Acq	5/30/2024	Plan & Util		17,20,2021	1	Ś	30
LINDER, Mike			Land Acq	5/30/2024	Plan & Util*			1	5	30
MOLINA, Myrna	Executive	5/9/2024						1	Ś	30
ROTH, Bill			Land Acq					<del></del>	Ś	
*SANCHEZ, Jarett	Executive	5/9/2024	Land Acq			Fin & Admin*	5/28/2024	1	\$	30
SILVA, Monica							372072024		\$	
*STRATHMANN, Cherryl			Land Acq	5/30/2024	Plan & Util			1	\$	30
TARVER, Bill				,,,,,,,,,,,,,,,,,,,,,,,,,,,,,,,,,,,,,,,	7.10.1.00.01			<del>                                     </del>	\$	
TEPE, Vern				5/30/2024	Plan & Util	Fin & Admin*	5/28/2024	1	\$	30
WILLIAMS, Rick			Land Acq	1,,		Fin & Admin	5/28/2024	0	\$	
YOUNG, David						- III & Admili	3,20,2024		\$	
Remote=*								Total	\$	330

5/31/2024

David Petschke, Chief Financial Officer

Date

Finance and Administration was held as discussion only due to lack of in person quorum

STATE OF ILLINOIS	)	
		SS.
COUNTY OF KANE	)	

#### FP RESOLUTION NO. TMP-24-2395

#### RESOLUTION APPROVING A RESPONSIBLE OUTDOOR LIGHTING POLICY

WHEREAS, the mission of the Forest Preserve District of Kane County is to contribute to the conservation of natural and historic resources within Kane County, Illinois; and

WHEREAS, preserving and protecting the night sky maintains the natural balance of ecosystems and represents an important natural resource in its own right; and

WHEREAS, the need for outdoor light at night can be met through consideration of the five principles of responsible outdoor lighting as put forth by DarkSky International, ensuring that lighting is useful, targeted, low level, controlled and warm-colored; and

WHEREAS, the creation of a policy outlining construction standards for outdoor lighting in all future improvements and replacement projects will help the District improve the quality of its natural areas, minimize wildlife disruption, reduce light pollution, and preserve energy.

NOW, THEREFORE, BE IT RESOLVED by the Board of Commissioners of the Forest Preserve District of Kane County, Kane County, Illinois, be and hereby is authorized to approve the Responsible Outdoor Lighting Policy attached hereto as Exhibit A.

APPROVED AND PASSED on this 11th day of June, 2024.

Christopher Kious Myr
President, Kane Forest Preserve Secondary, Illinois Kane

Myrna Molina Secretary, Kane Forest Preserve Kane County, Illinois



#### AGENDA MEMORANDUM

**DATE:** May 28, 2024

**TO:** Forest Preserve District Finance & Administration Committee

**FROM:** Patrick Chess, Director of Natural Resources

Benjamin Haberthur, Executive Director

**SUBJECT:** Presentation and Approval of a Dark Sky Policy for the Forest Preserve District of Kane County

#### **PURPOSE:**

The purpose of this memorandum is to provide the Committee with information to consider the approval of the District's resolution to adopt a Responsible Outdoor Lighting Policy.

#### **BACKGROUND:**

The mission of the Forest Preserve District states that the District "acquire, hold and maintain lands within Kane County that contribute to the conservation of natural and historic resources" and to "preserve such lands for the environmental education, recreation, pleasure and well-being of all its citizens." The natural and historic resources within Kane County are threatened by a number of different pressures, including the visibility of the night sky. The effects of light pollution brightening the night sky has measurable negative impacts upon wildlife, human health, as well as our night sky heritage. Of particular importance to the District, as a conservation agency, are the impacts that nighttime light pollution can have on the ecosystems present within the preserves. Artificial lights can disrupt breeding habits of amphibians, confuse migratory birds that depend on moonlight and starlight to navigate, and create fatal attraction sources for rare insects drawn to light sources.

DarkSky International is a recognized worldwide authority combatting light pollution. They work to protect communities from the harmful effects of light pollution through outreach, advocacy, and conservation. Included in their efforts was the creation of a DarkSky Approved certification process for lighting elements focused on five lighting principles for responsible outdoor lighting. Those principles ensuring that lighting is useful, targeted, low level, controlled, and warm-colored.

In order to fulfill the District's mission and better preserve the night sky across the District's 23,000 acres, a policy was created to reflect the specifications set out by DarkSky International. These specifications would ensure that any future construction or replacement projects undertaken by the District adhere to the five principles of responsible outdoor lighting.

#### **FINANCIAL IMPACT:**

Staff will continue to operate under the direction of the District's procurement policy. Additionally, "Responsible Outdoor Lighting Policy"-compliant lights and fixtures are readily available at competitive prices. No appreciable financial impacts are expected from the implementation of this policy.

#### **RECOMMENDATION:**

Staff recommends the Committee approve the Responsible Outdoor Lighting Policy.

#### **ATTACHMENTS:**

Responsible Outdoor Lighting Policy

Page 1 **34** 

#### **Responsible Outdoor Lighting Policy**

#### **Policy Statement**

The mission of the Forest Preserve District states that the District "acquire, hold and maintain lands within Kane County that contribute to the conservation of natural and historic resources" and to "preserve such lands for the environmental education, recreation, pleasure and well-being of all its citizens." The natural and historic resources within Kane County are threatened by a number of different pressures, including the visibility of the night sky.

The effects of light pollution brightening the night sky has measurable negative impacts upon wildlife, human health, energy and climate change, as well as our night sky heritage. Of particular importance to the District, as a conservation agency, are the impacts that nighttime light pollution can have on the ecosystems present within the preserves. Artificial lights can disrupt breeding rituals of amphibians, confuse migratory birds that depend on moonlight and starlight to navigate, and create fatal attraction sources for insects drawn to light sources. In order to fulfill the District's mission and better preserve the night sky across the District's lands, the following policy has been enacted.

#### **Purpose**

This policy addresses the use of outdoor lighting within District property. Lighting standards will adhere to the principles and standards set forth by DarkSky International in all future outdoor lighting improvements and replacement projects from July 1, 2024 on.

#### **Lighting Standards (Non-Outdoor Sports Lighting)**

Approved luminaires must employ warm-toned 3000K CCT and lower light sources.

The uplight allowance is 0.5% of total output or 50 lumens; whichever is lower, with no more than 10 lumens in 90-100 degree UL zone.

Roadway and area luminaires must have a pre-or post-installation shielding option.

Luminaires are required to have fixed mounding to ensure they are installed as tested. A +/- 10-degree adjustment for leveling is permitted.

Luminaires must have dimming capability to 10% of full rating.

Luminaires must have Safety Certification by an independent laboratory.

#### **Lighting Standards for Outdoor Sports**

The maximum allowable correlated color temperature (CCT) of light sources illuminating the field of play is 5700K.

Only active sports fields are lighted after dusk and controls must be in place to turn off lights no later than 11:00 pm or two hours post close of business, whichever is later.

At least 85% of the total lumens generated by the downward-aimed sports lighting luminaires illuminating the field of play must fall inside the targeted area.

#### **Prohibited Lighting for New Construction**

#### Exhibit A

Strobe lights and laser lights, including laser light shows.

Flashing lights unless temporarily triggered by a security system and extinguished within 30 minutes or at a time of security response.

Lighting which is used to outline a building.

The use of uplighting, except when lighting the American flag or other government flag or government endorsed flag.

#### **Definitions**

CCT – Correlated Color Temperature – Measure in degrees Kelvin (K), the absolute temperature of a blackbody whose chromaticity most nearly resembles that of the light source. CCT is used as a simplified way to characterize the spectral properties of a light source and estimate the overall appearance of the light to the human eye. Higher values equate to a bluer color, with lower numbers appearing more yellow.

Lumen – A unit of luminous flux, a measure of the perceived power of visible light emitted by a source.

Luminaire – The complete lighting assembly consisting of one or more lamps, together with the attachment parts designed to distribute light, position and connect the lamp to the power supply.

UL Zone – The lower level of the uplight zone, at a measure of 90-100 degrees from the ground connection of the luminaire.

STATE OF ILLINOIS	)	
		SS
COLINTY OF KANE	١	

#### FP RESOLUTION NO. TMP-24-2399

# RESOLUTION APPROVING THE SURPLUS VEHICLE AND EQUIPMENT DISPOSAL

WHEREAS, the Forest Preserve District of Kane County, Kane County, Illinois from time to time has certain property, fleet, and equipment assets that have reached the limit of useful life; and

WHEREAS, it has been deemed that the District has certain property, fleet, and equipment assets that are not needed for municipal purposes and/or are obsolete for the use for which they were acquired; and

WHEREAS, disposal of these assets through auction maximizes the District's return on investment in such property, fleet, and equipment assets; and

WHEREAS, it has been determined that an internet auction is a method through which the District may wish to dispose of these assets as described hereto and made part hereof in Exhibit A.

NOW, THEREFORE, BE IT RESOLVED that the Forest Preserve District Board of Commissioners of the Forest Preserve District of Kane County, Kane County, Illinois to authorize the disposal of said property, fleet and equipment assets that have been declared surplus through the use of an internet auction.

APPROVED AND PASSED on this 11th day of June, 2024

Christopher Kious Myrna Molina
President, Kane Forest Preserve
Kane County, Illinois Kane County, Illinois



# **AGENDA MEMORANDUM**

**DATE:** May 28, 2024

**TO:** Finance and Administration Committee

**FROM:** David Petschke. Chief Financial Officer

Benjamin Haberthur, Executive Director

**VIA:** David Petschke, Chief Financial Officer

**SUBJECT:** Presentation and Approval of Surplus Vehicles & Equipment

#### **PURPOSE:**

The purpose of this memorandum is to provide the Committee with information to consider the approval of vehicles and equipment as surplus, and authorize their disposal through an online auction service.

#### **BACKGROUND:**

The surplus auction process allows the District to dispose of unneeded vehicles and equipment while recouping the remaining financial values of these items. The District has been utilizing an online auction house to dispose of surplus vehicles and equipment since 2013. In 2024, we will again utilize the online Public Surplus auction house (<a href="https://www.publicsurplus.com">www.publicsurplus.com</a>). Historically, the utilization of Public Surplus has brought wide spread attention to District auction items and enabled the District to realize estimated values of auctioned inventory.

Attached is a list of vehicles and equipment that staff requests approval to declare as surplus, for immediate disposal through an online auction.

#### FINANCIAL IMPACT:

All proceeds from the auction go into the General Fund under 01-00-00-3070 Sale of Material. In calendar year 2023, the District received \$32,083.50 from the online sale of vehicles and equipment.

#### RECOMMENDATION:

Staff recommends the Committee approve the list of surplus vehicles and equipment, and authorize their disposal through an online auction service, as presented.

#### **ATTACHMENTS:**

Surplus Vehicles and Equipment List 2024
Closed Auction Report 2023

- 1. Skid Steer Paladin Grapple Bucket, (2014), Poor Condition, Hydraulics Work, Cylinder Brackets Separating from Frame. NR
- 2. Polaris Ranger 6x6 800 Efi (2013), 1,311 Hours, Engine Starts, Tires and Body Fair Condition, It Is Drivable, Left Side Rear Plastic Deformed, Left Rear Taillight Broken, Rear Gear Box Issue and Rough Cold Start. NR
- 3. Fecon Brush Bull, (2013), Condition of Body Is Fair, Locking Pin Pockets Broke, Skid Plates Worn Out. NR.
- 4. John Deere 6410 Tractor, (2001), 2746 Hours, 104.6 Horsepower, Front Good Form-Filled, Rear Left 1 Year Old, Rear Right Fair, Condition of Body Good, Light and Fuel Gauge Do Not Work, Cracked Dashboard Glass. NR
- 5. #324 Ford F350 4x4 Pickup Cab & Chassis, Western Snow Plow (2012) Mileage 78,677.9, Engine Size 6.2lt V8, Engine Starts, Condition of Tires 10/32 Front, 8/32 Rear, Fair Body Condition, Not Drivable, Intermittently Dies to A Stop Restart No Tail Lights. North Ops.
- 6. #221 Ford Explorer (2015) Mileage 136,090, 6-Cylinder, Engine Starts, Condition of Tires Are Good, Condition of Interior Is Poor, Condition of Body Is Fair, Drivable. Safety.
- 7. #223 Chevy Tahoe (2015) Mileage 126,678, 8- Cylinder,4wd, Engine Starts, Condition of Tires Are Worn, Condition of Interior Is Poor, Condition of Body Is Fair, Drivable. Safety.
- 8. #315 Toro Mower Z Master 6000 (2013) Series 60-Inch Model# 74925, 1556.3 Hours, Kawasaki Engine 25.5 Hp.
  Tires Need Replacing, Ran When Parked, Needs Battery, Oil Leak main Seal Valve Covers. Needs Service. North Ops
- 9. #316 Toro mower Z Master 6000 (2013) Series 60-Inch Model# 74925, 1975.5 Hours, Kawasaki Engine 25.5 Hp. Tires Need Replacing, Ran When Parked, Needs Battery, Oil Leak Valve Covers Main Seal. Needs Service. Front Castor Bent, Damaged Deck Chute. North Ops.
- 10. #317 Toro Mower Z Master 6000 (2013) Series 60-Inch Model# 74925, 2087.6 Hours, Kawasaki Engine 25.5 Hp.
  Tires Need Replacing, Ran When Parked, Needs Battery, Large Oil Leak Seal & Valve Covers Needs Service. Damaged Deck Chute, Needs New Castor Wheel. Top Mower Cover Missing. North Ops.
- 11. #C305 Cub Cadet 4x4utv (2007) Model 39a-212-100, Hour Meter Incorrect, Kohler Enginech20s, Engine Starts, Drivable, Good Tires, Needs Tune P, Tail Gate Latch Broken, Fuel Light Stays On, Bent Front Bumper, Parking Brake Does Not Work. Hour Meter Is incorrect. North Ops.
- 12. #322 Ford F450, 4x4 Super Duty (2010) Engine Triton 6.8 LT v-10. Mileage 64,086. Engine starts, condition of tires and body is poor. Drivable. 8ft. dump box hydraulic lift. North Ops
- 13. Ammco Safe-Turn Lathe, Model 4000 with infima tic feed with misc. tooling. No issues. Seems to operate, no light bulb in lamp. Tooling and bench included. Electric motor does work, great condition of body. Trades.
- 14. #T403 New Holland (2003) T403 Front Loading Utility Tractor, 1,639.7 hours, 3-cylinder diesel, Engine starts, conditions of body and tires are good. Several leaks coming from several systems but when topped off it is fully operational. South Ops.
- 15. #425 Ford F450, 1 ¼ ton dump body truck with spreader and plow, 52,700 mileage. Conditions of tires are good, rusty body, drivable. Significant rust holes from corrosion in dump bed.
- 16. (10) Various office Chairs, 1 couch, and 2 Computer Tables. Admin

# Public | Surplus®

Auction #	Title	# of Bids	Sold Amount
3252696	New Holland 445D Tractor T-303	9	\$8,850.00
3252774	Ford Tractor Loader Backhoe T -300	15	\$11,650.00
3302378	Konica Minolta Full size copy machine Model Bizhub 454e		\$500.00
3302875	NEW HP Ink Cartridge Toner 401 Black, Cyan, Magenta & Yellow	3	\$200.00
3303031	2007 Ford F350 Turbo Diesel	2	\$5,700.00
3311938	Office Chairs		\$15.00
3311940	Office chairs	1	\$25.00
3311943	Office Chair Black Leather Good Condition	5	\$31.00
3302888	NEW Ink Cartridges Various brands HP and Brother	2	\$102.50
3252868	Polaris 2009 Ranger 6x6	26	\$5,200.00
3326693	Konica Minolta Full size copy machine Model Bizhub 454e	3	\$325.00

Total \$32,598.50

Page 1 of 1

STATE OF ILLINOIS	)	
		SS
COLINTY OF KANE	1	

#### FP RESOLUTION NO. TMP-24-2246

# RESOLUTION APPROVING A CONTRACT WITH V3 COMPANIES, LTD. FOR PROFESSIONAL RESIDENT ENGINEERING SERVICES FOR THE REMOVAL OF CARPENTERSVILLE DAM

WHEREAS, the Forest Preserve District of Kane County, Kane County, Illinois, finds it necessary and desirable to retain the services of V3 Companies, LTD., of Woodridge, Illinois, for professional resident engineering services which include construction observation and administration for the removal of Carpentersville Dam; and

WHEREAS, the District entered into an intergovernmental agreement with the Illinois Department of Natural Resources (IDNR) in 2015 for the removal of the Carpentersville Dam; and

WHEREAS, V3 Companies, LTD., was awarded the contract for engineering and construction documents in for Carpentersville dam removal in 2019; and

WHEREAS, V3 Companies, LTD., has submitted a proposal, approved by IDNR, not to exceed \$106,570.00 for professional resident engineering services, including construction observation and administration for the Carpentersville Dam removal.

NOW, THEREFORE, BE IT RESOLVED that the Forest Preserve District Board of Commissioners of Kane County, Kane County, Illinois, that the proposal, hereto attached as Exhibit A, from V3 Companies, LTD., of Woodridge, Illinois, be retained to provide resident engineering services for the Carpentersville Dam Removal at a cost not to exceed One Hundred Six Thousand, Five Hundred Seventy-Five dollars (\$106,575.00)

APPROVED AND PASSED on this 11th day of June 2024.

Christopher Kious	Myrna Molina
President, Kane Forest Preserve	Secretary, Kane Forest Preserve
Kane County, Illinois	Kane County, Illinois



# **AGENDA MEMORANDUM**

**DATE:** May 30, 2024

**TO:** Forest Preserve District Planning & Utilization Committee

FROM: Jennifer Rooks-Lopez, Chief of Planning & Land Management

**SUBJECT:** Presentation and Approval of a Contract with V3 Companies, Ltd. for Professional Resident

Engineering Services for the Removal of the Carpentersville Dam

#### **PURPOSE:**

The purpose of this memorandum is to provide the Committee with information to consider the approval of a contract with V3 Companies, LTD., Woodridge, Illinois for professional resident engineering services which include construction observation and administration for the removal of Carpentersville Dam.

#### **BACKGROUND:**

In 2015, the District entered into an intergovernmental agreement with the Illinois Department of Natural Resources (IDNR) for the River Obstruction Removal Project for the removal of the Fabyan Causeway Island and Carpentersville Dam. The agreement included 100% reimbursement from the IDNR for engineering and construction costs up the \$3,500,000, of which \$2,510,796.68 remain for Carpentersville Dam removal. The District is responsible for costs associated with the impacts and repairs to the boat launch north of the dam estimated to cost \$45,000.00.

A condition of the agreement requires the District to establish a contract for resident engineer services to perform construction observation and administration during the course of the demolition project. V3 Companies, LTD., Woodridge, Illinois was hired in 2019 as the design engineer for the Carpentersville dam removal project, as such, V3 has a privileged understanding of the project and planned demolition. A scope of work was developed, approved by the IDNR, and a total not to exceed fee was established at \$106,570.00 for V3 to perform the duties of 'Resident Engineer' during the demolition of the dam.

Demolition quotes are being re-bid due to IDNR disqualification of all round 1 bids. The anticipated presentation of the winner of the 2<sup>nd</sup> round of bidding (subject to IDNR approval) is in July or August of this year.

#### **FINANCIAL IMPACT:**

Funds totaling \$2,500,000.00 were budgeted by the District for engineering and demolition in Account #03-35-35-7050, project 30321, of which \$2,184,875.00 remain for this project. The IDNR will reimburse the District 100% of the Dam removal and engineering costs up to the remaining \$2,510,796.68 under the agreement.

Page 1 **42** 

#### **RECOMMENDATION:**

Staff recommends approval of a contract with V3 Companies, LTD., Woodridge, Illinois for professional resident engineering services for the removal of Carpentersville Dam for a total amount not to exceed \$106,570.00.

#### **ATTACHMENTS:**

Fox River Shores Location Map

Proposal for Resident engineering services: Carpentersville Dam: V3 Companies, LTD.



REV March 29, 2024

Ms. Anna Marano, CPPB Forest Preserve District Buyer Forest Preserve District of Kane County 1996 South Kirk Road Geneva, IL 60134

RE: Proposal for Resident Engineering Services
Carpentersville Dam Removal | Kane County, IL

Dear Ms. Marano:

On behalf of V3 Companies, Ltd., we are pleased to submit this proposal for Professional Resident Engineering Services on the above-referenced project. If you find this proposal to be acceptable, the executed copies of this letter, together with the General Terms and Conditions attached hereto, which set forth the contractual elements of this agreement, will constitute the entire agreement between Forest Preserve District of Kane County (CLIENT) and V3 Companies, Ltd. (V3) for services on the Carpentersville Dam Removal.

#### PROJECT UNDERSTANDING

The Carpentersville Dam Removal project (PROJECT) is joint effort between the District and the Illinois Department of Natural Resources (IDNR), and both entities entered into a governmental agreement which requires Resident Engineering services during construction.

V3 understands that the construction is estimated to take approximately 6 months in duration to complete from mobilization to final clean-up. However, we also understand that work days for the contractor will likely be approximately 12 weeks. And the District has requested that V3 provide resident engineering oversight during 75% of those work days when the contractor is active on the site.

The scope of services detailed below in each Task will be provided by V3 (CONSULTANT) to perform construction inspection services and assist with project closeout.

#### COMPENSATION

DESCRIPTION	TASK NUMBER	NOT TO EXCEED FEE ESTIMATE
RESIDENT ENGINEERING		
Construction Observation (12 Weeks)	1	\$106,570

TOTAL PROJECT NOT TO EXCEED FEE

\$106,570

#### MISCELLANEOUS EXHIBITS

Gregory V Wolterstorff, P.E.

Vice President

EXTENT OF AGREEMENT
V3 STANDARD BILLING RATE SCHEDULE
GENERAL TERMS AND CONDITIONS
EXHIBIT A – DETAILED HOURS AND COST ESTIMATE

The above fees are "hourly not to exceed" and the fee will be based on the hours expended on the tasks by V3 employees multiplied by V3's Billing Rates attached hereto. The fee listed is a cap that will not be exceeded without prior authorization of the client.

If Additional Services are required, V3 shall be paid a fee based on the actual hours expended multiplied by V3's Billing Rate Schedule attached hereto or other negotiated fee.

In addition to the professional services fees set forth above, V3 shall be compensated for 110% of reimbursable expenses such as printing, postage, messenger service, travel, mileage and tolls to/from meetings and other similar project-related items. This reimbursable expense is incorporated within the "not to exceed" value.

CLIENT will be invoiced monthly for Professional Services and reimbursable expenses. The above financial arrangements are on the basis of prompt payment of invoices and the orderly and continuous progress of the Project through construction.

If CLIENT or other interested parties request digital files of design data, V3 shall be indemnified from any claims arising out of the accuracy, misuse or reuse by others of the data delivered in digital form.

We appreciate the opportunity to present this proposal and look forward to working with you on this project.

Sincerely, V3 COMPANIES, LTD.	Accepted For: FOREST PRESERVE DISTRICT OF KANE COUNTY
DALM.A	Ву:
Derrick Martin, P.E., CFM, CPESC Water Resources Group Leader	Title:
20 V Dhuzt	Date:

INV	DICE INFORMATION		
PREFERENCE:  Receive by Email	Purchase Order # (If Applies)		
Receive by Mail	Important Accounting Notes:		
Both			
SEND INVOICE TO:			
Attention:			
Company:			
Address:			
Email:			
Phone:			

#### TASK 1 | RESIDENT ENGINEERING

#### **Construction Observation**

The construction inspection and management services are assumed to be required for a 6-month construction duration (June 16, 2024 through December 15, 2024), plus contract close out. However due to changing weather conditions and construction halts during this contract window, the actual working days anticipated is approximately 14 weeks. During these 14 weeks of working days, V3 will be on-site for approximately 75% of the contractor work time to complete the requested construction observation services.

The services will include the following:

- Review shop drawings, submittals, RFIs and contractor questions.
- Technical construction inspection, review of conformance to plans and grade checking.
- Thoroughly and accurately document construction activities with diaries, inspection reports, payment requests, quantity tracking and communication including tracking submittals.
- Material testing and inspections.
- Conducting weekly progress meetings and additional meetings as necessary to facilitate efficient
  construction procedures to ensure adherence to the project construction schedule. V3 will prepare
  and distribute meeting agenda and meeting notes to document meeting information.
- Collect pre-construction, construction and post-construction site photographs, in addition to what is collected by the Contractor. These photographs will be part of the full documentation turned over to the District at project completion, and select photos included in daily/weekly reporting.
- Utility coordination.
- Collect associated backup materials.
- Consultant will also be required to generate change orders and furnish technical advice to the District.
- Construction supervision documentation will be submitted to the District on a weekly basis, and full documentation compiled upon completion of the construction.
- Additionally, site investigation services will be required which will include site surveying, and
  evaluation of erosion control BMP's and other site investigative services as required to ensure the
  Contractor(s) is abiding by the requirements of all current or amended permits issued for the subject
  project.
- SWPPP inspections will be conducted by V3, as required by the NPDES permit requirements, which are generally sequenced as a weekly inspection, and post-rain event inspections after storm events of greater than 0.5 inches of precipitation within a 24 hour time period.

All Construction Supervision documentation will be submitted to the District in PDF format.

#### **EXTENT OF AGREEMENT**

This agreement is for site-related improvements within the boundaries of the project site. Should additional services or improvements be required beyond the boundaries of the site, the services associated with those improvements will be the subject of a separate agreement. Furthermore, this agreement does **not** include services for:

- Public meetings or meeting facilitation in excess of what is described in the scope of services.
- Planning or landscape architecture services associated with future use of the dam project area.
- Archaeological consulting services.
- FEMA permitting or map revisions.
- IEPA Section 401 water quality permitting.
- Water quality modeling.
- Pump Station design for water, stormwater, or wastewater.
- Irrigation, or geotechnical design or consulting services.
- Identification, estimating or budgeting for Environmental cleanup costs.
- Off-site or on-site roadway design services.
- Boundary survey, Plats of Survey, plats of easement, or plats of subdivision.
- Site Tree Survey
- Structural engineering services of any kind including the design of site retaining walls or the design of structural support systems.
- V3 may be required to produce documents and emails as part of a court ordered subpoena. Requests of this nature are beyond the control of V3 and are specifically not included in this contract. V3 will notify the CLIENT of any request received on behalf of this contract, and will invoice the CLIENT for time and materials in accordance with the Additional Services and Reimbursables sections of this contract.

Please note that V3 can provide many of the services outlined above should they be required.

Additionally, the provided project fees do not include permitting agency review fees. In the event the review fees are not waived due to existing IGAs and/or MOUs between the project stakeholder(s) and the regulatory review agencies, it is anticipated that the review fees will be paid directly by CLIENT.



# V3 COMPANIES PUBLIC SECTOR BILLING RATE SCHEDULE

(Rates effective January 1, 2024 through December 31, 2024)

<u>Description</u>	<b>Hourly Rate</b>
Principal/Director	240.00
Senior Project Manager	235.00
Senior Estimator	230.00
Resident Engineer II	215.00
Resident Construction Manager II	210.00
Project Manager II	205.00
Superintendent	200.00
Resident Construction Manager I	200.00
Project Manager I	190.00
Resident Engineer I	180.00
Senior Project Engineer	180.00
Project Engineer II	170.00
Construction Administrator III	170.00
Project Engineer I	155.00
Senior Construction Technician	155.00
Landscape Architect II	145.00
Project Scientist II	145.00
Project Surveyor III	135.00
Landscape Architect I	135.00
Project Scientist I	135.00
Construction Technician III	135.00
Engineer III	135.00
Project Surveyor II	130.00
Project Surveyor I	130.00
Design Technician III	130.00
Scientist III	130.00
Project Designer III	125.00
Engineer II	125.00
2-Man Survey Crew	125.00
Construction Administrator II	120.00
Engineer I	115.00
Scientist II	110.00
Project Designer I	110.00
Project Designer II	110.00
Instrument Operator	110.00
Scientist I	110.00
Estimating Technician	100.00
Technician II	95.00
Technician I	85.00
Project Coordinator	75.00



#### Forest Preserve District of Kane County

Carpentersville Dam Removal; Resident Engineering REV 3/29/2024

					V3 Companies				<u> </u>
TASK	Classification:	Director	SR. PM	Resident Engineer II	Survey PM	Project Surveyor	Survey Crew (2 Man)	Admin Assistant	
	Rate:	\$210.00	\$235.00	\$215.00	\$235.00	\$125.00	\$230.00	\$60.00	Subtask Value
Construction Inspection & As-Built									
nstruction Inspection (6 month duration plus close out)		2	40	450					\$106,570.00
	Hours	2	40	450	0	0	0	0	492
	Fee	\$420.00	\$9,400.00	\$96,750.00	\$0.00	\$0.00	\$0.00	\$0.00	\$106,570.00
		0	0	0					
	Hours	0	0	0	0	0	0	0	0
	Fee	\$0.00	\$0.00	\$0.00	\$0.00	\$0.00	\$0.00	\$0.00	\$0.00
ASE PROPOSAL TOTALS		2	40	450	0	0	0	0	492
	L				\$106,570.00				\$106,570.00



1996 South Kirk Road, Suite 320, Geneva, Illinois 60134

This agreement, made this <u>11<sup>th</sup> day of June 2024</u> between the Forest Preserve District of Kane County, Geneva, Illinois, hereinafter referred to as "District" and <u>V3 Companies</u> hereinafter referred to as "Consultant."

#### WITNESSETH

That the District and Consultant, for the consideration hereinafter named, agree as follows:

#### **Section I - Contract Documents**

The contract documents ("Contract Documents") consist of this document ("the PO Contract"), the project scope; Request for Proposals, issued by the District dated <u>December 26, 2019</u> and proposal submitted by Consultant, <u>March 29, 2024</u> (the "Project Scope") attached hereto. These documents represent the entire agreement between the parties, and no statement, promise or inducement made by either party to the other that is not contained therein shall be binding. The terms or conditions of this PO Contract may not be modified, except in writing signed by all the parties and in the event any provisions of the request for quote or this PO Contract are inconsistent with any of the Consultant's provided documentation, the terms of the request for quote and this PO Contract shall govern.

#### **Section II - Contract Work**

The Consultant shall provide the services to fully execute the Work described in the Contract Documents and approved hereby. The Work shall be furnished and completed in accordance with the Contract Documents (hereinafter the Work is also sometimes called the "Project").

#### **Section III - Date of Commencement**

The Work shall commence upon execution of contract and shall be completed in a timely manner. Time is of the essence for all matters concerning this Contract.

#### **Section IV - Contract Sum**

The District agrees to pay the Consultant for the performance of the Contract Work the sum of One Hundred Six Thousand, Five Hundred and Seventy Dollars (\$106,570.00). Payment shall be made to the Consultant by the District only after the Consultant has fully performed the Contract Work for the applicable payment request.

#### **Section V - Additional Terms**

- 1. The Consultant, subcontractor, and suppliers shall perform all work required for the Project in a good and workmanlike manner.
- 2. To the extent that the Project is a public work within the definition of the Prevailing Wage Act (820 ILCS 130/.01 et seq. the "PWA"), Consultant shall fully comply with the PWA, including paying and requiring every Subcontractor to pay prevailing wages as established by the Illinois Department of Labor for each craft or type of work needed to execute the contract in accordance with the PWA. The Consultant shall prominently post the current schedule of prevailing wages at the Contract site and shall notify immediately in writing all of its Subcontractor, of all changes in the schedule of prevailing wages. Any increases in costs to the Consultant due to changes in the prevailing rate of wage during the terms of any contract shall be at the expense of the Consultant and not at the expense of the District. The change order shall be computed using the prevailing wage rates applicable at the time the change order work is scheduled to be performed. The Consultant shall be solely responsible to maintain accurate records as required by the prevailing wage statute and to obtain and furnish all such certified records to the District as required by Statute. The Consultant shall be solely liable for paying the difference between prevailing wages and any wages actually received by laborers, workmen and/or mechanics engaged in the Work and in every way defend and indemnify the District against any claims arising under or related to the payment of wages in accordance with the Prevailing Wage Act. Certified Transcript of Payroll must be submitted prior to payment of any invoices.
- 3. Consultant shall comply with all applicable laws, regulations, and rules promulgated by any Federal, State, County, Municipal and or other governmental unit or regulatory body now in effect during the performance of the work. By way of example, the following are included within the scope of the laws, regulations and rules referred to in this paragraph, but in no way operate as a limitation on the laws, regulations and rules with which Consultant must comply: all forms of Workers Compensation Laws, all terms of the Equal Employment Opportunity Clause of the Illinois Fair Employment Practices Commission, the Illinois Preference Act, the Social Security Act, Statutes relating to contracts let by units of government, all applicable Civil Rights and Anti-Discrimination Laws and Regulations, the Substance Abuse Prevention of Public Works Act, and traffic and public utility regulations.
- 4. Consultant shall contact J.U.L.I.E. (1-800-892-0123) and have the worksite checked for buried utility lines prior to work, if any excavation is required in the Project Scope.
- 5. Any and all documents and improvements subject to this agreement are, at all times, property of the District.
- 6. Consultant will be required to file a written substance abuse prevention program with the District for the prevention of substance abuse among its employees prior to the commencement of work.

7. Consultant shall submit a Certificate of Insurance complying with the terms, per the Project Scope, prior to mobilization.

#### Section VI - Insurance

#### A. Commercial General and Umbrella Liability Insurance

Consultant shall maintain commercial general liability (CGL) and, if necessary, commercial umbrella insurance with a limit of not less than \$1,000,000 each occurrence. If such CGL insurance contains a general aggregate limit, either the general aggregate limit shall apply separately to this project/location or the general aggregate limit shall be twice the required occurrence limit.

CGL insurance shall be written on Insurance Services Office (ISO) occurrence form CG 00 01 10 93, or a substitute form providing equivalent coverage, and shall cover liability arising from premises, operations, independent contractors, products- completed operations, personal injury and advertising injury, and liability assumed under an insured contract (including the tort liability of another assumed in a business contract).

District shall be included as a named insured under the CGL, using ISO additional insured endorsement CG 20 10 or a substitute providing equivalent coverage, and under the commercial umbrella, if any. This insurance shall apply as primary insurance with respect to any other insurance or self-insurance afforded to District.

There shall be no endorsement or modification of the CGL limiting the scope of coverage for liability arising from pollution, explosion, collapse, or underground property damage.

#### **B.** Professional Liability Insurance

As applicable for all professional services rendered as part of the Project Scope, Consultant and its professional consultants and contractors shall maintain professional liability and, if also necessary to insure the full nature and scope of services provided under the Project Scope, commercial umbrella liability insurance with a limit of not less than \$1,000,000 each wrongful act arising out of the performance or failure to perform professional services.

#### C. Business Auto and Umbrella Liability Insurance

Consultant shall maintain business auto liability and, if necessary, commercial umbrella liability insurance with a limit of not less than \$1,000,000 each accident. Such insurance shall cover liability arising out of any auto including owned, hired and non- owned autos.

Business auto insurance shall be written on Insurance Services Office (ISO) form CA 00 01, CA 00 05, CA 00 12, CA 00 20, or a substitute form providing equivalent liability coverage. If necessary, the policy shall be endorsed to provide contractual liability coverage equivalent to that provided in the 1990 and later editions of CA 00 01.

#### D. Workers Compensation Insurance

Consultant shall maintain workers compensation as required by statute and employers liability insurance. The commercial umbrella and/or employers liability limits shall not be less than \$1,000,000 each accident for bodily injury by accident or \$1,000,000 each employee for bodily injury by disease.

If District has not been included as an insured under the CGL using ISO additional insured endorsement CG 20 10 under the Commercial General and Umbrella Liability Insurance required in this Contract, the Consultant waives all rights against District and its officers, officials, employees, volunteers and agents for recovery of damages arising out of or incident to the Consultant's work.

#### E. General Insurance Provisions

#### 1. Evidence of Insurance

Prior to beginning work, Consultant shall furnish District with a certificate(s) of insurance and applicable policy endorsement(s), executed by a duly authorized representative of each insurer, showing compliance with the insurance requirements set forth above.

All certificates shall provide for 30 days' written notice to District prior to the cancellation or material change of any insurance referred to therein. Written notice to District shall be by certified mail, return receipt requested.

Failure of District to demand such certificate, endorsement or other evidence of full compliance with these insurance requirements or failure of District to identify a deficiency from evidence that is provided shall not be construed as a waiver of Consultant's obligation to maintain such insurance.

District shall have the right, but not the obligation, of prohibiting Consultant from entering the project site until such certificates or other evidence that insurance has been placed in complete compliance with these requirements is received and approved by District.

Failure to maintain the required insurance may result in termination of this Contract at District's option.

Consultant shall provide certified copies of all insurance policies required above within 10 days of District's written request for said copies.

#### 2. Acceptability of Insurer

For insurance companies which obtain a rating from A.M. Best, that rating should be no less than A VII using the most recent edition of the A.M. Best's Key Rating Guide. If the Best's rating is less than A VII or a Best's rating is not obtained, the District has the right to reject insurance written by an insurer it deems unacceptable.

#### 3. Cross-Liability Coverage

If Consultant's liability policies do not contain the standard ISO separation of insured's provision, or a substantially similar clause, they shall be endorsed to provide cross- liability coverage.

#### 4. Deductibles and Self-Insured Retentions

Any deductibles or self-insured retentions must be declared to the District. At the option of the District, the Consultant may be asked to eliminate such deductibles or self-insured retentions as respects the District, its officers, officials, employees, volunteers and agents or required to procure a bond guaranteeing payment of losses and other related costs including but not limited to investigations, claim administration and defense expenses.

#### 5. Subcontractors

Consultant shall cause each subcontractor employed by Consultant to purchase and maintain insurance of the type specified above. When requested by the District, Consultant shall furnish copies of certificates of insurance evidencing coverage for each subcontractor.

#### 6. Indemnification

To the fullest extent permitted by law, the Consultant shall indemnify and hold harmless the District and its officers, officials, employees, volunteers and agents from and against all claims, damages, losses and expenses, including but not limited to legal fees (attorneys' and paralegals' fees and court costs), arising out of or resulting from the performance of the Consultant's work, provided that any such claim, damage, loss or expense (i) is attributable to bodily injury, sickness, disease or death, or injury to or destruction of tangible property, other than the work itself, including the loss of use resulting therefrom and (ii) is caused in whole or in part by any wrongful or negligent act or omission of the Consultant, any Subcontractor, anyone directly or indirectly employed by any of them or anyone for whose acts any of them may be liable. Such obligation shall not be construed to negate, abridge, or otherwise reduce any other right or obligation of indemnity which would otherwise exist as to any party or person described in this Paragraph. Consultant shall similarly protect, indemnify and hold and save harmless the District, its officers, officials, employees, volunteers and agents against and from any and all claims, costs, causes, actions and expenses including but not limited to legal fees, incurred by reason of Consultant's breach of any of its obligations under, or Consultant's default of, any provision of the Contract.

1. The Consultant shall also name the Illinois Department of Natural Resources in the State of Illinois as additional insured under the Consultant's general liability insurance policy including their officers, employees, and agents shall be indemnified and held harmless.

#### **Section VII - Assignment**

This Contract is non-assignable in whole or in part by either party, and an assignment shall be void without the prior written consent of the District, whose consent shall not be unreasonably withheld

#### **Section VIII - Consultant Status**

Consultant acknowledges that it is an independent contractor; that it alone retains control of the manner of conducting its activities in furtherance of this Contract; that it as well as any persons or agents as it may employ are not employees of the District; and that neither this Contract, nor the administration thereof, shall operate to render or deem either party hereto the agent or employee of the other.

#### **Section IX - Waiver of Terms**

Waiver of any of the terms of this Contract shall not be valid unless it is in writing and signed by all parties. The failure of claimant to enforce the provisions of this Contract or require performance by opponent of any of the provisions shall not be construed as a waiver of such provisions or affect the right of claimant to thereafter enforce the provisions of this Contract. Waiver of any breach of this Contract shall not be held to be a waiver of any other or subsequent breach of the Contract.

#### Section X - Compliance with Freedom of Information Act

Consultant agrees to maintain, without charge to the District, all records and documents for projects of the District in compliance with the Freedom of Information Act, 5 ILCS 140/1 et seq. In addition, Consultant shall produce records which are responsive to a request received by the District under the Freedom of Information Act so that the District may provide records to those requesting them within the time frames required. If additional time is necessary to compile records in response to a request, then Consultant shall so notify the District and if possible, the District shall request an extension so as to comply with the Act. In the event that the District is found to have not complied with the Freedom of Information Act due to Consultant's failure to produce documents or otherwise appropriately respond to a request under the Act, then Consultant shall indemnify and hold the District harmless, and pay all amounts determined to be due including but not limited to fines, costs, attorneys' fees and penalties.

#### **Section XI - Other Applicable Laws**

This contract shall be governed by the laws of the State of Illinois, which are incorporated herein. Any suit brought to enforce the provisions of this Contract shall be filed in the Sixteenth Judicial Circuit, Kane County, Illinois, but only after exhausting all possible administrative remedies. In any suit or action arising under this Contract, the prevailing party shall be entitled to an award of reasonable attorney's fees and costs of litigation. No suit or action shall be maintained by the Contract, its successors or assigns, against the District on any claim based upon or arising out of this Contract or out of anything done in connection with this Contract unless such action shall be commenced within one year of the termination of this Contract.

**IT IS MUTUALLY UNDERSTOOD AND AGREED** that the Consultant shall have the full control of the ways and means of performing the work referred to above and that the Consultant or its employees, representatives or subcontractors are in no sense employees of the District, it being specifically agreed that the Consultant bears the relationship of an independent contractor to the District.

IN WITNESS WHEREOF the parties hereto have set their respective hands and seals the day and year first above written.

#### FOREST PRESERVE DISTRICT OF KANE COUNTY

By:	By:
Benjamin Haberthur, Executive Director	David Petschke, Chief Financial Officer
CONSULTING FIRM: V3 Companies, Ltd.	
_	
By:	Consultant

STATE OF ILLINOIS	)	
		SS
COLINTY OF KANE	1	

#### FP RESOLUTION NO. TMP-24-2397

# RESOLUTION APPROVING A BID FOR THE BUFFALO/BRUNNER FAMILY FOREST PRESERVE SITE IMPROVEMENTS

WHEREAS, it is deemed necessary and desirable for the Commissioners of the Forest Preserve District of Kane County, Kane County, Illinois to authorize bids for the construction of a sled hill, shelter, restroom, and limestone trail restoration at the Buffalo/Brunner Family Forest Preserve; and

WHEREAS, The District received funds of \$500,000 from Kane County Department of Transportation (KDOT) for the proposed improvements, an additional \$125,000 will be received upon completion of the restroom and shelter; and

WHEREAS, Midwest Excavators, LLC., was the lowest qualified bidder, with a base bid of \$603,724.60. Additionally, \$15,928.46 shall be set aside as contingency to cover any unanticipated additional costs, for a total contract amount not to exceed \$619,653.06.

NOW, THEREFORE, BE IT RESOLVED that the Forest Preserve District by the Board of Commissioners of the Forest Preserve District of Kane County, Illinois, that the lowest qualified bid from Midwest Excavators LLC. for the Buffalo/Brunner Family Forest Preserve Site Improvements for \$603,724.60, plus a contingency of \$15,928.46 for a total contract amount not to exceed \$619,653.06 be, and hereby is accepted and approved.

APPROVED AND PASSED on this 11th day of June 2024.

Christopher Kious Myrna Molina
President, Kane Forest Preserve
Kane County, Illinois Kane County, Illinois



# **AGENDA MEMORANDUM**

**DATE:** May 30, 2024

**TO:** Forest Preserve District Planning & Utilization Committee

FROM: Jennifer Rooks-Lopez, Chief of Planning & Land Management

**SUBJECT:** Presentation and Approval of a Bid for construction with Midwest Excavators LLC., for the

Buffalo/Brunner Family Forest Preserve Site Improvements.

#### **PURPOSE:**

The purpose of this memorandum is to provide the Committee with information to consider the approval of a bid for construction with Midwest Excavators LLC, for the Buffalo/Brunner Family Forest Preserve Site Improvements.

#### **BACKGROUND:**

\$625,000 of funds were allocated in the FY23/24 budget to complete the construction of a shelter, bathroom, parking lot, sled hill, drainage improvements and trail connections and construction drawings development. Additional funds of \$100,000 were allocated in the FY24/25 budget due to increased construction costs since the project was originally planned.

This project is partially funded by KDOT in the total amount of \$625,000. The original plan for Buffalo/Brunner Preserve was to construct a new lodge to upgrade the Raging Buffalo facility with assistance from KDOT in the amount of \$500,000. When this project did not move forward, the District evaluated other uses of the funding for the Preserve. In 2021, KDOT amended its agreement through a restatement and an additional \$125,000 would be provided to the District to construct a shelter and bathroom on site.

The District conducted a formal bid process for the improvements. Bids were publicly advertised, with four (4) bidders responding. The responsible, lowest bidder is Midwest Excavators LLC. with a base bid of \$603,724.60. Additionally, \$15,928.46 shall be set aside as contingency to cover any unanticipated additional costs, that may arise during construction for a total project amount of \$619,653.06.

#### **FINANCIAL IMPACT:**

Funds totaling \$725,000 are budgeted in account 03-35-35-7050, project number 30902, which includes the additional \$100,000 that was approved in the 2024/2025 fiscal year budget. Insufficient funds totaling \$569,653.06 are available for this project, however \$50,000 in savings from the engineering project at Brunner/Raceway Woods trail connection in account 03-35-35-5070, project 30605 are available to cover the remaining balance needed for this expenditure. The District has received \$500,000 of funding to date from

KDOT and will receive the additional \$125,000 of funding from the County after the project has been completed.

#### **RECOMMENDATION:**

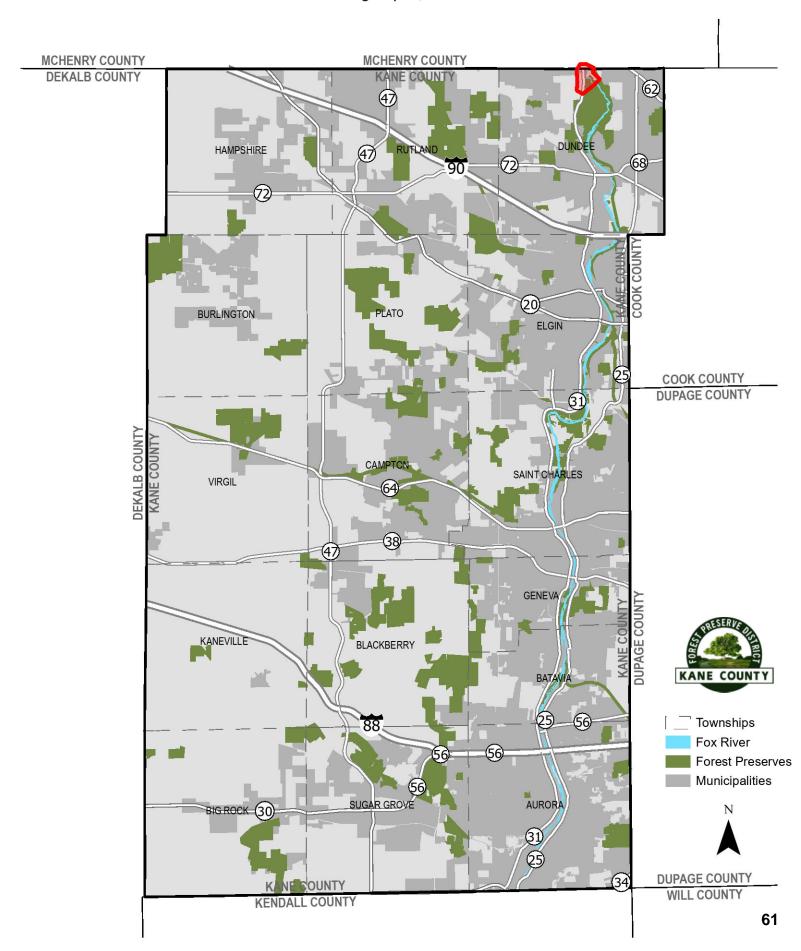
Staff recommends the Committee approve the base bid Midwest Excavators LLC. for Buffalo/Brunner Family Forest Preserve Site Improvements for \$603,724.60, plus a contingency of \$15,928.46 to cover any unanticipated additional costs that may arise during construction in an amount not to exceed \$619,653.06.

#### **ATTACHMENTS:**

Buffalo/Brunner Preserve Location Map
Proposed Buffalo/Brunner Site Improvement Plan
Abstract-Buffalo/Brunner Site Improvements.

## Buffalo Park F.P.

County Location Map Algonquin, IL

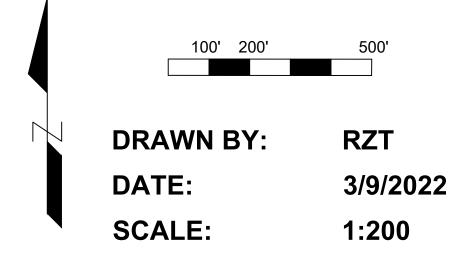






BUFFALO PARK /
BRUNNER FAMILY
FOREST PRESERVE

SITE IMPROVEMENT PLAN



#### **ABSTRACT OF BIDS**

#### **BUFFALO PARK/BRUNNER FAMILY FOREST PRESERVE SITE IMPROVEMENTS PROJECT**

SB-FP-12-2324

Sent to 68 vendors 4 Received

Bidders Name	Midwest Excavators, LLC	Baxter & Woodman, Inc.	Copenhaver Construction, Inc.	Innovation Landscape, Inc.
City, State	Wasco, IL	Crystal Lake, IL	Gilberts, IL	Oswego, IL
TOTAL Base Bid (Areas 1 :& 2) Specify	\$603,724.60	\$730,780.55	\$952,879.70	\$1,261,043.51
Alternate 1-Area 3A	\$164,844.00	\$208,680.75	\$179,790.00	\$453,970.06
Alternate 2-Area 3B	\$109,887.00	\$131,674.70	\$126,732.00	\$265,624.06
Alternate 3- Area 4	\$150,827.00	\$193,204.40	\$159,825.00	\$398,760.32
Total Base Bid + Alternate #1 + Alternate#2 + Alternate #3	\$1,029,282.60	\$1,264,340.40	\$1,419,226.70	\$2,379,397.95

I have certified that I have opened, read and recorded all bids received in response to the invitation.

**David Petschke, Chief Financial Officer** 

STATE OF ILLINOIS	)	
		SS.
COLINTY OF KANE	١	

#### FP RESOLUTION NO. TMP-24-2393

# RESOLUTION APPROVING A BID FOR THE INSTALLATION OF TWO (2) WATER CONTROL STRUCTURES

WHEREAS, the restoration of ecosystems native to Kane County, including prairie potholes and the importance of biodiversity, is critical to the mission of the Forest Preserve District; and

WHEREAS, the restoration of hydrology is best accomplished through the alteration of historic drain tiles, including removal and installation of in-line water control structures; and

WHEREAS, the installation of two in-line water control structures at Burlington Prairie Forest Preserve will allow for the recreation of an 8-acre prairie pothole surrounded by restored prairie and was bid by the District; and

WHEREAS, the lowest qualified bid was received from Hartstrand Water Solutions, LLC. of Rock Falls, Illinois in the amount of \$14,410. Additionally, \$2,500 will be set aside as contingency to cover any unforeseen costs that may arise during the project, for a total of \$16,910.

NOW, THEREFORE, BE IT RESOLVED by the Board of Commissioners of the Forest Preserve District of Kane County, Kane County, Illinois that the bid submitted by Hartsrand Water Solutions, LLC. of Rock Falls, Illinois in the amount of \$14,410 plus a contingency of \$2,500 for a total project cost not to exceed \$16,910 be, and hereby is, accepted and approved.

APPROVED AND PASSED on this 11th day of June, 2024.

Christopher Kious Myrna Molina
President, Kane Forest Preserve
Kane County, Illinois Kane County, Illinois



# **AGENDA MEMORANDUM**

**DATE:** May 30, 2024

**TO:** Forest Preserve District Planning and Utilization Committee

**FROM:** Patrick Chess, Director of Natural Resources

Ben Haberthur, Executive Director

**VIA:** David Petschke, Chief Financial Officer

**SUBJECT:** Presentation and Approval of Bid for the Installation of Two Water Control Structures at

**Burlington Prairie Forest Preserve** 

#### **PURPOSE:**

The purpose of this memorandum is to provide the Committee with information to consider the approval of a bid for the installation of two water control structures at Burlington Prairie Forest Preserve.

#### **BACKGROUND:**

Burlington Prairie FP is a 950 acre complex of tallgrass prairie mixed with various wetlands, including a sedge meadow/wet prairie complex comprising an Illinois State Nature Preserve. This large complex of community types currently supports populations of a variety of wildlife including state endangered reptiles and rare grassland birds like bobolinks. While some of these species are supported by the small remnant wetland present on site, the majority of the biodiversity present is located in the large restored prairies. Almost the entirety of the site was farmed historically and the process of restoration is ongoing. To enable farming, settlers installed drain tiles throughout the preserve. These buried tile lines collected sub-surface water and intentionally drained small wetlands. These tiles are still present today, where they continue to drain areas that would otherwise be wetlands.

The District has partnered with the USFWS Partners for Fish and Wildlife Program to evaluate two of these drained wetlands and develop a plan to restore the original hydrology. United States Fish and Wildlife Service (USFWS) staff have surveyed two wetlands and engineered plans that would create a combined 23 acres of surface water through the installation of new tile lines in concert with in-line water control structures. Construction on one of those potholes was completed in 2023 for \$32,690.

Bids were sought presently to restore the hydrology of the second pothole. Two in-line water control structures are required to rehydrate the area and will result in the creation of approximately 8 acres of surface water within a restored prairie.

The District advertised and sent bids to 23 vendors, with 1 responding. The lowest qualified bid was received from Hartstrand Water Solutions, LLC., of Rock Falls, Illinois in the amount of \$14,410. Staff recommends a contingency of \$2,500 to cover any unforeseen additional costs that may arise during this project.

Page 1 65

#### **FINANCIAL IMPACT:**

Funds totaling \$80,000 were budgeted in Fiscal Year 2023/24 for the Burlington Prairie FP Pothole Creation project. Following construction of the first wetland, \$47,310 remain available in Account #03-31-31-7060 Project #21002, which is sufficient to cover the expense of \$16,910 (\$14,410 bid plus \$2,500 contingency).

#### **RECOMMENDATION:**

Staff recommends the Committee approve the bid for the installation of two water control structures at Burlington Prairie FP provided by Hartstrand Water Solutions, LLC., of Rock Falls, Illinois for a total not to exceed \$16,910.

**ATTACHMENTS:** Bid Abstract

County Locator Map Project Area Map

66

# ABSTRACT OF BIDS BURLINGTON PRAIRIE WETLAND RESTORATION SB-FP-13-2324 Sent to 23 vendors 1 Received Hartstrand Water Solutions, LLC City, State Rock Falls, Illinois TOTAL COST \$14,410.00

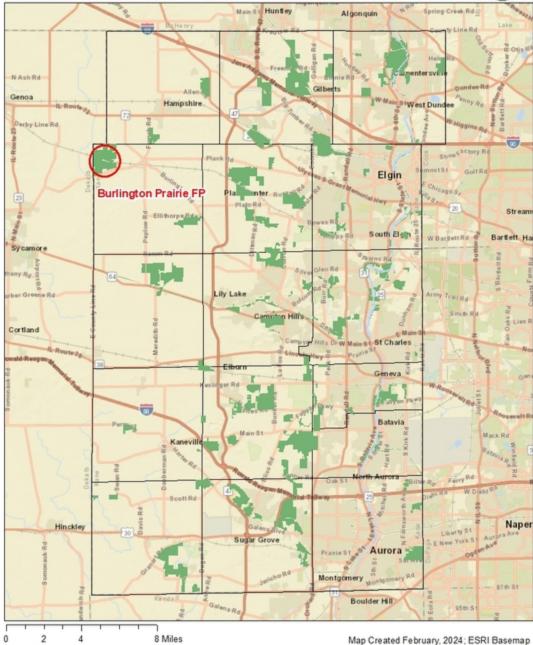
I have certified that I have opened, read and recorded all bids received in response to the invitation.

**David Petschke, Chief Financial Officer** 

## Wetland Restoration Kane County Locator Map







### Wetland Restoration Burlington Prairie Forest Preserve







STATE OF ILLINOIS	)	
		SS
COLINTY OF KANE	١	

#### FP RESOLUTION NO. TMP-24-2394

# RESOLUTION APPROVING A BID FOR THE CONSTRUCTION OF AN ELECTRIC FENCE

WHEREAS, , the restoration of ecosystems native to Kane County, including tallgrass prairie and the importance of grazing to that system, is critical to the mission of the Forest Preserve District; and

WHEREAS, the reintroduction of large-scale grazing is now best done by constructing pastures on restored grasslands; and

WHEREAS, the construction of a (6) six-foot electric fence for the purpose of creating a bison grazing pasture was bid by the District; and

WHEREAS, the lowest qualified bid was received from Provantage Systems, Inc. of St. Charles, Illinois in the amount of \$150,000. Additionally, \$15,000 will be set aside as contingency to cover any unforeseen costs that may arise during the project, for a total of \$165,000.

NOW, THEREFORE, BE IT RESOLVED by the Board of Commissioners of the Forest Preserve District of Kane County, Kane County, Illinois that the bid submitted by Provantage Systems, Inc. of St. Charles, Illinois in the amount of \$150,000 plus a contingency of \$15,000 for a total project cost not to exceed \$165,000 be, and hereby is, accepted and approved.

APPROVED AND PASSED on this 11th day of June, 2024.

Christopher Kious Myrna Molina
President, Kane Forest Preserve
Kane County, Illinois Kane County, Illinois



# **AGENDA MEMORANDUM**

**DATE:** May 30, 2024

**TO:** Forest Preserve District Planning and Utilization Committee

**FROM:** Patrick Chess, Director of Natural Resources

Ben Haberthur, Executive Director

**VIA:** David Petschke, Chief Financial Officer

**SUBJECT:** Presentation and Approval of Bid for the Construction of an Electric Fence at Burlington Prairie

Forest Preserve

#### **PURPOSE:**

The purpose of this memorandum is to provide the Committee with information to consider the approval of a bid for the construction of an electric fence at Burlington Prairie Forest Preserve for the purpose of creating a 32 acre bison grazing pasture.

#### **BACKGROUND:**

The tallgrass prairie once covered Illinois, and much of the Midwest, in an ocean of grass. These diverse and productive ecosystems persisted until 1837 and the invention of the steel plow. Prairies were rapidly plowed into rich agricultural fields, ultimately leaving Illinois with less than a tenth of a percent of its original 22 million acres of prairie.

Restoring tallgrass prairie has been one of the primary goals of the District and it now manages several thousand acres of grasslands. Key to the historic management of these grasslands was disturbance, primarily driven by two factors: fire and grazing. Fire has been reintroduced across the landscape by staff, but the grazing component is still missing.

Conservation efforts to preserve the North American bison have been wildly successful in the west, and more recently, conservation agencies within Illinois have started to reintroduce bison herds within their properties. The District is now faced with the opportunity to bring bison back to a restored prairie at Burlington Prairie Forest Preserve, aided by the acquisition of a \$90,100 grant from the Kane County Grand Victoria Riverboat fund to help construct the pasture fence.

The first step in the reintroduction process is to construct a fence around the future pasture. Specifications were created for the installation of both a 6 foot tall and an 8 foot tall woven wire fence. The fence would also contain three hot wires powered by solar panels as an additional deterrent to keep the bison contained. Discussions with current bison ranchers indicate that a 6 foot fence will be sufficient for containment and that the 8 foot height is not a necessary addition.

The District originally advertised in August, 2023 for the construction of this fence. The lowest qualified bid was received from Farm Way Fencing, LLC of Kingston, Illinois in the amount of \$144,859.76 and was awarded

Page 1

in October, 2023. In the interim, the bidder defaulted leading the District to re-bid the project. In March, 2024 the project was advertised with one bid received. The lowest qualified bid was received from Provantage Systems, Inc. of St. Charles, Illinois in the amount of \$252,865 for the 7,350 linear feet of fencing. Negotiations with the sole bidder allowed the District to reduce the linear feet of the fence to 5,280 feet and bring the cost for construction to \$150,000. Staff additionally recommends a contingency of \$15,000 to cover any unforeseen costs that may arise during this project.

#### **FINANCIAL IMPACT:**

Funds totaling \$144,859.76 were approved in October 2023 for the Bison Reintroduction project. All \$144,859.76 within Account #03-31-31-7060 Project #21009 remain, to cover the majority of the \$165,000 expense (\$150,000 bid plus \$15,000 contingency).

Funds totaling \$80,000 were budgeted in total for the Burlington Prairie FP Pothole Creation project. Construction of the second water control structure if approved would leave \$30,400 remaining in account 03-31-31-7060, project 21002. Transfer of the savings of this project in the amount of \$20,140.24 to account 03-31-31-7060, project 21009 will provide sufficient funds to cover the total project cost in an amount not to exceed \$165,000.

#### **RECOMMENDATION:**

Staff recommends the Committee approve the contract for the construction of an electric fence for the purpose of creating a bison grazing pasture provided by Provantage Systems, Inc. of St. Charles, Illinois for a total not to exceed \$165,000.

**ATTACHMENTS:** Bid Abstract

County Locator Map Project Area Map

Page 2

**72** 

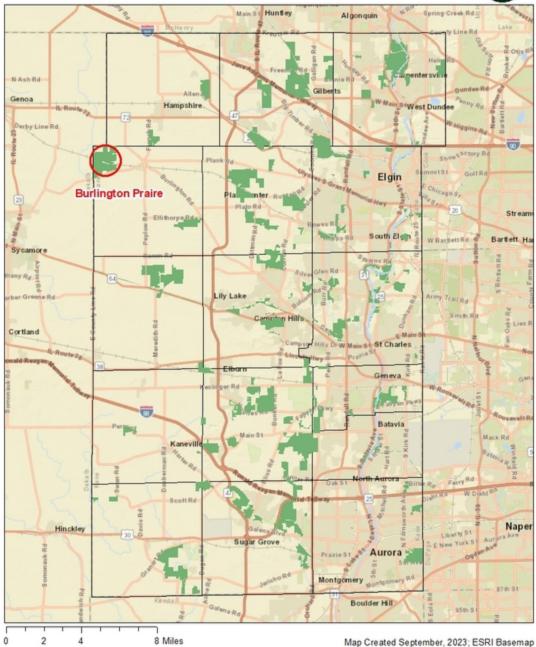
ABSTRACT	OF BIDS
Electric Fence Fabricati	on and Installation
SB-FP-08-2324	Sent to 11 vendors 1 Response
Bidders Name	Provantage Systems, Inc.
City, State	St. Charles, IL
5280 Ft Fabrication and Installation Electric Fence (revised offer)	\$150,000.00

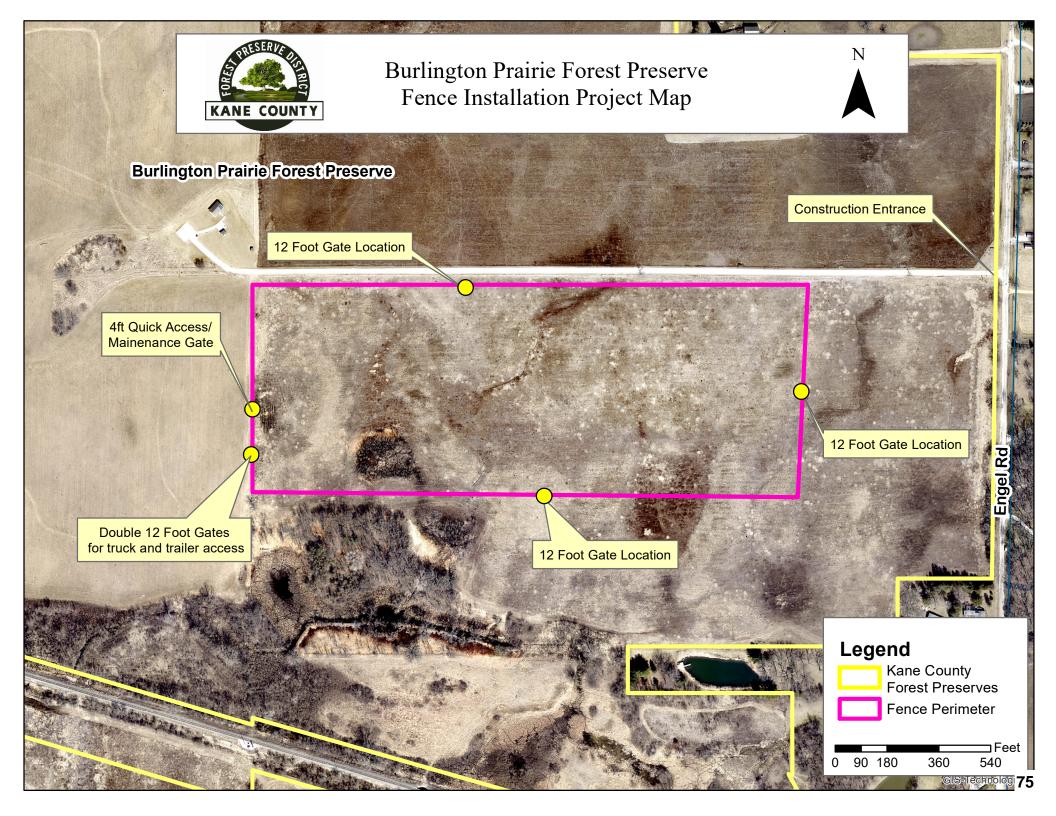
I have certified that I have opened, read and recorded all bids received in response to the invitation.

**David Petschke , Chief Financial Officer** 

#### Burlington Prairie F.P. Kane County Locator Map







STATE OF ILLINOIS	)	
		SS
COLINTY OF KANE	١	

#### **REPORT NO. TMP-24-2419**

#### **REPORTS**

A. BOND INVESTMENT ANALYSIS REPORT THROUGH APRIL 2024
B. CASH & INVESTMENT REPORT THROUGH APRIL 2024
C. INCOME STATEMENT THROUGH APRIL 2024

#### FOREST PRESERVE DISTRICT OF KANE COUNTY **April**, 2024

#### LAND ACQUISITION FUND

<b>PRIOR</b>	PUR	CHAS	ES:
--------------	-----	------	-----

Township		Dragowyo Nomo	Danda	Data	A = = = =	Dries Dev Asse	Denoted Value		Durahasa Drias
Township	•	Preserve Name	Bonds	Date	Acres	Price Per Acre	Donated Value	-	Purchase Price
Sugar Grove		Sauer Family Prairie Kame	2017A	10/6/2017	71.48	•		\$	864,087.66
Burlington	Faber	Cardinal Creek	2017A	11/15/2017	12.25	\$14,363.35		\$	175,951.06
Big Rock	Baldridge- Huiner Holdings LLC	Needham Woods	2017A	11/28/2017	28.40	\$12,491.75		\$	354,765.76
Big Rock	Baldridge- Ernest & Martha Baldridge	Needham Woods	2017A	11/28/2017	28.44	\$12,524.41		\$	356,194.08
Big Rock	Baldridge- Anderson/Dearvil etc.	Needham Woods	2017A	11/28/2017	28.40	\$10,252.69		\$	291,176.32
Rutland	Lueth Property	Binnie Woods	2017A	12/7/2017	82.66	\$12,494.41		\$	1,032,788.06
Plato	Chicago Title Land Trust Co.	Muirhead Springs	2017A	12/15/2017	53.18	\$11,947.62		\$	635,374.65
Aurora	Strzelecki Property	Oakhurst	2017A	12/21/2017	4.69	\$67,770.10		\$	317,841.79
Blackberry	Cloonara-Hughes Property	Johnson's Mound	2017A	12/29/2017	150.38	\$33,795.18		\$	5,082,119.78
Blackberry	Cloonara-Hughes Property	Johnson's Mound	N/A	12/29/2017	61.67	\$34,052.21	\$ 2,100,000.00		
Elgin	Edwards Property Donation		N/A	12/4/2017	25.74	\$20,000.00	\$ 514,800.00		
Plato	Winkleman	Bowes Creek Woods	2017A	1/12/2017	55.60	\$12,527.93		\$	696,552.97
Burlington	Lenkaitis Property	Cardinal Creek	2017B	1/26/2017	120.92	\$12,816.43		\$	1,549,762.44
St Charles	Imhoff/ Kelley Property	LeRoy Oakes	2017A	2/8/2017	22.24	\$7,030.70		\$	156,362.77
Plato	Butts Family Farm	Muirhead Springs	2017B	3/15/2017	110.84	\$11,770.52		\$	1,304,644.14
Aurora	Chicago Premium Outlets		N/A	2/16/2018	75.00	\$5,000.00	\$ 375,000.00		
Big Rock	Baumez	Big Rock	2017A	3/28/2018	82.77	\$12,135.40		\$	1,004,446.82
St Charles	THG Properties LLC	Ferson Creek	2017A	5/24/2018	17.00	\$14,394.13		\$	244,700.19
Dundee	Meadowdale	Raceway Woods	2017A	6/27/2018	7.00	\$71,551.10		\$	500,857.71
Dundee	Urban Property	Fox River Shores	2017A	7/26/2018	0.24	\$72,583.88		\$	17,420.13
Dundee	Bischof Property	Fox River Shores	2017A	7/26/2018	0.26	\$143,655.54		\$	37,350.44
Rutland	Plote Property	Binnie Woods	2017A	7/26/2018	1.35	\$12,993.36		Ś	17,541.03
	Riemer Property near mission hills	Ferson Creek	2017A	8/13/2018	60.00	\$12,947.43		\$	776,846.00
Dundee	Unimproved Besinger Properties	Raceway Woods	2017A	8/15/2018	86.00	\$20,805.17		\$	1,789,244.56
Batavia	Basler Property Montesorri School	Glenwood	2017A	8/8/2018	1.92	\$20,512.50		¢	39,384.00
Plato	Roberts-Huerth Trust & Vogel Trust	Muirhead Springs	2017A	10/25/2018	81.18	\$11,224.06		ç	911,169.38
Plato	Roberts-Huerth Trust & Vogel Trust	Muirhead Springs	2017A 2017B	10/25/2018	79.86			ې د	896,347.74
St Charles	Conserv. Found. Pheasant Meadows	Fox River Bluff	2017B 2017A			\$11,223.99		ې د	
				11/29/2018	12.50	\$1,425.34		ې د	17,816.78
Dundee	Conserv. Found. Holzer Property	Helm Woods	2017A	3/6/2019	14.40	\$2,946.50		۶ ج	42,429.58
Elgin	Siljestrom Property	Bowes Creek Woods	2017A	4/4/2019	23.00	\$17,344.01		\$	398,912.12
Campton	Hawkins	Campton Forest Preserve	2017A	5/29/2019	60.16	\$19,987.06		\$	1,202,421.47
Big Rock	Gwinn Oaks	Big Rock	2017A	6/28/2019	113.00	\$10,611.19		\$	1,199,065.01
Rutland	County Red Slips	Freeman Kame	2017A	8/27/2019	0.60	\$853.33		\$	512.00
Dundee	Spiegler Trust	Sleepy Hollow Ravine	2017A	11/15/2019	7.25	\$20,785.34		\$	150,693.70
Rutland	Stade Property	Binnie Forest Preserve	2017A	12/13/2019	67.73	\$14,988.21		\$	1,015,151.62
Rutland	Johnson Little Acres	Freeman Kame	2017A	1/13/2020	11.37	\$3,963.59		\$	45,066.07
Rutland	Belom Property	Binnie Forest Preserve	2017A	1/31/2020	100.00	\$11,990.98		\$	1,199,097.70
Big Rock	Shaw Property	Prairie Kame-Sauer Family	2017A	5/13/2020	118.35	\$10,869.71		\$	1,286,430.75
Sugar Grove	Knierim Property- Nickels Farm	Hannaford Woods	2017A	8/12/2020	13.18	\$19,126.66		\$	252,089.41
Campton	Tangalos Property	Great Western Trail	2017A	8/17/2020	56.36	\$8,877.64		\$	500,343.58
Elburn	Sisko Property	Grunwald Farms	2017A	8/20/2020	11.70	\$29,986.90		\$	350,846.73
Elburn	Urich Property	Johnson's Mound	2017A	10/29/2020	24.98	\$25,590.15		\$	639,242.01
Rutland	Harrigan Farm / Rutland Farm LLC	Rutland Forest Preserve	2017A	12/16/2020	172.52	\$14,970.44		\$	2,582,684.49
Aurora	Sanchez Property	Oakhurst Forest Preserve	2017A	12/1/2020	0.29	\$37,534.79		\$	10,885.09
Rutland	Kane County, As Trustee	Freeman Kame- Meagher	2017A	1/20/2021	0.81	\$632.10		\$	512.00
St Charles	Kane County, As Trustee	Riverbend St. Charles	2017A	1/20/2021	0.12	\$4,266.67		\$	512.00
St Charles	Kane County, As Trustee	Riverbend St. Charles	2017A	1/20/2021	0.05	\$10,240.00		\$	512.00
Rutland	Reedy Property	Binnie Forest Preserve	2017A	6/30/2021	79.54	\$17,876.10		\$	1,421,775.52
Aurora	Hoffer Living Trust	Oakhurst Forest Preserve	2017A	3/24/2022	0.17	\$27,802.00		Ś	4,726.34
Batavia	Reckinger Property	Dick Young Forest Preserve	2017A	6/1/2022	21.84	\$11,071.61		Ś	241,792.92
Big Rock	Breon Property	Big Rock Forest Preserve	2017A	7/27/2022	49.68	\$13,495.67		\$	670,438.02
Hampshire	Colby/Scarpelli Property	Hampshire South Forest Preserve	2017A	11/14/2022	30.68	\$14,203.06		\$	435,749.93
Hampshire	Doetsch Property	Hampshire South Forest Preserve	2017A 2017A	11/23/2022	99.65	\$13,933.48		\$	1,388,457.10
Batavia	Dow Property	Dick Young Forest Preserve	2017A	2/8/2023	99.03	\$13,333.40		ر خ	461,328.14
Batavia		_	2017A 2017B	2/8/2023	23.80	\$20,138.02		ç	461,328.14 17,956.70
	Dow Property County Ped Sline - Watsoka Ave	Dick Young Forest Preserve	2017D		0.09			ې خ	512.00
St Charles	County Red Slips - Watseka Ave	Stony Crook	2047D	2/13/2023		\$5,688.89		ې د	
Plato	Neville Property	Stony Creek	2017B	4/28/2023	52.15	\$20,709.61		<u>۲</u>	1,080,005.93
Blackberry	Norris Property	Lake Run FP	2017B	5/26/2023	88.11	\$12,500.41		<b>&gt;</b>	1,101,411.21
Batavia	Dow (2) Poperty	Dick Young Forest Preserve	2017B	7/21/2023	94.60	\$13,821.51		>	1,307,514.77
	Tota	al			2,698.14		\$ 2,989,800.00	\$	38,079,822.17
AVAILABLE	FUNDS:								
					on-Referendu	ım Monies		\$	5,348,656.86

Total Funds Available		\$ 8,794,431.62
	2017B Bond Proceeds MM- Taxable	\$ 3,445,774.76
	Non-Referendum Monies	\$ 5,348,656.86

Professional Services/Taxes \$ 250,000.00 8,544,431.62 BALANCE \$

# **Construction & Development Funds Available**

Description	Amount
Total Construction & Development Non-Referendum Funds	\$ 4,696,691.10
2017A- Saint Charles Bank Non-Taxable Funds MM	\$ 4,396,220.90
Carpentersville Dam Grant Revenue	\$ (516,805.03)
Total Development Funds Available	\$ 8,576,106.97

<sup>\*2017</sup>A- Nontaxable

<sup>\*\*2017</sup>B- Taxable

#### Forest Preserve District of Kane County Cash & Investment Report Period Ending 04/30/2024

Cash & Investment Balance by Fund:	01- General Fund	02- IMRF Fund	03- Construction & Development Fund	04- Debt Service Fund	05- Land Acquisition Fund	06- Insurance Liability Fund	07- Events & Cultural Fund	08- Social Security Fund	11- Mitigation Fund	Total Cash & Investments
Cash	10,729,296.69	3,887.77	4,696,691.10	7,573,038.76	5,348,656.86	-	390,584.00	-	3,267,772.59	32,009,927.77
Sawyer Falduto Investments	2,228,345.87	-	-	-	-	-	2,228,345.86	-	-	4,456,691.73
2017A Referendum Non-Taxable		-	4,396,220.90	-	-	-		-	-	4,396,220.90
2017B Referendum Taxable	-	-	-	-	3,445,774.76	-	-	-	-	3,445,774.76
Total Cash & Investments	12,957,642.56	3,887.77	9,092,912.00	7,573,038.76	8,794,431.62	-	2,618,929.86	-	3,267,772.59	44,308,615.16
Less Restrictions on Cash:										
Sawyer Falduto Investments	(2,228,345.87)	-	-	-	-	-	(2,228,345.86)	-	-	(4,456,691.73)
Carpentersville Dam Grant Revenue	-	-	(516,805.03)	-		-		-	-	(516,805.03)
Available Funds	10,729,296.69	3,887.77	8,576,106.97	7,573,038.76	8,794,431.62	-	390,584.00		3,267,772.59	39,335,118.40

# Forest Preserve District of Kane County Cash & Investment Report Period Ending 04/30/2024

#### **BREAKDOWN BY BANK:**

	P	Per Bank Recs
IMET Pooled Cash XX-101		9,909,413.35
First American Pooled Cash		819,883.34
Sawyer Falduto Investments		2,228,345.87
01- General Fund Total:	\$	12,957,642.56
IMET Pooled Cash XX-101		3,887.77
First American Pooled Cash		
02- IMRF Fund Total:	\$	3,887.77
IMET BondsXX-202		-
IMET 2017A Non-Taxable Referendum		4,396,220.90
IMET Pooled Cash XX-101		4,696,691.10
First American Pooled Cash		-
03- Construction & Development Fund Total:	\$	9,092,912.00
IMET Pooled Cash XX-101		823,043.47
IMET BondsXX-202		-
IMET Bonds XX-201		6,749,995.29
First American Pooled Cash		
04- Debt Service Fund Total:	\$	7,573,038.76
IMET BondsXX-202		-
IMET 2017A Non-Taxable Referendum		-
IMET 2017B Taxable Referendum		3,445,774.76
IMET Pooled Cash XX-101		5,348,656.86
First American Pooled Cash		
05- Land Acquisition Fund Total:	\$	8,794,431.62
IMET Pooled Cash XX-101		-
First American Pooled Cash		-
06- Insurance Liability Fund Total:	\$	-
IMET Pooled Cash XX-101		390,584.00
First American Pooled Cash		-
Sawyer Falduto Investments		2,228,345.86
07- Events & Cultural Fund Total	\$	2,618,929.86
IMET Pooled Cash XX-101		-
First American Pooled Cash		-
08- Social Security Fund Total:	\$	-
IMET Pooled Cash XX-101		3,267,772.59
First American Pooled Cash		
11- Mitigation Fund Total:	\$	3,267,772.59
Grand Total All Cash & Investments:	\$	44,308,615.16



Through 04/30/24
Detail Listing
Include Rollup Account/Rollup to Account

Recommendate   Reco				Annual	MTD	YTD	Budget Less	% of	Prior Year	
Part	Account	Account Description		Budget Amount	Actual Amount	Actual Amount	YTD Actual	Budget	Total Actual	
Fund	Fund Category	Governmental Funds								
Content   Property   Face	,									
REVISION   REVISION   REPORT   Tax   Report   Tax   S.786,59.00   43,542.06   502,130.8   76,445.22   87   922,280.92   70,000	, ,									
Semenal Property Tax										
Solite Replacement Tax   S78,659,00   43,942,95   50,213.08   75,445.92   87   922,280.92				7.864.331.00	(25.536.41)	7.912.595.27	(48.264.27)	101	7.432.104.89	
		. ,								
Agustroent to Accured Income   .00   .2,012.43   7,007.67   (7,07.67)   +++   1,395.15     3032   Schwab Gain/ (Losa) in Investment   .00   (4,732.41)   38,437.30   38,437.30   +++   (32,066.93)     3031   Local Grants   .6,600.00   .25,300.00   128,520.00   35,480.00   .71   166,894.00     3039   Camping - South   .00   .00   .02,330.00   .128,520.00   .03,480.00   .71   .166,894.00     3041   Miscellaneous Income   .00   .00   .00   .00,343.01   .70   .70   .715,414.81     3042   Special Events   .65,000.00   .27,000.00   .9,022.00   .622.00)   .10   .8,424.00     3044   Rentals-Properties   .65,000.00   .85,000.00   .27,000.00   .00   .00   .00   .00     3046   Rentals-Properties   .65,000.00   .75,000.00   .00   .00   .00   .00     3046   Rentals-Superies Cardens   .75,500.00   .85,000.00   .629.00   .1,300.00   .83   .7,800.00     3058   Camping - North   .305,000.00   .51,056.00   .223,865.00   .81,135.00   .73   .291,684.21     3051   Rentals-Apriculture   .982,291.00   .65,232.50   .21,48,784.02   .166,503.02   .17   .974,396.25     3052   Shelter Reservations   .30,000.00   .50,555.00   .291,000   .1,900.00   .44   .40,380.00     3053   .60if Courses   .00   .00   .00   .00   .00   .1,900.00   .44   .40,380.00     3052   Reservations - Erewster Creek   .20,000   .00   .00   .00   .00   .00   .00   .40   .40,380.00     3053   .60if Courses   .20,000   .20,000   .00   .00   .00   .00   .00   .40   .40,380.00     3054   Reservations - Erewster Creek   .20,000   .20,000   .00   .1,900.00   .1,900.00   .37   .28,000.00     3052   Reservations - Erewster Creek   .20,000   .20,000   .00				•	•	·	•		•	
1022   Schwale Gain/ (Loss) on Investment   0.0				•	•	·			•	
					•	•	,		•	
Camping - South   182,000.00						,				
Miscellaneous Income   100,000,000   13,74-64   69,656.99   30,343.01   70   152,414.81				·		•	•		•	
3042         Special Events         8,00,00         2,700,00         9,022,00         (522,00)         106         8,424,00           3044         Rentals - Properties         65,000,00         3,600,00         42,434,96         22,565,04         65         65,000,00           3048         Rentals - Spanese Gerdens         7,5500,00         850,00         6,250,00         1,300,00         83         7,800,00           3048         Rentals - Spanese Gerdens         75,500,00         0         5,000,00         100         75,000,00           3050         Camping - North         305,000,00         1,1,056,00         223,865,00         81,135,00         73         291,684,21           3051         Rentals - Agriculture         982,291,00         65,232,50         1,148,794,02         (166,503,02)         117         974,396,25           3052         Shetter Reservations         31,000,00         0         0         0         0         0         0         40,380,00           3061         Carse Reservations - Stewater Creeke         20,000,00         2,751,00         33,926,68         13,926,68         170         34,138,25           3062         Reservations - Stewater Creeke         22,000,00         0         14,050,00         11,950,00 <td></td> <td></td> <td></td> <td>•</td> <td>•</td> <td></td> <td>•</td> <td></td> <td>•</td> <td></td>				•	•		•		•	
Rentals - Properties   65,000.00   3,600.00   42,434.96   22,556.04   65   65,034.96   3045   Rentals - Japanese Gardens   7,550.00   6,000.00   75,000.00   1,000   0 100   75,000.00   1,000   100   75,000.00   1,000   1				•	•		•	106	•	
3048         Rentals- Japanese Gardens         7,550.00         850.00         6,250.00         1,300.00         83         7,800.00           3048         Rentals- Strikers Club         75,000.00         0.0         75,000.00         0.0         100         75,000.00           3051         Camping - North         305,000.00         51,056.00         223,865.00         81,135.00         73         291,684.21           3052         Shelter Reservations         31,000.00         65,335.00         29,100.00         1,900.00         94         40,380.00           3053         Golf Courses         0.0         0.0         0.0         0.0         ++         137,500.00           3061         Reservations - Programs         20,000.00         1,500.00         13,900.00         37         28,000.00           3061         Reservations - Creekbend         20,000.00         1,500.00         11,950.00         54         12,575.00           3062         Reservations - Creekbend         22,000.00         1,500.00         11,950.00         54         12,575.00           307         Sale of Material         90,000.00         33,549.58         351,794.82         70,979.18         83         410,460.27           3080         Police Fines <td></td> <td>•</td> <td></td> <td>•</td> <td></td> <td>,</td> <td></td> <td></td> <td></td> <td></td>		•		•		,				
3048         Rental- Strikers Club         75,000.00         0.00         75,000.00         0.00         75,000.00           3050         Camping - North         305,000.00         50,500.00         223,865.00         81,135.00         73         291,684.21           3051         Rentals- Agriculture         982,291.00         65,532.00         14,8794.02         (166,503.02)         117         974,396.25           3052         Shelter Reservations         31,000.00         6,535.00         29,100.00         1,900.00         94         40,380.00           3053         Golf Courses         0.00         0.0         0.0         0.0         0.0         +++         137,500.00           3060         Nature Center Programs         20,000.00         2,751.00         13,932.68         170         34,138.25           3061         Reservations - Greekberd         20,000.00         1,500.00         10,970.00         19,030.00         37         28,000.00           3065         FVIA - License Fee         422,774.00         35,489.58         351,794.82         70,997.18         83         410,460.27           3070         Sale of Material         12,000.00         79.00         18,597.55         65,737.21         37         66,672.55		·		•			•			
3050   Camping - North   305,000.00   51,056.00   223,865.00   81,135.00   73   291,684.21     3051   Rentals- Agriculture   982,291.00   65,232.50   1,148,794.02   (166,503.02)   117   974,396.25     3052   Shelter Reservations   31,000.00   6,535.00   29,100.00   1,900.00   94   40,380.00     3053   Golf Courses   0.00   0.00   0.00   0.00   +++   137,500.00     3060   Nature Center Programs   20,000.00   2,751.00   33,926.68   (13,926.68)   170   34,138.25     3061   Reservations - Brewster Creek   30,000.00   1,050.00   10,970.00   19,030.00   37   28,000.00     3062   Reservations - Creekbend   26,000.00   0.00   14,050.00   11,950.00   54   12,575.00     3065   FVIA - License Fee   422,774.00   35,489.58   351,794.82   70,979.18   83   410,460.27     3070   Sale of Material   90,000.00   0.00   33,262.79   56,737.21   37   68,672.55     3080   Police Fines   12,000.00   793.00   18,597.55   (6,597.55)   155   14,015.00     3080   Police Fines   10,000.00   793.00   18,597.55   (6,597.55)   155   14,015.00     4010   Full Time Salaries   4,994,959.00   363,192.69   4,041,832.99   953,126.01   81   4,617,488.3     4002   Part-Time Salaries   493,203.00   20,596.71   364,951.58   128,251.42   74   379,983.45     4001   Full Time Salaries   493,203.00   20,596.71   364,951.58   128,251.42   74   379,983.45     4002   Part-Time Salaries   493,203.00   20,596.71   364,951.58   128,251.42   74   379,983.45     4003   Per Diem   9,100.00   750.00   5,160.00   3,940.00   57   8,130.00     4051   Vehicle Allowance   9,100.00   750.00   1,500.00   83   9,750.00     5001   Conferences & Meetings   33,100.00   1,254.31   26,454.79   6,645.21   80   21,474.47     5010   Audit Management Services   26,500.00   0.00   22,700.00   3,800.00   86   23,300.00     5020   Organization Support   105,500.00   23,750.00   6,500.00   9,000.00   91   79,500.00     5020   Organization Support   6,900.00   2,97,000.00   11,196.00   6,000.00   6,000.00   6,000.00     5020   1,100.00   1,100.00   1,100.00   1,100.00   1,100.00   1,10		•		•		·	•			
Section   Sect		Camping - North		•		·			•	
3052   Shelter Reservations   31,000.00   6,535.00   29,100.00   1,900.00   94   40,380.00     3053   Golf Courses   0.00   0.00   0.00   0.00   +++   137,500.00     3060   Nature Center Programs   20,000.00   2,751.00   33,926.68   (13,926.68)   170   34,138.25     3061   Reservations - Brewster Creek   30,000.00   1,500.00   10,970.00   19,030.00   37   28,000.00     3062   Reservations - Creekbend   26,000.00   0.00   14,050.00   11,950.00   54   12,575.00     3065   FVIA - License Fee   422,774.00   35,489.58   351,794.22   70,979.18   83   410,460.27     3070   Sale of Material   90,000.00   0.00   33,262.79   56,737.21   37   68,672.55     3080   Police Fines   12,000.00   793.00   18,597.55   (6,597.55)   155   14,015.00     3072   Change in Terminal Reserve   20,000.00   793.00   18,597.55   (6,597.55)   155   14,015.00     4081   FUIT Ime Salaries   4,994.959.00   \$74,036.55   \$11,210,448.65   (\$21,743.66)   102%   \$11,297.612.79     EVENSE   4001   Pult Time Salaries   4,994.959.00   363,192.69   4,041,832.99   953,126.01   81   4,617,148.93     4002   Part-Time Salaries   493,203.00   20,596.71   364,951.58   128,251.42   74   379,983.45     4003   Per Diem   9,100.00   720.00   5,160.00   3,940.00   57   8,130.00     4051   Vehicle Allowance   9,100.00   750.00   7,500.00   3,940.00   57   8,130.00     4051   Vehicle Allowance   9,100.00   750.00   7,500.00   3,940.00   57   8,130.00     4051   Vehicle Allowance   9,100.00   750.00   7,500.00   3,940.00   57   8,130.00     4051   Vehicle Allowance   9,100.00   750.00   7,500.00   3,940.00   57   8,130.00     5001   Conferences & Meetings   3,3100.00   1,625.43   26,454.79   6,645.21   80   21,474.47     5010   Audit Management Services   26,500.00   23,750.00   9,000.00   9,000.00   91   79,500.00     5020   Organization Support   105,500.00   2,999.81   57,733.75   11,266.25   84   85,791.92     5031   Bench & Tree Program   4,000.00   2,999.81   57,733.75   11,266.25   84   85,791.92     5031   Bench & Tree Program   4,000.00   2,999.81   57,733				•		·	•		•	
3053         Golf Courses         .00         .00         .00         .00         +++         137,500.00           3060         Nature Center Programs         20,000.00         2,751.00         33,926,688         (13,926,68)         170         34,138.25           3061         Reservations - Brewster Creek         30,000.00         1,500.00         10,970.00         19,030.00         37         28,000.00           3062         Reservations - Creekbend         26,000.00         .00         14,050.00         11,950.00         54         12,575.00           3065         FVIA - License Fee         422,774.00         35,489.58         351,794.82         70,979.18         83         410,460.27           3070         Sale of Material         90,000.0         0.0         0.0         33,262.79         56,737.21         37         68,672.55           3080         Police Fines         12,000.0         793.00         18,597.55         (6,597.55)         155         14,015.00           3092         Change in Terminal Reserve         .00         .00         .00         .00         .00         .00         .00         .00         .00         .10         .00         .00         .10         .00         .00         .00         .		_		•					•	
Nature Center Programs   20,000.00   2,751.00   33,926.68   (13,926.68)   170   34,138.25     3061   Reservations - Brewster Creek   30,000.00   1,500.00   10,970.00   19,030.00   37   28,000.00     3062   Reservations - Creekbend   26,000.00   1,500.00   14,050.00   11,950.00   54   12,575.00     3065   FVIA - License Fee   26,000.00   35,489.58   351,794.82   70,979.18   83   410,460.27     3070   Sale of Material   90,000.00   0.00   33,262.79   56,737.21   37   68,672.55     3080   Police Fines   12,000.00   793.00   18,597.55   (6,597.55)   155   14,015.00     7090   7090   7090   7090   7090   7090   7090   7090   7090     REVENUE TOTALS   10,992,705.00   \$271,036.55   \$11,210,448.66   \$(\$217,743.66)   102%   \$11,297,612.79     EVENSE   10,992,705.00   \$271,036.55   \$11,210,448.66   \$(\$217,743.66)   102%   \$11,297,612.79     4001   FUIL Time Salaries   4,994,959.00   363,192.69   4,041,832.99   953,126.01   81   4,617,148.93     4002   Part-Time Salaries   493,203.00   20,596.71   364,951.58   128,251.42   74   379,983.45     4010   Overtime   29,800.00   1,039.90   31,782.88   (1,982.88)   107   21,277.91     4050   Per Diem   9,100.00   720.00   5,160.00   3,940.00   57   8,130.00     4051   Vehicle Allowance   9,000.00   750.00   7,500.00   1,500.00   38   9,750.00     5001   Conferences & Meetings   33,100.00   1,625.43   26,454.79   6,645.21   80   21,474.47     5010   Audit Management Services   26,500.00   0.00   22,700.00   3,800.00   86   23,300.00     5020   Organization Support   105,500.00   2,999.81   57,733.75   11,266.25   84   85,791.92     5031   Bench & Tree Program   7,000.00   2,999.81   57,733.75   11,266.25   84   85,791.92     5031   Bench & Tree Program   7,000.00   0.00   11,1196.00   (4,196.00)   160   3,096.00				•	•	·			•	
3061         Reservations - Brewster Creek         30,000.00         1,500.00         10,970.00         19,030.00         37         28,000.00           3062         Reservations - Creekbend         26,000.00         .00         11,950.00         11,950.00         54         12,575.00           3065         FVIA - License Fee         422,774.00         35,489.58         351,794.82         70,979.18         83         410,460.27           3070         Sale of Material         90,000.00         .00         33,262.79         56,737.21         37         68,672.55           3080         Police Fines         12,000.00         793.00         18,597.55         (6,597.55)         155         14,015.00           3092         Change in Terminal Reserve         12,000.00         0.0         0.0         0.0         10.0         +++         (16,747.00)           ***EVENUS**         ***EVENUS****EVENUS**         ***EVENUS****EVENUS***		Nature Center Programs						170	•	
3062         Reservations - Creekbend         26,000.00         .00         14,050.00         11,950.00         54         12,575.00           3065         FVIA - License Fee         422,774.00         35,489.58         351,794.82         70,979.18         83         410,460.27           3070         Sale of Material         90,000.00         .00         33,262.79         56,737.21         37         68,672.55           3080         Police Fines         12,000.00         793.00         18,597.55         (6,597.55)         155         14,015.00           3092         Change in Terminal Reserve         200         0.00         0.00         0.00         0.00         1.00         1.00         1.00         1.00         1.00         1.00         1.00         1.00         1.00         1.00         1.00         1.00         1.00         1.00         1.00         0.00         0.00         1.00 <td>3061</td> <td>_</td> <td></td> <td>•</td> <td></td> <td></td> <td></td> <td>37</td> <td></td> <td></td>	3061	_		•				37		
3065         FVIA - License Fee         422,774.00         35,489.58         351,794.82         70,979.18         83         410,460.27           3070         Sale of Material         90,000.00         0.0         33,262.79         56,737.21         37         68,672.55           3080         Police Fines         12,000.00         793.00         18,597.55         (6,597.55)         155         14,015.00           3092         Change in Terminal Reserve         20.00         0.00         0.0         0.0         1.00         1.00         0.0         0.0         1.00         1.00         1.00         1.00         1.00         0.0         0.0         0.0         1.00         1.00         0.0         0.0         0.0         1.00         1.00         0.0         0.0         0.0         1.00         1.00         0.00         0.0         0.0         0.0         1.00         1.00         0.0         0.0         0.0         1.00         1.00         0.00         0.0         0.0         1.00         1.00         1.00         1.00         1.00         1.00         1.00         1.00         1.00         1.00         1.00         1.00         1.00         1.00         1.00         1.00         1.00	3062	Reservations - Creekbend		•	•	·	•	54	•	
3070         Sale of Material         90,000.00         .00         33,262.79         56,737.21         37         68,672.55           3080         Police Fines         12,000.00         793.00         18,597.55         (6,597.55)         155         14,015.00           3092         Change in Terminal Reserve         10.00         .00         .00         .00         +++         (16,747.00)           EXPENSE           4001         Full Time Salaries         4,994,959.00         363,192.69         4,041,832.99         953,126.01         81         4,617,148.93           4002         Part-Time Salaries         493,203.00         20,596.71         364,951.58         128,251.42         74         379,983.45           4010         Overtime         29,800.00         1,039.90         31,782.88         (1,982.88)         107         21,277.91           4050         Per Diem         9,100.00         720.00         5,160.00         3,940.00         57         8,130.00           4051         Vehicle Allowance         9,000.00         750.00         7,500.00         1,500.00         83         9,750.00           5010         Conferences & Meetings         33,100.00         1,625.43         26,454.79         6,645.21	3065	FVIA - License Fee		•	35,489.58	·	•	83	•	
1,000.00   793.00   18,597.55   (6,597.55)   155   14,015.00   1	3070	Sale of Material		90,000.00	.00	·	56,737.21	37	68,672.55	
Change in Terminal Reserve   Change in Terminal Reserve   Stropper   Stropp	3080	Police Fines		•		•	•	155	•	
EXPENSE           4001         Full Time Salaries         4,994,959.00         363,192.69         4,041,832.99         953,126.01         81         4,617,148.93           4002         Part-Time Salaries         493,203.00         20,596.71         364,951.58         128,251.42         74         379,983.45           4010         Overtime         29,800.00         1,039.90         31,782.88         (1,982.88)         107         21,277.91           4050         Per Diem         9,100.00         720.00         5,160.00         3,940.00         57         8,130.00           4051         Vehicle Allowance         9,000.00         750.00         7,500.00         1,500.00         83         9,750.00           5001         Conferences & Meetings         33,100.00         1,625.43         26,454.79         6,645.21         80         21,474.47           5010         Audit Management Services         26,500.00         .00         22,700.00         3,800.00         86         23,300.00           5020         Organization Support         105,500.00         23,750.00         96,500.00         9,000.00         91         79,500.00           5031         Bench & Tree Program         7,000.00         0.00         11,196.00	3092	Change in Terminal Reserve		.00	.00	.00		+++	(16,747.00)	
EXPENSE           4001         Full Time Salaries         4,994,959.00         363,192.69         4,041,832.99         953,126.01         81         4,617,148.93           4002         Part-Time Salaries         493,203.00         20,596.71         364,951.58         128,251.42         74         379,983.45           4010         Overtime         29,800.00         1,039.90         31,782.88         (1,982.88)         107         21,277.91           4050         Per Diem         9,100.00         720.00         5,160.00         3,940.00         57         8,130.00           4051         Vehicle Allowance         9,000.00         750.00         7,500.00         1,500.00         83         9,750.00           5001         Conferences & Meetings         33,100.00         1,625.43         26,454.79         6,645.21         80         21,474.47           5010         Audit Management Services         26,500.00         .00         22,700.00         3,800.00         86         23,300.00           5020         Organization Support         105,500.00         23,750.00         96,500.00         9,000.00         91         79,500.00           5031         Bench & Tree Program         7,000.00         0.00         11,196.00		•	REVENUE TOTALS	\$10,992,705.00	\$271,036.55	\$11,210,448.66	(\$217,743.66)	102%	\$11,297,612.79	
4001       Full Time Salaries       4,994,959.00       363,192.69       4,041,832.99       953,126.01       81       4,617,148.93         4002       Part-Time Salaries       493,203.00       20,596.71       364,951.58       128,251.42       74       379,983.45         4010       Overtime       29,800.00       1,039.90       31,782.88       (1,982.88)       107       21,277.91         4050       Per Diem       9,100.00       720.00       5,160.00       3,940.00       57       8,130.00         4051       Vehicle Allowance       9,000.00       750.00       1,500.00       83       9,750.00         5001       Conferences & Meetings       33,100.00       1,625.43       26,454.79       6,645.21       80       21,474.47         5010       Audit Management Services       26,500.00       0       22,700.00       3,800.00       86       23,300.00         5020       Organization Support       105,500.00       2,999.81       57,733.75       11,266.25       84       85,791.92         5031       Bench & Tree Program       7,000.00       0       0       0,11,196.00       (4,196.00)       160       3,096.00	FYPFI	NSF	REVENUE TOTALS				,			
4002       Part-Time Salaries       493,203.00       20,596.71       364,951.58       128,251.42       74       379,983.45         4010       Overtime       29,800.00       1,039.90       31,782.88       (1,982.88)       107       21,277.91         4050       Per Diem       9,100.00       720.00       5,160.00       3,940.00       57       8,130.00         4051       Vehicle Allowance       9,000.00       750.00       7,500.00       1,500.00       83       9,750.00         5001       Conferences & Meetings       33,100.00       1,625.43       26,454.79       6,645.21       80       21,474.47         5010       Audit Management Services       26,500.00       .00       22,700.00       3,800.00       86       23,300.00         5020       Organization Support       105,500.00       23,750.00       96,500.00       9,000.00       91       79,500.00         5031       Bench & Tree Program       7,000.00       0       11,196.00       (4,196.00)       160       3,096.00				4,994,959.00	363,192.69	4,041,832.99	953,126.01	81	4,617,148.93	
4010       Overtime       29,800.00       1,039.90       31,782.88       (1,982.88)       107       21,277.91         4050       Per Diem       9,100.00       720.00       5,160.00       3,940.00       57       8,130.00         4051       Vehicle Allowance       9,000.00       750.00       7,500.00       1,500.00       83       9,750.00         5001       Conferences & Meetings       33,100.00       1,625.43       26,454.79       6,645.21       80       21,474.47         5010       Audit Management Services       26,500.00       .00       22,700.00       3,800.00       86       23,300.00         5020       Organization Support       105,500.00       23,750.00       96,500.00       9,000.00       91       79,500.00         5031       Bench & Tree Program       7,000.00       0       11,196.00       (4,196.00)       160       3,096.00	4002	Part-Time Salaries			•		•			
4050       Per Diem       9,100.00       720.00       5,160.00       3,940.00       57       8,130.00         4051       Vehicle Allowance       9,000.00       750.00       1,500.00       83       9,750.00         5001       Conferences & Meetings       33,100.00       1,625.43       26,454.79       6,645.21       80       21,474.47         5010       Audit Management Services       26,500.00       .00       22,700.00       3,800.00       86       23,300.00         5020       Organization Support       105,500.00       23,750.00       96,500.00       9,000.00       91       79,500.00         5030       Public Relations       69,000.00       2,999.81       57,733.75       11,266.25       84       85,791.92         5031       Bench & Tree Program       7,000.00       .00       11,196.00       (4,196.00)       160       3,096.00	4010	Overtime			1,039.90	31,782.88	(1,982.88)	107	21,277.91	
5001         Conferences & Meetings         33,100.00         1,625.43         26,454.79         6,645.21         80         21,474.47           5010         Audit Management Services         26,500.00         .00         22,700.00         3,800.00         86         23,300.00           5020         Organization Support         105,500.00         23,750.00         96,500.00         9,000.00         91         79,500.00           5030         Public Relations         69,000.00         2,999.81         57,733.75         11,266.25         84         85,791.92           5031         Bench & Tree Program         7,000.00         .00         11,196.00         (4,196.00)         160         3,096.00	4050	Per Diem		9,100.00				57		
5010         Audit Management Services         26,500.00         .00         22,700.00         3,800.00         86         23,300.00           5020         Organization Support         105,500.00         23,750.00         96,500.00         9,000.00         91         79,500.00           5030         Public Relations         69,000.00         2,999.81         57,733.75         11,266.25         84         85,791.92           5031         Bench & Tree Program         7,000.00         .00         11,196.00         (4,196.00)         160         3,096.00	4051	Vehicle Allowance		9,000.00	750.00	7,500.00	1,500.00	83	9,750.00	
5010         Audit Management Services         26,500.00         .00         22,700.00         3,800.00         86         23,300.00           5020         Organization Support         105,500.00         23,750.00         96,500.00         9,000.00         91         79,500.00           5030         Public Relations         69,000.00         2,999.81         57,733.75         11,266.25         84         85,791.92           5031         Bench & Tree Program         7,000.00         .00         11,196.00         (4,196.00)         160         3,096.00	5001	Conferences & Meetings		•	1,625.43	•	•	80	•	
5020         Organization Support         105,500.00         23,750.00         96,500.00         9,000.00         91         79,500.00           5030         Public Relations         69,000.00         2,999.81         57,733.75         11,266.25         84         85,791.92           5031         Bench & Tree Program         7,000.00         .00         11,196.00         (4,196.00)         160         3,096.00	5010			26,500.00	.00	22,700.00	•	86	•	
5030     Public Relations     69,000.00     2,999.81     57,733.75     11,266.25     84     85,791.92       5031     Bench & Tree Program     7,000.00     .00     11,196.00     (4,196.00)     160     3,096.00	5020	_						91		
5031 Bench & Tree Program 7,000.00 .00 11,196.00 (4,196.00) 160 3,096.00	5030	Public Relations					11,266.25	84		
	5031	Bench & Tree Program		7,000.00			(4,196.00)	160	3,096.00	
5050 Publication-Legal Notices 2,000.00 147.20 788.90 1,211.10 39 2,459.85	5050	Publication-Legal Notices		2,000.00	147.20	788.90	1,211.10	39	2,459.85	

Run by Melissa Carrano on 05/24/2024 12:39:28 PM



Through 04/30/24
Detail Listing
Include Rollup Account/Rollup to Account

		Annual	MTD	YTD	Budget Less	% of	Prior Year	
Account	Account Description	Budget Amount	Actual Amount	Actual Amount	YTD Actual	Budget	Total Actual	
Fund Catagony	Covernmental Funda							
Fund Category								
/ 1	General Fund							
	1 - General Fund							
5070 EXPEN	Professional Fees	8,000.00	306.75	1,702.75	6,297.25	21	3,245.00	
5080	Legal Fees	120,000.00	9,284.87	102,344.71	17,655.29	85	112,135.19	
5090	Insurance-Employees	995,219.00	64,904.47	660,707.34	334,511.66	66	652,280.05	
5101	Insurance- Retirees	800.00	55.36	553.60	246.40	69	(1,051.88)	
5102	Insurance - COBRA							
		.00	2,600.02	3,463.63	(3,463.63)	+++	.00	
5130	Telephone	123,798.00	6,581.67	70,527.21	53,270.79	57	104,917.65	
5140	Electricity & Water	130,900.00	9,258.62	100,634.14	30,265.86	77	101,698.09	
5150	Gas	17,150.00	1,420.39	13,443.95	3,706.05	78	17,450.39	
5180	Consulting Services	30,800.00	.00	6,998.00	23,802.00	23	1,800.00	
5181	Banking Services	17,500.00	1,159.35	11,320.26	6,179.74	65	11,976.17	
5195	Dispatch Services	48,723.00	.00	43,443.00	5,280.00	89	41,374.00	
5200	Association Dues	17,010.00	(65.00)	16,248.63	761.37	96	14,213.82	
5210	Safety & Training	43,050.00	3,861.63	28,243.72	14,806.28	66	22,502.14	
5220	Tuition Reimbursement	2,000.00	.00	.00	2,000.00	0	.00	
5230	Employee Recruitment	17,700.00	1,476.00	15,338.00	2,362.00	87	16,865.29	
5240	Employee Recognition	13,000.00	136.50	8,782.46	4,217.54	68	13,722.84	
5241	Recognition	7,000.00	.00	.00	7,000.00	0	6,665.94	
5245	Wellness & Coaching	3,800.00	500.00	699.96	3,100.04	18	2,718.78	
6010	Office Supplies	11,300.00	142.01	4,031.57	7,268.43	36	11,016.28	
6015	Supplies	18,075.00	199.51	12,033.03	6,041.97	67	13,718.84	
6020	Nature Center Supplies	11,880.00	191.52	14,255.08	(2,375.08)	120	12,371.12	
6030	Field Supplies	145,800.00	16,108.83	98,078.61	47,721.39	67	118,370.61	
6031	De-Icing Salt	18,000.00	.00	14,227.94	3,772.06	79	12,848.26	
6033	Natural Resources Studies/Projects	45,147.00	.00	29,092.25	16,054.75	64	43,702.76	
6035	Native Seed & Plants	140,000.00	.00	104,513.89	35,486.11	75	130,114.16	
6038	Herbicide	20,000.00	1,900.00	12,108.66	7,891.34	61	15,850.00	
6045	Horticultural Supplies	13,650.00	1,066.70	2,592.05	11,057.95	19	12,607.28	
6060	Police Supplies	17,497.00	.00	11,148.57	6,348.43	64	6,862.83	
6070	Uniforms	28,655.00	584.84	17,292.93	11,362.07	60	27,540.03	
6080	Mileage	5,832.00	1,298.60	7,107.62	(1,275.62)	122	6,263.39	
6090	Repair & Maint Bldg & Grd	326,070.00	12,105.44	195,702.89	130,367.11	60	341,678.52	
6100	Repair & Maint Vehicles	73,175.00	6,618.75	93,918.99	(20,743.99)	128	76,316.27	
6105	Rental Properties Maintenance	26,250.00	1,136.52	8,034.45	18,215.55	31	11,727.28	
6106	Historic Structures Maintenance	26,689.00	.00	4,128.06	22,560.94	15	4,907.23	
6110	Repair & Maint Equipment	88,850.00	8,833.61	65,831.70	23,018.30	74	91,642.00	
6115	Rental Equipment	4,500.00	.00	1,100.00	3,400.00	24	5,016.75	

Run by Melissa Carrano on 05/24/2024 12:39:28 PM



Through 04/30/24 Detail Listing Include Rollup Account/Rollup to Account

Fund Type   General Fund   F				Annual	MTD	YTD	Budget Less	% of	Prior Year
Fund Type General Fund Fund O1 - General Fund O1 - General Fund SEPTINS	Account	Account Description		Budget Amount	Actual Amount	Actual Amount	YTD Actual	Budget	Total Actual
Fund Type   General Fund   Fund   O1 - General Fund   Fund   O1 - General Fund   O1	Fund Category	Governmental Funds							
EXPENSE	- ,								
10,500.00   384.28   8,327.33   2,172.67   79   8,032.58   5,000.00   121.95   2,931.49   2,068.51   59   6,088.64   6118   Information Technology   185,568.00   895.31   2,9706.76   155,861.24   16   137,869.14   6119   Tools- Mechanic   4,000.00   0.00   4,855.43   (355.43)   121   2,636.68   6120   Fuel-Heating   7,245.00   0.00   4,931.18   2,313.82   68   6,299.04   6130   Fuel-Vehicles   197,200.00   15,911.05   138,405.20   58,794.80   70   176,454.33   7001   Office Equipment   530,727.00   0.00   497.70   (497.70)   +++   0.00   0.00   497.70   (497.70)   +++   0.50   0.00   497.70   (497.70)   +++   0.50   0.00   497.70   (497.70)   +++   0.50   0.00   497.70   (497.70)   +++   0.50   0.00   497.70   (497.70)   +++   0.50   0.00   497.70   (497.70)   +++   0.50   0.00   497.70   (497.70)   +++   0.50   0.00   497.70   (497.70)   +++   0.50   0.00   497.70   (497.70)   +++   0.50   0.00   497.70   (497.70)   +++   0.50   0.00   497.70   (497.70)   +++   0.50   0.00   497.70   (497.70)   +++   0.50   0.00   497.70   (497.70)   497.70   497	, ,								
10,500.00   384.28   8,327.33   2,172.67   79   8,032.58   5,000.00   121.95   2,931.49   2,068.51   59   6,088.64   6118   Information Technology   185,568.00   895.31   2,9706.76   155,861.24   16   137,869.14   6119   Tools- Mechanic   4,000.00   0.00   4,855.43   (355.43)   121   2,636.68   6120   Fuel-Heating   7,245.00   0.00   4,931.18   2,313.82   68   6,299.04   6130   Fuel-Vehicles   197,200.00   15,911.05   138,405.20   58,794.80   70   176,454.33   7001   Office Equipment   530,727.00   0.00   497.70   (497.70)   +++   0.00   0.00   497.70   (497.70)   +++   0.50   0.00   497.70   (497.70)   +++   0.50   0.00   497.70   (497.70)   +++   0.50   0.00   497.70   (497.70)   +++   0.50   0.00   497.70   (497.70)   +++   0.50   0.00   497.70   (497.70)   +++   0.50   0.00   497.70   (497.70)   +++   0.50   0.00   497.70   (497.70)   +++   0.50   0.00   497.70   (497.70)   +++   0.50   0.00   497.70   (497.70)   +++   0.50   0.00   497.70   (497.70)   +++   0.50   0.00   497.70   (497.70)   +++   0.50   0.00   497.70   (497.70)   497.70   497									
185,568,00   895,31   29,706,76   155,861,24   16   137,869,14   610   137,869,14   61	6116			10,500.00	384.28	8,327.33	2,172.67	79	8,032.58
Tools-Mechanic   4,000.00	6117	Tools - Tradesmen		5,000.00	121.95	2,931.49	2,068.51	59	6,085.84
Fuel-Heating   Fuel-Heating   7,245.00   .00   4,931.18   2,313.82   68   6,299.04	6118	Information Technology		185,568.00	895.31	29,706.76	155,861.24	16	137,869.14
Fuel-Vehicles   197,200.00   15,911.05   138,405.20   58,794.80   70   176,454.43   7001   Office Equipment   .00   .00   .497.70   (497.70   .4	6119	Tools- Mechanic		4,000.00	.00	4,855.43	(855.43)	121	2,636.68
7001 Office Equipment 7001 Automotive Equipment 7002 Machinery & Equipment 7003 Machinery & Equipment 7004 Machinery & Equipment 7005 Tree & Brush Thinning 7006 Tree & Brush Thinning 7006 Machinery & Equipment 7007 Machinery & Equipment 7008 Tree & Brush Thinning 7009 Tree & Brush Triend Tree &	6120	Fuel-Heating		7,245.00	.00	4,931.18	2,313.82	68	6,299.04
7010 Automotive Equipment	6130	Fuel-Vehicles		197,200.00	15,911.05	138,405.20	58,794.80	70	176,454.43
7020         Machinery & Equipment         258,600.00         1,536.45         150,369.96         108,230.04         58         242,027.26           7063         Tree & Brush Thinning         100,000.00         43,612.50         73,533.00         26,467.00         74         100,000.00           7064         Weed Management         140,000.00         .00         104,010.60         35,989.40         74         78,557.68           7066         Donated Lands Management         42,000.00         .00         25,971.00         16,029.00         62         .00           8010         Contingencies         86,145.00         270.50         32,116.95         54,028.05         37         3,681.51           8030         Miscellaneous Fees         .00         84.15         916.65         (916.65)         +++         .00           8070         Interfund Transfers         EXPENSE TOTALS         \$12,592,705.00         \$633,919.45         \$8,845,432.23         \$3,747,272.77         70%         \$11,288,848.92           Fund Type         REVENUE TOTALS EXPENSE TOTALS         12,592,705.00         \$33,919.45         8,845,432.23         3,747,272.77         70%         \$11,288,848.92           Fund Type         General Fund Totals EXPENSE TOTALS         10,992,705.00	7001	Office Equipment		.00	.00	497.70	(497.70)	+++	.00
Tree & Brush Thinning Tree & Brush Tree & Brush Tree Tree Tree Tree Tree Tree Tree Tre	7010	Automotive Equipment		530,727.00	4,614.56	222,608.44	308,118.56	42	156,288.62
7064         Weed Management         140,000.00         .00         104,010.60         35,989.40         74         78,557.68           7066         Donated Lands Management         42,000.00         .00         25,971.00         16,029.00         62         .00           8010         Contingencies         86,145.00         270.50         32,116.95         54,028.05         37         3,681.51           8030         Miscellaneous Fees         .00         84.15         916.65         (916.65)         +++         .00           8070         Interfund Transfers         EXPENSE TOTALS         \$12,592,705.00         \$633,919.45         \$8,845,432.23         \$3,747,272.77         70%         \$11,288,848.92           Fund Type         Fund Type         REVENUE TOTALS EXPENSE TOTALS         \$10,992,705.00         271,036.55         11,210,448.66         (217,743.66)         102%         11,288,848.92           Fund Type         General Fund Totals REVENUE TOTALS EXPENSE TOTALS         \$(\$1,600,000.00)         (\$362,882.90)         \$2,365,016.43         \$3,965,016.43         (148%)         \$8,763.87	7020	Machinery & Equipment		258,600.00	1,536.45	150,369.96	108,230.04	58	242,027.26
7066         Donated Lands Management         42,000.00         .00         25,971.00         16,029.00         62         .00           8010         Contingencies         86,145.00         270.50         32,116.95         54,028.05         37         3,681.51           8030         Miscellaneous Fees         .00         84.15         916.65         (916.65)         +++         .00           8070         Interfund Transfers         EXPENSE TOTALS         \$12,592,705.00         \$633,919.45         \$8,845,432.23         \$3,747,272.77         70%         \$11,288,848.92           Fund O1 - General Fund Totals EXPENSE TOTALS         REVENUE TOTALS EXPENSE TOTALS         10,992,705.00         271,036.55         11,210,448.66         (217,743.66)         102%         11,288,848.92           Fund Type General Fund Type General Fund Totals EXPENSE TOTALS         REVENUE TOTALS EXPENSE TOTALS         10,992,705.00         271,036.55         11,210,448.66         (217,743.66)         102%         11,288,848.92           Fund Type General Fund Type General Fund Totals EXPENSE TOTALS         REVENUE TOTALS EXPENSE TOTALS         10,992,705.00         271,036.55         11,210,448.66         (217,743.66)         102%         11,297,612.79           EXPENSE TOTALS         10,992,705.00         633,919.45         8,845,432	7063	Tree & Brush Thinning		100,000.00	43,612.50	73,533.00	26,467.00	74	100,000.00
8010 Contingencies 86,145.00 270.50 32,116.95 54,028.05 37 3,681.51 8030 Miscellaneous Fees 0.00 84.15 916.65 (916.65) +++ 0.00 8070 Interfund Transfers 2,628,738.00 0.00 1,600,000.00 1,028,738.00 61 3,053,936.53 EXPENSE TOTALS 10,992,705.00 \$633,919.45 \$8,845,432.23 \$3,747,272.77 70% \$11,288,848.92	7064	Weed Management		140,000.00	.00	104,010.60	35,989.40	74	78,557.68
8030 Miscellaneous Fees	7066	Donated Lands Management		42,000.00	.00	25,971.00	16,029.00	62	.00
8070 Interfund Transfers  EXPENSE TOTALS  2,628,738.00  0.00  1,600,000.00  1,028,738.00  61  3,053,936.53  \$11,288,848.92  Fund 01 - General Fund Totals EXPENSE TOTALS  Fund 01 - General Fund Net Gain (Loss)  Fund 01 - General Fund Net Gain (Loss)  Fund Type General Fund Totals REVENUE TOTALS EXPENSE TOT	8010	Contingencies		86,145.00	270.50	32,116.95	54,028.05	37	3,681.51
EXPENSE TOTALS \$12,592,705.00 \$633,919.45 \$8,845,432.23 \$3,747,272.77 70% \$11,288,848.92  Fund O1 - General Fund Totals REVENUE TOTALS EXPENSE TOTALS EXPENSE TOTALS Fund O1 - General Fund Net Gain (Loss)  Fund Type General Fund Totals REVENUE TOTALS EXPENSE TOTALS EXPENSE TOTALS EXPENSE TOTALS REVENUE TOTALS EXPENSE TOTALS 10,992,705.00 633,919.45 8,845,432.23 3,747,272.77 70% 11,288,848.92  Fund Type General Fund Totals REVENUE TOTALS EXPENSE TOTALS EXPENSE TOTALS 10,992,705.00 271,036.55 11,210,448.66 (217,743.66) 102% 11,297,612.79 EXPENSE TOTALS 12,592,705.00 633,919.45 8,845,432.23 3,747,272.77 70% 11,288,848.92	8030	Miscellaneous Fees		.00	84.15	916.65	(916.65)	+++	.00
Fund O1 - General Fund Totals REVENUE TOTALS Fund O1 - General Fund Totals REVENUE TOTALS EXPENSE TOTALS Fund O1 - General Fund Totals EXPENSE TOTALS EXPENSE TOTALS Fund O1 - General Fund Net Gain (Loss)  Fund Type  General Fund Totals REVENUE TOTALS EXPENSE TOTALS  \$12,592,705.00 \$633,919.45 \$8,845,432.23 \$3,747,272.77 70% 11,288,848.92  \$11,297,612.79 EXPENSE TOTALS EXPENSE TOTALS EXPENSE TOTALS  \$12,592,705.00 633,919.45 8,845,432.23 3,747,272.77 70% 11,288,848.92	8070	Interfund Transfers		2,628,738.00	.00	1,600,000.00	1,028,738.00	61	3,053,936.53
REVENUE TOTALS EXPENSE TOTALS EXPENSE TOTALS Fund Type  General Fund Totals REVENUE TOTALS REVENUE TOTALS EXPENSE TOTALS EXPEN			EXPENSE TOTALS	\$12,592,705.00	\$633,919.45	\$8,845,432.23	\$3,747,272.77	70%	\$11,288,848.92
REVENUE TOTALS EXPENSE TOTALS EXPENSE TOTALS Fund Type  General Fund Totals REVENUE TOTALS REVENUE TOTALS EXPENSE TOTALS EXPEN			Fund 01 - General Fund Totals						
EXPENSE TOTALS 12,592,705.00 633,919.45 8,845,432.23 3,747,272.77 70% 11,288,848.92 Fund Type General Fund Totals REVENUE TOTALS EXPENSE TOTALS EXPENSE TOTALS 10,992,705.00 271,036.55 11,210,448.66 (217,743.66) 102% 11,297,612.79 EXPENSE TOTALS 12,592,705.00 633,919.45 8,845,432.23 3,747,272.77 70% 11,288,848.92				10,992,705.00	271,036.55	11,210,448.66	(217,743.66)	102%	11,297,612.79
Fund Type   General Fund Totals   REVENUE TOTALS   EXPENSE TOTALS   12,592,705.00   633,919.45   8,845,432.23   3,747,272.77   70%   11,288,848.92				12,592,705.00	633,919.45	8,845,432.23	3,747,272.77	70%	11,288,848.92
Fund Type					•			(148%)	
REVENUE TOTALS 10,992,705.00 271,036.55 11,210,448.66 (217,743.66) 102% 11,297,612.79 EXPENSE TOTALS 12,592,705.00 633,919.45 8,845,432.23 3,747,272.77 70% 11,288,848.92			, ,	, , ,	, ,	. , ,		,	. ,
EXPENSE TOTALS 12,592,705.00 633,919.45 8,845,432.23 3,747,272.77 70% 11,288,848.92			Fund Type <b>General Fund</b> Totals						
EXPENSE TOTALS 12,592,705.00 633,919.45 8,845,432.23 3,747,272.77 70% 11,288,848.92			REVENUE TOTALS	10,992,705.00	271,036.55	11,210,448.66	(217,743.66)	102%	11,297,612.79
				12,592,705.00	633,919.45	8,845,432.23	3,747,272.77	70%	11,288,848.92
				(\$1,600,000.00)	(\$362,882.90)	\$2,365,016.43	\$3,965,016.43	(148%)	\$8,763.87

Run by Melissa Carrano on 05/24/2024 12:39:28 PM Page 3 of **82** 



Through 04/30/24 Detail Listing Include Rollup Account/Rollup to Account

			Annual	MTD	YTD	<b>Budget Less</b>	% of	Prior Year
Account	Account Description		Budget Amount	Actual Amount	Actual Amount	YTD Actual	Budget	Total Actual
Fund Catego	ory Governmental Funds							
Fund Typ	e Special Revenue Funds							
Fund	02 - IL Municipal Retirement Fund							
RE\	/ENUE							
3001	General Property Tax		10,000.00	18.07	10,075.98	(75.98)	101	10,056.32
3010	State Replacement Tax		12,107.00	907.15	10,462.77	1,644.23	86	19,214.67
3020	Investment Income/(Loss)		210.00	15.93	20,769.21	(20,559.21)	9,890	1,327.49
3100	Interfund Transfers		312,917.00	.00	.00	312,917.00	0	2,388,259.83
		REVENUE TOTALS	\$335,234.00	\$941.15	\$41,307.96	\$293,926.04	12%	\$2,418,858.31
	PENSE							
8020	I.M.R.F.	_	335,234.00	26,653.80	282,663.13	52,570.87	84	2,428,555.90
		EXPENSE TOTALS	\$335,234.00	\$26,653.80	\$282,663.13	\$52,570.87	84%	\$2,428,555.90
	Fund 02 - IL Municipal F	Retirement Fund Totals						
		REVENUE TOTALS	335,234.00	941.15	41,307.96	293,926.04	12%	2,418,858.31
		EXPENSE TOTALS	335,234.00	26,653.80	282,663.13	52,570.87	84%	2,428,555.90
	Fund 02 - IL Municipal Retireme	_	\$0.00	(\$25,712.65)	(\$241,355.17)	(\$241,355.17)	+++	(\$9,697.59)

Run by Melissa Carrano on 05/24/2024 12:39:28 PM Page 4 of **83** 



Through 04/30/24 Detail Listing Include Rollup Account/Rollup to Account

			Annual	MTD	YTD	<b>Budget Less</b>	% of	Prior Year
Account	Account Description		Budget Amount	Actual Amount	Actual Amount	YTD Actual	Budget	Total Actual
und Categ	ory <b>Governmental Funds</b>							
Fund Typ	•							
Fund	06 - Insurance Liability Fund							
	/ENUE							
8001	General Property Tax		10,000.00	18.07	10,075.98	(75.98)	101	10,056.32
8020	Investment Income/(Loss)		1,800.00	.00	3,434.49	(1,634.49)	191	1,838.32
3100	Interfund Transfers		309,803.00	.00	.00	309,803.00	0	311,082.76
		REVENUE TOTALS	\$321,603.00	\$18.07	\$13,510.47	\$308,092.53	4%	\$322,977.40
EX	PENSE							
100	Insurance-General		162,788.00	.00	76,911.42	85,876.58	47	159,940.74
110	Worker's Compensation		143,815.00	.00	72,282.36	71,532.64	50	140,085.06
5120	Unemployment Compensation		15,000.00	1,130.55	21,398.13	(6,398.13)	143	14,470.32
		EXPENSE TOTALS	\$321,603.00	\$1,130.55	\$170,591.91	\$151,011.09	53%	\$314,496.12
		Fund <b>06 - Insurance Liability Fund</b> Totals						
		REVENUE TOTALS	321,603.00	18.07	13,510.47	308,092.53	4%	322,977.40
		EXPENSE TOTALS	321,603.00	1,130.55	170,591.91	151,011.09	53%	314,496.12
	Fund 0	6 - Insurance Liability Fund Net Gain (Loss)	\$0.00	(\$1,112.48)	(\$157,081.44)	(\$157,081.44)	+++	\$8,481.28

Run by Melissa Carrano on 05/24/2024 12:39:28 PM Page 5 of **84** 



Through 04/30/24
Detail Listing
Include Rollup Account/Rollup to Account

Fund Category				Annual	MTD	YTD	Budget Less	% of	Prior Year
Fund Type   Special Revenue Funds   Fund   08 - Social Security Fund   REVENUE   Special Revenue Funds	Account	Account Description		Budget Amount	Actual Amount	Actual Amount	YTD Actual	Budget	Total Actual
Fund   08 - Social Security Fund   REVENUE	Fund Catego	ry Governmental Funds							
REVENUE General Property Tax General Property Tax General Property Tax State Replacement Tax General Property Tax	Fund Type	Special Revenue Fund	s						
Social Security Tax   10,000.00   18.07   10,075.98   (75.98)   101   10,056.32	Fund	08 - Social Security Fund	i						
State Replacement Tax	REV	ENUE							
Investment Income/(Loss)   700.00   .00   2,906.35   (2,206.35)   415   766.53	3001	General Property Tax		10,000.00	18.07	10,075.98	(75.98)	101	10,056.32
August   A	3010	State Replacement Tax		6,053.00	453.57	5,231.39	821.61	86	9,607.34
Social Security Tax   Social Security Tax   EXPENSE   422,771.00   \$471.64   \$18,213.72   \$404,557.28   4%   \$375,024.13	3020	Investment Income/(Los	ss)	700.00	.00	2,906.35	(2,206.35)	415	766.53
EXPENSE Social Security Tax  EXPENSE TOTALS  Social Security Tax  EXPENSE TOTALS  EXPENSE TOTALS  EXPENSE TOTALS  EXPENSE TOTALS  EXPENSE TOTALS  EXPENSE TOTALS  Fund 08 - Social Security Fund Totals  REVENUE TOTALS  EXPENSE TOTALS  Fund Type  Special Revenue Funds Totals  REVENUE TOTALS  REVENUE TOTALS  EXPENSE TOTALS  REVENUE TOTALS  EXPENSE TOTALS  EXPENSE TOTALS  Fund Type  Special Revenue Funds Totals  REVENUE TOTALS  EXPENSE TOTALS  EXPENSE TOTALS  1,079,608.00  1,430.86  73,032.15  1,006,575.85  7%  3,116,859.84  EXPENSE TOTALS  1,079,608.00  55,828.01  779,177.50  300,430.50  72%  3,108,354.43	3100	Interfund Transfers		406,018.00	.00	.00	406,018.00	0	354,593.94
Social Security Tax  EXPENSE TOTALS  Fund 08 - Social Security Fund Totals REVENUE TOTALS  EXPENSE TOTALS  Fund 08 - Social Security Fund Totals REVENUE TOTALS  EXPENSE TOTALS  REVENUE TOTALS EXPENSE TOTALS  Fund 08 - Social Security Fund Net Gain (Loss)  Fund Type Special Revenue Funds Totals REVENUE TOTALS EXPENSE TOTALS Fund Type Special Revenue Funds Totals REVENUE TOTALS EXPENSE TOTALS REVENUE TOTALS Fund Type Special Revenue Funds Totals REVENUE TOTALS EXPENSE TOTALS REVENUE TOTALS FUND Type Special Revenue Funds Totals REVENUE TOTALS EXPENSE TOTALS			REVENUE TOTALS	\$422,771.00	\$471.64	\$18,213.72	\$404,557.28	4%	\$375,024.13
Special Security Fund Totals   Fund Type   Special Revenue Funds Totals   REVENUE TOTALS   1,079,608.00   1,430.86   73,032.15   1,006,575.85   7%   3,116,859.84   3,108,354.43   1,079,608.00   1,079,608.00   55,828.01   779,177.50   300,430.50   72%   3,108,354.43   3,108,354.43   3,25,922.46   \$96,848.54   77%   \$365,302.41   \$422,771.00   28,043.66   325,922.46   96,848.54   77%   365,302.41   \$422,771.00   28,043.66   325,922.46   96,848.54   77%   365,302.41   \$422,771.00   (\$27,572.02)   (\$307,708.74)   (\$307,708.74)   +++   \$9,721.72   \$404,557.28   4%   375,024.13   422,771.00   28,043.66   325,922.46   96,848.54   77%   365,302.41   \$422,771.00   (\$27,572.02)   (\$307,708.74)   (\$307,708.74)   +++   \$9,721.72   \$404,557.28   4%   375,024.13   422,771.00   28,043.66   325,922.46   96,848.54   77%   365,302.41   \$422,771.00   (\$27,572.02)   (\$307,708.74)   (\$307,708.74)   +++   \$9,721.72   \$404,557.28   4%   375,024.13   422,771.00   28,043.66   325,922.46   96,848.54   77%   365,302.41   \$422,771.00   28,043.66   325,922.46   96,848.54   77%   365,302.41   \$422,771.00   28,043.66   325,922.46   96,848.54   77%   365,302.41   \$422,771.00   (\$27,572.02)   (\$307,708.74)   (\$307,708.74)   +++   \$9,721.72   \$404,557.28   4%   375,024.13   422,771.00   28,043.66   325,922.46   96,848.54   77%   365,302.41   \$422,771.00   (\$27,572.02)   (\$307,708.74)   (\$307,708.74)   +++   \$9,721.72   \$404,557.28   4%   375,024.13   422,771.00   28,043.66   325,922.46   96,848.54   77%   365,302.41   \$422,771.00   28,043.66   325,922.46   96,848.54   77%   365,302.41   \$422,771.00   28,043.66   325,922.46   96,848.54   77%   365,302.41   \$422,771.00   28,043.66   325,922.46   96,848.54   77%   365,302.41   \$422,771.00   326,403.60   325,922.46   326,403.60   325,922.46   326,403.60   325,922.46   326,403.60   326,403.60   326,403.60   326,403.60   326,403.60   326,403.60   326,403.60   326,403.60   326,403.60   326,403.60   326,403.60   326,403.60   326,403.60   326,403.60   326,403.60   326,403.60   326,403.60   326,403.60	EXP	ENSE							
Fund 08 - Social Security Fund Totals  REVENUE TOTALS EXPENSE TOTALS Fund Type Special Revenue Funds Totals  REVENUE TOTALS EXPENSE TOTALS Fund Type Special Revenue Funds Totals  REVENUE TOTALS EXPENSE TOTALS  REVENUE TOTALS Fund Type Special Revenue Funds Totals  REVENUE TOTALS EXPENSE TOTALS  REVENUE TOTALS EXPENSE TOTALS  1,079,608.00 1,430.86 73,032.15 1,006,575.85 7% 3,116,859.84 EXPENSE TOTALS 1,079,608.00 55,828.01 779,177.50 300,430.50 72% 3,108,354.43	8060	Social Security Tax		422,771.00	28,043.66	325,922.46	96,848.54	77	365,302.41
REVENUE TOTALS EXPENSE TOTALS EXPENSE TOTALS Fund Type Special Revenue Funds Totals REVENUE TOTALS EXPENSE TOTA			EXPENSE TOTALS	\$422,771.00	\$28,043.66	\$325,922.46	\$96,848.54	77%	\$365,302.41
EXPENSE TOTALS  Fund Type Special Revenue Funds Totals  REVENUE TOTALS  REVENUE TOTALS  REVENUE TOTALS  REVENUE TOTALS  EXPENSE TOTALS  REVENUE TOTALS  EXPENSE TOTALS  REVENUE TOTALS  EXPENSE TOTALS  REVENUE TOTALS  EXPENSE TOTALS  EXPENSE TOTALS  1,079,608.00  1,430.86  73,032.15  1,006,575.85  7%  3,116,859.84  1,079,608.00  55,828.01  779,177.50  300,430.50  72%  3,108,354.43			Fund 08 - Social Security Fund Totals						
Fund Type Special Revenue Funds Totals REVENUE TOTALS EXPENSE TOTALS EXPENSE TOTALS  Fund Type Special Revenue Funds Totals REVENUE TOTALS EXPENSE TOTALS EXPENSE TOTALS  ### \$9,721.72  \$0.00 (\$27,572.02) (\$307,708.74) (\$307,708.74) +++ \$9,721.72			REVENUE TOTALS	422,771.00	471.64	18,213.72	404,557.28	4%	375,024.13
Fund Type Special Revenue Funds Totals  REVENUE TOTALS 1,079,608.00 1,430.86 73,032.15 1,006,575.85 7% 3,116,859.84  EXPENSE TOTALS 1,079,608.00 55,828.01 779,177.50 300,430.50 72% 3,108,354.43			EXPENSE TOTALS _	422,771.00	28,043.66	325,922.46	96,848.54	77%	
REVENUE TOTALS 1,079,608.00 1,430.86 73,032.15 1,006,575.85 7% 3,116,859.84  EXPENSE TOTALS 1,079,608.00 55,828.01 779,177.50 300,430.50 72% 3,108,354.43			Fund <b>08 - Social Security Fund</b> Net Gain (Loss)	\$0.00	(\$27,572.02)	(\$307,708.74)	(\$307,708.74)	+++	\$9,721.72
EXPENSE TOTALS 1,079,608.00 55,828.01 779,177.50 300,430.50 72% 3,108,354.43			Fund Type Special Revenue Funds Totals						
EXI ENSE TOTALS			REVENUE TOTALS	1,079,608.00	1,430.86	73,032.15	1,006,575.85	7%	3,116,859.84
Fund Type <b>Special Revenue Funds</b> Net Gain (Loss) \$0.00 (\$54,397.15) (\$706,145.35) +++ \$8,505.41			EXPENSE TOTALS _	1,079,608.00	55,828.01	779,177.50	300,430.50	72%	3,108,354.43
			Fund Type Special Revenue Funds Net Gain (Loss)	\$0.00	(\$54,397.15)	(\$706,145.35)	(\$706,145.35)	+++	\$8,505.41

Run by Melissa Carrano on 05/24/2024 12:39:28 PM Page 6 of **85** 



Through 04/30/24
Detail Listing
Include Rollup Account/Rollup to Account

A	Account Description		Annual	MTD	YTD	Budget Less	% of	Prior Year
Account	Account Description		Budget Amount	Actual Amount	Actual Amount	YTD Actual	Budget	Total Actual
Fund Categor	y Governmental Funds							
Fund Type	Capital Projects Funds							
Fund	03 - Construction & Development Fund							
	ENUE							
3001	General Property Tax		112,000.00	183.43	111,704.37	295.63	100	111,430.48
3020	Investment Income/(Loss)		147,000.00	37,268.83	398,457.19	(251,457.19)	271	368,950.79
3030	Federal & State Grants		4,217,121.00	.00	152,569.00	4,064,552.00	4	647,176.64
3031	Local Grants		.00	.00	.00	.00	+++	125,000.00
3041	Miscellaneous Income		25,000.00	.00	7,879.24	17,120.76	32	27,508.61
3051	Rentals- Agriculture		486,839.00	80,404.00	561,208.85	(74,369.85)	115	633,196.81
3053	Golf Courses		312,500.00	78,750.00	372,037.92	(59,537.92)	119	188,561.08
		REVENUE TOTALS	\$5,300,460.00	\$196,606.26	\$1,603,856.57	\$3,696,603.43	30%	\$2,101,824.41
EXPE	ENSE							
5070	Professional Fees		4,634,560.00	45,785.09	488,354.24	4,146,205.76	11	447,109.87
5072	Trail Resurfacing		235,000.00	.00	.00	235,000.00	0	114,400.00
6095	ADA Projects		35,681.00	.00	.00	35,681.00	0	.00
7050	Land Area Development		4,813,227.00	161,079.16	382,359.44	4,430,867.56	8	930,091.14
7060	Restoration		1,900,998.00	21,233.00	602,664.86	1,298,333.14	32	686,494.83
8070	Interfund Transfers		500,000.00	.00	.00	500,000.00	0	.00
		EXPENSE TOTALS	\$12,119,466.00	\$228,097.25	\$1,473,378.54	\$10,646,087.46	12%	\$2,178,095.84
	Fund 03 - Construction	& Development Fund Totals						
		REVENUE TOTALS	5,300,460.00	196,606.26	1,603,856.57	3,696,603.43	30%	2,101,824.41
		EXPENSE TOTALS	12,119,466.00	228,097.25	1,473,378.54	10,646,087.46	12%	2,178,095.84
	Fund 03 - Construction & Devel	_	(\$6,819,006.00)	(\$31,490.99)	\$130,478.03	\$6,949,484.03	(2%)	(\$76,271.43)
			-	-			_	-

Run by Melissa Carrano on 05/24/2024 12:39:28 PM Page 7 of **86** 



Through 04/30/24
Detail Listing
Include Rollup Account/Rollup to Account

			Annual	MTD	YTD	<b>Budget Less</b>	% of	Prior Year
Account	Account Description		Budget Amount	Actual Amount	Actual Amount	YTD Actual	Budget	Total Actual
Fund Cate	gory <b>Governmental Funds</b>							
Fund Ty	pe Capital Projects Funds							
Fund	05 - Land Acquistion Fun	d						
RI	EVENUE							
3020	Investment Income/(Los	SS)	88,500.00	36,045.47	361,212.43	(272,712.43)	408	410,137.94
3041	Miscellaneous Income		.00	.00	18,625.00	(18,625.00)	+++	3,000.00
		REVENUE TOTALS	\$88,500.00	\$36,045.47	\$379,837.43	(\$291,337.43)	429%	\$413,137.94
E	(PENSE							
5180	Consulting Services		5,000.00	26.00	1,826.00	3,174.00	37	.00
5190	Surveys & Appraisals		30,000.00	.00	21,785.00	8,215.00	73	42,435.00
7080	Land Acquistion		11,786,997.00	.00	1,331,118.44	10,455,878.56	11	5,173,780.22
		EXPENSE TOTALS	\$11,821,997.00	\$26.00	\$1,354,729.44	\$10,467,267.56	11%	\$5,216,215.22
		Fund <b>05 - Land Acquistion Fund</b> Totals						
		REVENUE TOTALS	88,500.00	36,045.47	379,837.43	(291,337.43)	429%	413,137.94
		EXPENSE TOTALS	11,821,997.00	26.00	1,354,729.44	10,467,267.56	11%	5,216,215.22
		Fund <b>05 - Land Acquistion Fund</b> Net Gain (Loss)	(\$11,733,497.00)	\$36,019.47	(\$974,892.01)	\$10,758,604.99	8%	(\$4,803,077.28)

Run by Melissa Carrano on 05/24/2024 12:39:28 PM Page 8 of **87** 



Through 04/30/24 Detail Listing Include Rollup Account/Rollup to Account

			Annual	MTD	YTD	<b>Budget Less</b>	% of	Prior Year
Account	Account Description		Budget Amount	Actual Amount	Actual Amount	YTD Actual	Budget	Total Actual
Fund Category	y Governmental Funds							
Fund Type	Capital Projects Funds							
	11 - Mitigation							
REVE								
3020	Investment Income/(Loss)		2,500.00	13,393.52	163,541.15	(161,041.15)	6,542	135,307.71
3095	Wetland Mitigation Credit		.00	.00	.00	.00	+++	2,728,485.00
3096	Stream Mitigation Credit		.00	318,480.00	385,630.00	(385,630.00)	+++	407,095.00
3100	Interfund Transfers		2,100,000.00	.00	1,600,000.00	500,000.00	76	.00
		REVENUE TOTALS	\$2,102,500.00	\$331,873.52	\$2,149,171.15	(\$46,671.15)	102%	\$3,270,887.71
EXPE	ENSE							
5070	Professional Fees		6,638,712.80	.00	3,246,843.77	3,391,869.03	49	1,484,565.40
		EXPENSE TOTALS	\$6,638,712.80	\$0.00	\$3,246,843.77	\$3,391,869.03	49%	\$1,484,565.40
		Fund 11 - Mitigation Totals						
		REVENUE TOTALS	2,102,500.00	331,873.52	2,149,171.15	(46,671.15)	102%	3,270,887.71
		EXPENSE TOTALS	6,638,712.80	.00	3,246,843.77	3,391,869.03	49%	1,484,565.40
		Fund <b>11 - Mitigation</b> Net Gain (Loss)	(\$4,536,212.80)	\$331,873.52	(\$1,097,672.62)	\$3,438,540.18	24%	\$1,786,322.31
		Fund Type Capital Projects Funds Totals						
		REVENUE TOTALS	7,491,460.00	564,525.25	4,132,865.15	3,358,594.85	55%	5,785,850.06
		EXPENSE TOTALS	30,580,175.80	228,123.25	6,074,951.75	24,505,224.05	20%	8,878,876.46
	Fund Tv	/pe Capital Projects Funds Net Gain (Loss)	(\$23,088,715.80)	\$336,402.00	(\$1,942,086.60)	\$21,146,629.20	8%	(\$3,093,026.40)

Run by Melissa Carrano on 05/24/2024 12:39:29 PM Page 9 of **88** 



Through 04/30/24 Detail Listing Include Rollup Account/Rollup to Account

			Annual	MTD	YTD	Budget Less	% of	Prior Year
Account	Account Description		Budget Amount	Actual Amount	Actual Amount	YTD Actual	Budget	Total Actual
Fund Category	Governmental Funds							
Fund Type	<b>Debt Service Funds</b>							
Fund 0	04 - Debt Service Fund							
REVE	NUE							
3001	General Property Tax		15,758,759.00	25,298.77	15,700,804.35	57,954.65	100	15,704,398.86
3010	State Replacement Tax		6,052.00	453.57	5,231.39	820.61	86	9,606.30
3020	Investment Income/(Loss)		165,000.00	31,039.37	532,738.44	(367,738.44)	323	354,629.71
		REVENUE TOTALS	\$15,929,811.00	\$56,791.71	\$16,238,774.18	(\$308,963.18)	102%	\$16,068,634.87
EXPEN	NSE							
8030	Miscellaneous Fees		7,000.00	.00	3,225.00	3,775.00	46	6,537.50
8040	Bond Expense		12,430,000.00	.00	12,430,000.00	.00	100	11,910,000.00
8050	Interest Expense	_	2,880,456.00	.00	1,586,365.63	1,294,090.37	55	3,431,338.76
		EXPENSE TOTALS	\$15,317,456.00	\$0.00	\$14,019,590.63	\$1,297,865.37	92%	\$15,347,876.26
		Fund <b>04 - Debt Service Fund</b> Totals						
		REVENUE TOTALS	15,929,811.00	56,791.71	16,238,774.18	(308,963.18)	102%	16,068,634.87
		EXPENSE TOTALS	15,317,456.00	.00	14,019,590.63	1,297,865.37	92%	15,347,876.26
		Fund <b>04 - Debt Service Fund</b> Net Gain (Loss)	\$612,355.00	\$56,791.71	\$2,219,183.55	\$1,606,828.55	362%	\$720,758.61
		Fund Type <b>Debt Service Funds</b> Totals						
		REVENUE TOTALS	15,929,811.00	56,791.71	16,238,774.18	(308,963.18)	102%	16,068,634.87
		EXPENSE TOTALS	15,317,456.00	.00	14,019,590.63	1,297,865.37	92%	15,347,876.26
		Fund Type <b>Debt Service Funds</b> Net Gain (Loss)	\$612,355.00	\$56,791.71	\$2,219,183.55	\$1,606,828.55	362%	\$720,758.61
		Fund Category Governmental Funds Totals						
		REVENUE TOTALS	35,493,584.00	893,784.37	31,655,120.14	3,838,463.86	89%	36,268,957.56
		EXPENSE TOTALS	59,569,944.80	917,870.71	29,719,152.11	29,850,792.69	50%	38,623,956.07
	Fund	Category Governmental Funds Net Gain (Loss)	(\$24,076,360.80)	(\$24,086.34)	\$1,935,968.03	\$26,012,328.83	(8%)	(\$2,354,998.51)

Run by Melissa Carrano on 05/24/2024 12:39:29 PM Page 10 of **89** 



Through 04/30/24 Detail Listing Include Rollup Account/Rollup to Account

		Annual	MTD	YTD	Budget Less	% of	Prior Year
Account	Account Description	Budget Amount	Actual Amount	Actual Amount	YTD Actual	Budget	Total Actua
Fund Catagon	Duanistan Funda						
Fund Category							
	Enterprise Funds						
	77 - Events & Cultural Fund						
REVEN 3020	Investment Income/(Loss)	39,900.00	5,835.01	60,861.50	(20,961.50)	153	49,886.44
3021	Adjustment to Accrued Income	.00	2,012.44	7,007.68	(7,007.68)	+++	1,395.12
3022	Schwab Gain/ (Loss) on Investment	.00	(4,732.42)	38,437.31	(38,437.31)	+++	(32,066.93)
3041	Miscellaneous Income	25,000.00	.00	25,000.00	.00	100	25,000.00
3054	Baseball Income	500,000.00	50,000.00	325,000.00	175,000.00	65	500,000.00
3300	Developer Contribution	.00	.00	.00	.00	+++	400,487.50
	REVENUE TOTALS	\$564,900.00	\$53,115.03	\$456,306.49	\$108,593.51	81%	\$944,702.13
EXPEN		, ,	, ,	,,	,,		, , , , ,
5181	Banking Services	3,500.00	835.50	3,281.50	218.50	94	3,183.00
7090	Depreciation	724,514.00	.00	.00	724,514.00	0	741,031.00
8030	Miscellaneous Fees	.00	.00	.00	.00	+++	179,000.00
8040	Bond Expense	530,000.00	.00	.00	530,000.00	0	.00
8050	Interest Expense	75,610.00	.00	41,117.50	34,492.50	54	87,663.50
8075	Amortization Expense	24,412.00	.00	.00	24,412.00	0	24,411.83
	EXPENSE TOTALS	\$1,358,036.00	\$835.50	\$44,399.00	\$1,313,637.00	3%	\$1,035,289.33
	Fund 07 - Events & Cultural Fund Totals						
	REVENUE TOTALS	564,900.00	53,115.03	456,306.49	108,593.51	81%	944,702.13
	EXPENSE TOTALS	1,358,036.00	835.50	44,399.00	1,313,637.00	3%	1,035,289.33
	Fund 07 - Events & Cultural Fund Net Gain (Loss)	(\$793,136.00)	\$52,279.53	\$411,907.49	\$1,205,043.49	(52%)	(\$90,587.20)
	Fund Type Enterprise Funds Totals						
	REVENUE TOTALS	564,900.00	53,115.03	456,306.49	108,593.51	81%	944,702.13
	EXPENSE TOTALS _	1,358,036.00	835.50	44,399.00	1,313,637.00	3%	1,035,289.33
	Fund Type Enterprise Funds Net Gain (Loss)	(\$793,136.00)	\$52,279.53	\$411,907.49	\$1,205,043.49	(52%)	(\$90,587.20)
	Fund Cotogony - Buenvioteny Funda Totolo						
	Fund Category Proprietary Funds Totals REVENUE TOTALS	564,900.00	53,115.03	456,306.49	108,593.51	81%	944,702.13
		1,358,036.00	835.50	44,399.00	1,313,637.00	3%	1,035,289.33
	EXPENSE TOTALS _ Fund Category Proprietary Funds Net Gain (Loss)	(\$793,136.00)	\$52,279.53	\$411,907.49	\$1,205,043.49	(52%)	(\$90,587.20)
	rand category Tropingually Faires Net Guill (2005)	(4, 33,130,00)	ψ <i>32,2,</i> 3.33	Ψ 111,557.15	¥1/205/0 151 15	(32,0)	(450,507.20)
	Grand Totals						
	REVENUE TOTALS	36,058,484.00	946,899.40	32,111,426.63	3,947,057.37	89%	37,213,659.69
	REVENUE TOTALS						
	EXPENSE TOTALS _	60,927,980.80	918,706.21	29,763,551.11	31,164,429.69	49%	39,659,245.40

Run by Melissa Carrano on 05/24/2024 12:39:29 PM